

Sustainability Plan



The Sustainability Office, Town of Markham 101 Town Centre Blvd. Markham, ON L3R 4J3 905-415-7516

E-mail: sustainability@markham.ca www.markham.ca/sustainability Follow us on Twitter at: SOmarkham

Join our Facebook group: Markham Greenprint



Markham Mayor and Council, 2010-2014



© 2011, The Corporation of the Town of Markham. All Rights Reserved.

The preparation of this sustainability plan was carried out with assistance from the Green Municipal Fund, a Fund financed by the Government of Canada and administered by the Federation of Canadian Municipalities and with assistance of Gas Tax Funding, a Fund financed by the Government of Canada and administered by Association of Municipalities of Ontario. Notwithstanding this support, the views expressed are the personal views of the authors, and the Federation of Canadian Municipalities, Association of Municipalities of Ontario, and the Government of Canada accept no responsibility for them.

A Message from Mayor Frank Scarpitti




During my inaugural speech when I was elected Mayor in 2006, I announced the creation of the Greenprint as part of Building Markham's Future Together. It is my pleasure to present the Greenprint, Markham's Sustainability Plan – our commitment to transforming Markham into one of the most sustainable cities in North America. The plan will support and guide the future decisions we make to ensure that Markham remains a great place for live, work and play for generations to come.

We enjoy a high quality of life and standard of living in Markham. Vibrant neighbourhoods and great community services offer our diverse residents many opportunities to be happy and successful. We must continue to support this success through our governance, investments, and partnerships. Together we are stronger. We must balance social, economic, and environmental considerations as Markham continues to grow and prosper. This plan gives us a framework to meet the opportunities and challenges that lay ahead.

Thank you to the many business leaders, government officials, non-profit organizations and, most importantly, residents of Markham who have generously contributed their time to help create this Greenprint. This is your plan. Together we can all move Markham toward becoming a more sustainable community.

Now that the plan is complete, the work begins. We need to implement the recommendations in a fair and equitable way. Your participation needs to continue to ensure the vision is realized. I encourage everyone to stay informed, to be involved and to help Markham evolve into a community where our children, and their children, can flourish in a caring, compassionate and sustainable Markham filled with opportunity and hope.





A Message from the Greenprint Steering Committee Chair

I am delighted to present the Greenprint, Markham's Sustainability Plan.

This plan provides a framework for the vision and priorities of Markham, and a way to deliver positive change and improve our quality of life over the next fifty to one hundred years. It covers a wide range of important aspects from education and skills, to innovative jobs and opportunities for a new economy, as well as food security, clean air and water for future generations, and a healthy environment for all living species.

To develop this vision and priorities, we've held public meetings across the community where hundreds of people attended to express their views. The Greenprint brought together key community stakeholders which included residents, health service providers, residents associations, other public services, voluntary and community groups, faith communities, businesses and Markham Council. The Greenprint reflects the aspirations and needs of our residents and of the people who work and invest in the community. The consultations re-enforced many of Markham's positive features – our great diversity, the wealth of opportunities and our strong communities.

Markham residents and businesses are proud of our community, and are ready to embrace the immense challenges facing us. Everyone should realize their full potential in Markham. Everyone has ambitions and we want to increase opportunities. The Greenprint gives us a plan for building resilience, strengthening cohesion and making sure the community continues to live together in harmony.

Most of all, the Greenprint is about recognizing that we all have a part to play in making this a reality. While the challenges ahead are significant, so are the opportunities.

The aims of this Sustainability Plan are very ambitious because the residents and businesses of Markham deserve the very best. We will continue to aim high and seize opportunities. Of course, a plan itself won't change Markham – only its delivery can.

I am looking forward to working with all of you to make the Greenprint work for Markham.



Table of Contents

A Message from the Mayor	
A Message from the Greenprint Steering Committee Chair	
Sustainability Vision	ix
Executive Summary	xi
Implementation	xiii
Governance Framework	xiv
Financial Framework	XV
Chapter 1: Introduction to the Greenprint	2
What is a Community Sustainability Plan?	2
What is the Purpose of the Greenprint?	2
How Do We Move the Greenprint Forward?	3
How to Use this Plan	4
Chapter 2: Background	6
Issues Facing Markham	6
A Need for Proactive Planning and Partnerships	7
Integrating the Greenprint Plan with Other Initiatives	8
Municipal Requirements	8
Process	10
Chapter 3: An Approach to Sustainability Planning	16
Thinking in Systems	16
Three Pillars of Sustainability	17

Chapter 4: Sustainability Priorities	20	
Social Equity	22	
Identity and Culture	33 40 47	
Individual Health		
Shelter		
Food Security	56	
Access and Mobility	67	
Education and Skills	75	
Economic Vibrancy	83	
Materials Management	91	
Water Efficiency	97	
Ecosystem Integrity	103	
Energy and Climate	113	
Chapter 5: Implementation	126	
Governance Framework	128	
Key Strategies for Successful Plan Implementation	130	
Financial Framework	134	
Implementation Matrix	136	
Conclusion	161	
Glossary	164 184	
Appendix A		
Appendix B	185	



Sustainability Vision

The Greenprint vision is:

Markham: leading the way together to liveable neighbourhoods, healthy people and continuing prosperity.

The vision is supported by the following commitment to The Natural Step principles.

In a sustainable Markham:

- We rely on materials, goods and services that are created, harvested and processed in keeping with natural cycles—we do not dig things up too fast
- We rely on materials, goods, and services that break down easily in nature, are used up by nature and are abundant in nature—we do not produce waste
- We value and restore the natural environment and protect biodiversity, natural capital and ecosystem services
- We meet people's needs



Executive Summary

The Greenprint, Markham's Sustainability Plan is a 50- to 100-year plan created by the Markham community. It is an overarching plan to achieve an environmentally, economically, socially and culturally vibrant community, containing a vision, priorities, a governance framework and a funding framework to create a healthy, vibrant and sustainable community. The plan includes dynamic strategies to involve community members and collaborate with partners, other levels of government and others.

The Greenprint serves as an umbrella document for integrating Markham municipal planning and decision making. Other municipal plans may be of a shorter duration and do not necessarily integrate decision making across all aspects of community planning. With a focus on the long term, the Greenprint aligns the other initiatives, plans, programs, policies and decision-making frameworks—such as the Official Plan, the Diversity Action Plan, the Integrated Leisure Master Plan, the Growth Management Strategy, the Transportation Master Plan and the Vision 2020 Economic Development Strategy—with the vision of a sustainable Markham. This integration reduces redundancy and makes use of efficiencies by identifying projects that yield value in multiple areas throughout the municipality.

The process for developing the Greenprint began with an examination of the global forces that are changing Markham and how our community is connected to the rest of the world. Residents and other stakeholders discussed how interrelated and complex problems like climate change, peak oil, decreased biodiversity and other issues will impact the well-being of our community for generations to come. It was noted that climate change alone would threaten the health and safety of hundreds of millions of people around the world. Access to clean water and sufficient food, habitat loss, flooding, and economic instability are all risks associated with an unsustainable society.

At the foundation of the Greenprint are the three pillars of sustainability: society, economy and environment. The Greenprint expands the idea of the three pillars to a system containing twelve integrated sustainability priorities that reflect Markham's unique context. Each of the twelve sustainability priorities is described by one or more objectives, resulting in a total of 23 objectives that the community will work towards to meet its vision of sustainability. The sustainability priorities and associated objectives are:

1 - Social Equity

Objective: Reduce the impact of household poverty

Objective: Greater resident involvement in community stewardship Objective: Promote greater youth involvement in decision making

and participation

2 - Identity and Culture

Objective: Promote and celebrate all that makes Markham great

3 - Individual Health

Objective: Promote and support the physical and mental health of Markham citizens

4 - Shelter

Objective: Develop an Affordable Housing Strategy

Objective: Regenerate existing neighbourhoods through sensitive

evolution

Objective: Plan, design, and construct high-performance new

neighbourhoods

5 - Food Security

Objective: Support education and engagement in the local food system

Objective: Significantly increase food production opportunities

Objective: Significantly increase the viability of local commercial food

growing and processing

6 - Access and Mobility

Objective: Create a culture of walking, cycling, and transit usage

Objective: Create roads for all users

Objective: Connect communities

7 - Education and Skills

Objective: Facilitate lifelong learning and skills development

8 - Economic Vibrancy

Objective: Facilitate and support Markham's existing businesses

Objective: Promote green business development and business greening

strategies for existing and new employers

9 - Materials Management

Objective: Achieve zero material waste

10 - Water Efficiency

Objective: Develop a water systems plan that integrates all water

functions

11 - Ecosystem Integrity

Objective: Increase biodiversity

Objective: Reach 30% tree canopy and vegetation coverage Town-wide

Objective: Develop and support wildlife habitat

12 - Energy and Climate

Objective: Net-zero energy, water, waste and emissions by 2050

Implementation

Each objective has been developed with initial recommendations to "kick start" actions. The full set of recommendations is listed in the Implementation Chapter of this document. The timeframe for achieving the recommendations is varied, creating three implementation categories:

Foundation for Success: Short-Term Focus (2010–2015)

This is a period for developing strong support within the community and with all levels of government for positive, sustainable change.

Traction and Innovation: Medium-Term Focus (2015–2025)

This is a period when many projects are actively underway or completed. Community members not only see what is meant by "sustainability" but they experience all the direct and indirect benefits.

Adaptive and Resilient: Long-Term Focus (2025+)

The community's sustained focus and hard work means that Markham is finally approaching its desired level of sustainability performance.

Governance Framework

To realize the Greenprint, ongoing community engagement is critical. This will ensure that the plan is not reduced to only an operational exercise performed by municipal staff but rather that it remains a meaningful, community effort. This requires a governance framework that clearly identifies roles and responsibilities over the duration of the plan and a cohesive community engagement strategy. Decisions will be made based on the work of input committees and working groups that include stakeholders and residents, ensuring that both the municipality and the Markham community:

- Have an in-depth understanding of community issues
- Can identify the most valuable actions to pursue as a community within our given resources and capacities
- Have the ability to effectively implement the chosen actions to achieve results

By working together, influence is optimized, better use is made of limited resources, trust is built among organizations and credibility grows within the community. The committees and working groups will share the responsibility of ensuring that the sustainability priorities and recommended actions are integrated into regular Town business. They will support and encourage a culture of innovation and leadership and will monitor the results of implementing the Greenprint.

Financial Framework

The Greenprint timeframe of 50- to 100- years is an opportunity to make strategic and integrated investments. The Greenprint will support Markham as it seeks Gas Tax funding from the federal government and additional funding sources from other levels of government. The Greenprint also identifies the importance of partnerships, cost sharing and the need for measuring the success of investment decisions.

Financial recommendations include:

- Establishing a revolving fund to be used to implement the Greenprint vision
- Developing a collaborative and integrated approach for pursuing grants from different levels of government and nongovernmental, business and philanthropic organizations
- Leveraging new financial tools and opportunities resulting from renewable energy production, energy and water conservation and carbon pricing
- Building collaborations and partnerships to create efficiencies around purchasing, financing and borrowing
- Effective use of limited financial resources is essential to the success of implementing the Greenprint Sustainability Plan.



Introduction to the Greenprint

What is a Community Sustainability Plan?

Community Sustainability Plans provide direction for the community to achieve environmental, cultural, social and economic sustainability objectives. The Greenprint, Markham's Sustainability Plan, is a comprehensive community-driven strategy to create one of the most liveable and sustainable places in North America. Set in a 50- to 100-year time frame, the Greenprint will require the full participation and commitment of the community over the long term to enhance cultural vibrancy and social well-being, environmental health and economic vitality in Markham.

The Greenprint is an overarching plan containing a vision, civic engagement, education and communication strategies, policies, strategies and actions and a governance and funding framework to create a healthy, vibrant and sustainable community. The Greenprint will help to ensure Markham has a long-term, coordinated approach to achieving community sustainability; it will link with other municipal plans and will identify planning and financial tools that contribute to sustainability objectives. In addition, the Greenprint includes dynamic strategies to actively involve community members and collaborate with partners, other municipalities and other levels of government.

What is the Purpose of the Greenprint?

The Greenprint is a plan for protecting and enhancing the natural environment, maintaining a high quality of life for Markham residents and providing fulfilling employment, life-long learning opportunities

and affordable access to basic needs. Working towards this future will strengthen the freedom and autonomy of all residents, and contribute to social inclusion, solidarity and democracy.

The Greenprint is a call to action for Markham residents to work together to create a community that will thrive. All members of the community will be called upon to help overcome the physical, social and institutional barriers that can limit people's choices and to make a commitment to a healthy, efficient and sustainable community. Barriers and challenges at both global and local levels can be seen as opportunities for positive change. This change will be stimulated by collaboration, partnerships and the innovation that results when individuals and organizations work together and learn from each other. As the Greenprint is implemented, it will be imperative that there be champions in the community—from all sectors—to take up the challenge and move the sustainability agenda forward. Hopefully other communities will be inspired to do the same.

How Do We Move the Greenprint Forward?

It is hoped that the Markham community—residents, stakeholders, and businesses—will use the Greenprint to learn about and contribute to a sustainable future. The Greenprint describes the vision and sustainability objectives that the community has itself identified as necessary for shaping a desired future, as well as the recommended actions for how to achieve it. The Greenprint also provides initial recommendations to help align actions, both personal and professional, with the community's vision of success and sustainability.

Implementing this vision is important for maintaining the current quality of life in Markham while ensuring that future generations can meet their needs. During the creation of the Greenprint, Markham community members contributed to the priorities, objectives and recommendations to move Markham towards a common vision of sustainability. Community members must now get involved with the implementation of the Greenprint to help shape policies, build and operate community infrastructure and make investments in the community's future.


The Greenprint is a flexible, living document composed of specific actions necessary for Markham to become a more sustainable community. As the social, economic and environmental context changes within and around Markham, recommended actions will be revisited and updated to meet the most current challenges and opportunities. A comprehensive public review of priorities and recommendations will occur every five years to ensure that Markham is moving toward its sustainability vision. Indicators will be reviewed every two to five years to determine if Markham is moving in a desirable direction or whether changes to the plan need to occur.

To learn more about Markham sustainability performance and opportunities for getting involved, please visit: www.markham.ca/sustainability.

How to Use this Plan

The chapters that follow will provide some background on how the Greenprint originated, the process used to generate the plan and the specific approach used to understand sustainability and address its issues. The Greenprint also describes frameworks for governance and finance that identify responsibility for the plan and guide decision making.

To assist community members in taking action for a sustainable future, the main body of the Greenprint describes the sustainability priorities and the recommended actions identified by the community to address these priorities. Individuals, community volunteer groups, organizations, businesses and Markham itself will discover actions each can take to build a desired, common future. The recommendations in the Implementation Chapter provide additional detail, listing all the actions, their timelines and who has responsibility for moving each action forward.



Background

Issues Facing Markham

There has never been a more critical time to work together for the common good of the community. Markham, like the rest of the world, is at a crossroad. A series of interrelated and complex problems—including climate change, peak oil and economic instability—are impacting countries around the world and will do so for generations to come. As Markham evolves within this global context, it must transform into a community based on a low-carbon economy. Such an economy is significantly less reliant on those energy sources that generate greenhouse gases. The low-carbon economy will be necessary as a result of increased competition for diminishing sources of fossil fuels and senior-level government strategies to reduce greenhouse gas emissions.

Early on, this transformation will cause increasing pressures on transportation, other municipal infrastructure, social equity, inclusiveness and land and food resources. The way we eat will be impacted by the higher cost of fossil-fuel-based fertilizer and the higher costs of processing and shipping food. The increasing cost of cleaning and conveying potable (drinking) water will increase the price of water for residences and businesses. As a result of these higher fuel, food and water costs, it will be necessary to pursue more local food production, water conservation, local energy generation and less consumption. There will be substantial changes in the built form of our community as the efficiencies of new and existing buildings are increased and travel distances reduced for meeting basic needs. The Greenprint provides guidance for ensuring Markham is successful in this new low-carbon economy.

The attractions that have historically drawn people to Markham—such as clean air, green spaces, safe neighbourhoods and good jobs—must remain desirable in the future. As it grows, Markham will continue to develop social, cultural, economic and environmental assets to support the evolving community. Markham residents will enjoy and benefit from cultural heritage, natural environment and its many high-quality employers. Markham must remain flexible, resilient and adaptable to ensure that community assets are sustained and enhanced over time to maintain a high quality of life for residents.

A Need for Proactive Planning and Partnerships

Now is the time to shape the future of Markham. It is time to make a commitment to balancing social, economic and environmental priorities when making decisions. This must be done to ensure that Markham remains competitive in a global economy by attracting and supporting creative and innovative people while benefiting the environment and maintaining the wealth and prosperity of all residents.

Markham can leverage the knowledge and experiences of residents and other stakeholder groups to meet the challenges ahead and benefit from the local opportunities that arise. As part of Canada's most diverse community, some residents have come from places and cultures where they are familiar with some of the actions described in the Greenprint. They have the knowledge to grow food in small urban lots. They already know the value of conserving water and energy and using transit, walking or cycling to get to destinations. These residents can become entrepreneurs to offer the goods and services necessary in a low-carbon economy.

The Greenprint also builds on current partnerships and suggests creating new ones. Many aspects of the sustainability priorities in this plan are the shared responsibility of other levels of government or other service providers. In financially constrained circumstances that may result from increasing energy and operating costs, it will be important to use limited resources more efficiently. By partnering with others to reduce duplication and align objectives, organizations facing financial challenges may continue to be viable.

Integrating the Greenprint Plan with Other Initiatives

The Greenprint serves as an umbrella document for integrating Markham municipal planning and decision making. The time frame for realizing the community vision is from 50 to 100 years. Other municipal plans are of a shorter duration and do not necessarily integrate decision making across all aspects of community planning. As such, the Greenprint aligns the other initiatives, plans, programs, policies and decision-making frameworks—such as the Official Plan, the Diversity Action Plan, the Integrated Leisure Master Plan, the Growth Management Strategy, the Transportation Master Plan, the Vision 2020 Economic Development Strategy—with the vision of a sustainable Markham. This integration reduces redundancy and makes use of efficiencies by identifying projects that yield value in multiple areas throughout the municipality.

Municipal Requirements

In the 2005 federal budget, the Government of Canada created the New Deal for Cities and Communities to assist progress toward sustainability. The New Deal uses revenue from the Gas Tax Fund to fund community sustainability and infrastructure projects. In order to access these funds, municipalities are required to have a Community Sustainability Plan as indicated in Schedule G of the Gas Tax funding agreement.

The creation of the Greenprint has been funded in large part by Gas Tax revenue. In addition, Markham's share of the Gas Tax has contributed significantly to Markham District Energy Inc's growth, pedestrian pathways and trails implementation and other infrastructure projects. Gas Tax funds will continue to help the community realize its sustainable future.

Climate Action Plan

The Greenprint is a Climate Action Plan—a local action plan for climate change—and meets the criteria for Milestones 2 and 3 of the Partners for Climate Protection program. The Partners for Climate Protection program

is a network of municipal governments that have committed to reducing greenhouse gases and acting on climate change. The five milestones of the Partners for Climate Protection program are:

- 1. Creating a greenhouse gas emissions inventory and forecast
- 2. Setting an emissions reductions target
- 3. Developing a local action plan
- 4. Implementing the local action plan or a set of activities
- 5. Monitoring progress and reporting results

Partners for Climate Protection defines a local action plan as one covering both municipal operations and the larger community and requires:

- Input from the public
- Results of an emissions baseline inventory, forecast and reduction targets
- Current, new, or proposed actions
- Implementation strategies

These requirements are embedded within the Greenprint. The Greenprint underwent extensive public consultation. The reduction target to achieve net zero energy, water, waste and emissions by 2050 is one of the Greenprint's Objectives and meets Milestone 2. Located within each of the Greenprint's twelve sustainability priorities are recommendations that include actions to mitigate and adapt to climate change.

Recommendations also suggest that the community continue with work currently underway and that proposed new actions be undertaken in the short, medium or long term as is most effective. The implementation strategies, included in the Governance Framework, Financial Framework and the Implementation Matrix (Implementation Chapter), provide details on costs, responsibilities, schedules and funding sources. The indicators embedded within each sustainability priority will provide methods to

monitor progress towards emission reduction targets. The integrative approach taken by the Greenprint will ensure that actions to mitigate and adapt to climate change will relate to every aspect of the community and will be the shared responsibility of the municipality, residents and others.

Process

The process for developing the Greenprint began with an examination of the global forces that are changing Markham and how our community is connected to the rest of the world. Residents and other stakeholders discussed how interrelated, complex problems like climate change, peak oil, decreased biodiversity and other issues will impact the well-being of the community for generations to come. It was noted that climate change alone will threaten the health and safety of hundreds of millions of people around the world. Access to clean water and sufficient food will be at risk and a many will suffer from habitat loss, flooding and economic deprivation.



It was mentioned that the United Kingdom's Stern Review estimates that without action the overall costs and risks of climate change will be equivalent to losing at least 5% of global gross domestic product (GDP) each year, now and forever. If a wider range of risks and impacts is taken into account, the estimates of damage could rise to 20% or more of global GDP.¹ As a result of these changes, Markham will experience increasing pressures related to transportation, infrastructure, social equity, inclusiveness and land and food resources.

As a result of this conversation, a vision for a more sustainable Markham was created by the community. The vision is supported by twelve sustainability priorities that will support the health and prosperity of all community members.

¹ Nicholas Stern, "Stern Review: The Economics of Climate Change, Summary of Conclusions," http://webarchive.nationalarchives.gov.uk/+/http://www.hm-treasury.gov.uk/d/CLOSED_SHORT_executive_summary.pdf.

The Greenprint and Markham's Sustainability Office

The creation of the Greenprint has been coordinated by Markham's Sustainability Office, established in 2008, under the Chief Administrative Office. The Sustainability Office supports the Greenprint by bringing together resources, overseeing initiatives and building collaborative partnerships. The recommendations and indicators in the plan will be monitored and updated by the Sustainability Office throughout the implementation process.

Data Collection

To begin developing the Greenprint, the Sustainability Office collected information on best practices in sustainability planning from around the world. This research process included engagement activities such as the Social Sustainability Workshop, conducted in partnership with York University in June 2008. This workshop had professors from York University describe different aspects of the sustainability journey to Markham Council and senior staff and highlight the importance of integrating social and cultural considerations in the Greenprint. Funding for the planning process was secured from the federal Gas Tax and the Federation of Canadian Municipalities.

Youth Engagement

The first major public engagement related to the Greenprint was held in the fall of 2008, focused on hearing from Markham's youth. The "Quest for the Best Markham" website and contest challenged Markham youth to share their ideas on how to make Markham a great community. Over 2,000 ideas were shared by Markham youth on what they would like to see in their neighbourhood. Ideas included: more tree plantings; better public transit; more public recycling bins; community-based energy conservation and generation; more bike lanes, trails and sidewalks, and; a local music venue.

World Café

In February 2008, a world café event was held to generate ideas on what the wider community and stakeholders would like to see in Markham's future. The world café provided small tables to allow collaborative dialogue, sharing knowledge and discovering new opportunities for action through conversations.² The outcome of the world café session was a vision for Markham based on the ideas of complete communities, celebrating diversity, a healthy environment, a greater spectrum of transportation options and seeing Markham as a destination of choice.

Sustainability Fair

In 2009, the sustainability fair provided an opportunity for residents and stakeholders to discuss in greater detail and provide feedback on the twelve sustainability priorities that had been distilled from the public engagement process up until this point. Participants were asked to provide insight and ideas and to answer three questions: "How do you think Markham is performing?" "What should Markham be aiming for over the long term?" and "What changes should Markham implement to get there?"

Stakeholder Workshops

A series of resident and stakeholder workshops were held from late in 2009 to early 2010. On December 3, 2009, more than 100 local and regional stakeholders participated in a workshop to review Markham's twelve sustainability priorities and to develop strategies for how each priority could be achieved. The draft strategies were then reviewed in more detail during workshops in April 2010 by five separate stakeholder groups: Developers, Businesses, Non-Governmental Organizations, Other Government Jurisdictions and Committees and Ratepayers' Associations.

² Juanita Brown et. al., "The World Café: Shaping Our Futures Through Conversations that Matter," (San Francisco: Berrett-Koehler, 2005).

Draft for Consultation

A draft of the Greenprint was prepared and launched for extensive community consultation in June 2010 at the Unionville Festival. A rigorous consultation process followed that included 27 community meetings and events in addition to consulting all commissions and departments at Markham via 32 staff meetings. This process was complemented with an online presence that included the Markham Sustainability Blog, Facebook and Twitter. A second sustainability fair called "Sustain-a-licious!" was held in November 2010. Sustain-a-licious! was based on the theme of food security and had over 200 attendees. This event closed the period of public consultation on the draft document.



An Approach to Sustainability Planning

Thinking in Systems

The Greenprint seeks to be among the best of sustainability plans in North America. The plan goes far beyond any single issue to instead consider how all aspects of the community work together as a system. The three pillars of environmental health, economic vitality and social and cultural well-being are tied closely together and must be understood as components of this larger system. This means that in order to effectively address any of the priorities identified in the Greenprint, recommendations for action must be integrated across all three pillars of sustainability and across all priorities.

The benefits of this systems approach are many. If the interrelationships between parts of the community system are well understood, actions can be chosen that will have the most benefit across many issues. When a positive action is taken in one area of the system, such as protecting biodiversity through habitat conservation, the action ripples through the rest of the system to help conserve cultural landscapes, protect water resources, sequester carbon, clean the air and provide recreational amenities. Additionally, actions that affect many parts of a system gain broad support from the many diverse individuals and groups that care about different issues. This leads to new partnerships across sectors, often between groups that may not have thought they share common goals. This holistic approach to addressing community priorities strengthens relationships between people, places and positive change.

Three Pillars of Sustainability

The Greenprint is founded on the three pillars of sustainability; society, economy and environment. The Greenprint defines these three pillars in a Markham-specific context and builds upon them with twelve integrated sustainability priorities.

Pillar 1: Social and Cultural Well-being

This is a focus on developing healthy social relationships and partnerships to achieve common goals and meet individual and community needs like health and well-being, nutrition, shelter, education and cultural expression.

Pillar 2: Economic Vitality

This is a focus on promoting opportunities in Markham that will provide good quality jobs now and in the future, opportunities for learning and skills development, re-skilling and community development to meet the demands of a low-carbon economy.

Pillar 3: Environmental Health

This is a focus on protecting, enhancing or creating the conditions that provide ecosystem services that maintain biodiversity, provide water, sequester carbon, provide oxygen and contribute to the wellbeing of humans, flora and fauna.

From the three pillars flow a series of sustainability priorities. Each priority has a "home base" in one of the pillars, but is strongly connected to the other priorities across all pillars. The sustainability priorities are:

FOOD SECURITY	ACCESS AND MOBILITY	MATERIALS MANAGEMENT	WATER EFFICIENCY
SHELTER			ECOSYSTEM INTEGRITY
INDIVIDUAL HEALTH	Environmental Health Social & Cultural Well-Being Economic Vitality		ENERGY AND CLIMATE
IDENTITY AND CULTURE	SOCIAL EQUITY	ECONOMIC VIBRANCY	EDUCATION AND SKILLS



Sustainability Priorities

The following twelve sections discuss each of Markham's sustainability priorities in detail. Each is described using the following format:

Definition — offers an introduction to each of the priority areas, describing what it is about and the importance of including it as part of the Greenprint Sustainability Plan.

Global Context — provides an overview of what is happening on a global and national scale, including examples of specific issues that have emerged in recent years. This section is designed to help readers think about the global issues and how they relate to what is happening in Markham neighbourhoods, and, in turn, how Markham may be contributing to such global issues.

Local Context — brings the discussion of each priority closer to home, covering the specific trends that have been observed at the provincial, regional and municipal levels. This section complements the following section by offering a descriptive exploration to contrast the more quantitative sustainability indicators.

How Do We Measure Up? — includes the baseline sustainability indicators for the plan. Indicators are a measure of where we are now, which are useful for measuring how things change over time. These indicators are a baseline or starting point since this is the first time that such information has been collected. The Sustainability Office will monitor these indicators over time to track progress toward community sustainability goals and will report the results. The measurements that make up the baseline are limited to the most recent information available and unless otherwise specified the indicators measure the baseline for the geographic boundary of Markham.

Taking Action — describes the recommended actions and is organized by audience. Each sustainability priority will discuss specific roles and actions for Markham in addition to contributions that other stakeholders can make to implement the Greenprint. These stakeholder audiences include other levels of government, businesses, organizations, community volunteer groups and individuals. There is a focus on the role of partnerships as essential to the successful implementation of the plan.

Systems Thinking — illustrates an integrated approach to the many recommended actions. This section shows the relationships between the sustainability priority being discussed and the 11 other sustainability priorities. The intent is to demonstrate that for Markham to achieve the Greenprint vision all twelve priorities must be strongly supported since they are closely interrelated with each other.



Social Equity

A Community Where All People Can Thrive

Definition

Social equity ensures that residents have equal opportunities and rights regardless of age, gender, sexual orientation, religion, ethnicity, income level, health and physical or mental ability. In a socially equitable society, individuals or groups that require more support to realize their potential are able to do so. As the community continues to grow and change it is important to promote opportunities for residents to lead fulfilling lives and experience a strong sense of belonging.

Global Context

Numerous inequities exist within populations, stemming from cultural, historical, and economic origins. These inequalities can be expressed in a number of ways: economic exclusion, violence, discrimination, imprisonment and war. Canadians have experienced ongoing improvements to the opportunities available for all residents, particularly with social welfare programs initiated after World War II and the Canadian Charter of Rights and Freedoms adopted in the early 1980s.

Social equity issues continue to require attention as demographics continue to change. For example, globally there is an increasing gap between the rich and poor and Canada is not exempt from this trend of growing

disparity.³ Between 2000 and 2005, median earnings for the one-fifth of Canadian families at the bottom of the earnings distribution declined by 9.1% to \$14,176 while the median earnings for the one-fifth of families at the top of the distribution increased by 5.1% to \$140,905.⁴ As well, the population in developed countries is aging due to the large number of baby boomers born after World War II, longer life expectancies and recent declines in birthrates. In Canada, the number of seniors is expected to more than double by 2036.⁵

Canada is a net recipient of global migrants, for reasons that include economic, family and refugee status. Current federal immigration policy and Ontario's growth policy suggest that Markham will continue to accommodate new residents from around the world who face a variety of social and economic circumstances.

Demographic changes, like the examples of income, aging and immigration, have an impact on the opportunities and rights available to residents. These global and national changes will require all levels of government, businesses, and organizations to continue to adjust their services, products and practices to ensure that all residents can reach their full potential.

Local Context

Incomes for the top 10% of Ontario families rose by 40% between 1976

³ United Nations Development Program, Human Development Report 2010, "The Real Wealth of Nations: Pathways to Human Development," http://hdr.undp.org/en/media/HDR_2010_EN_Complete_reprint.pdf, 72-3.

⁴ Statistics Canada, "Earnings and Incomes of Canadians Over the Past Quarter Century, 2006 Census: Family Earnings," http://www12.statcan.ca/census-recensement/2006/as-sa/97-563/p19-eng.cfm.

⁵ Statistics Canada, "A Portrait of Seniors in Canada," http://www.statcan.gc.ca/pub/89-519-x/2006001/4122092-eng.htm.

and 2004, while incomes fell by 60% for the bottom 10% of families.⁶ In Markham, the median income for households in 2005 was \$79,924 while the provincial median was \$60,455.⁷ The population in Ontario is aging; the number of seniors aged 65 and over is projected to more than double from 1.8 million residents (13.7% of the population in 2009) to 4.2 million residents (23.4% in 2036).⁸

Markham is a community that prides itself on its cultural diversity. There are opportunities in Markham to support new immigrants and enable the wealth of skills, knowledge and cultural richness that new residents offer to the community. Markham can promote social equity by creating and maintaining opportunities for all residents to enjoy all that Markham has to offer. Some individuals and groups will require increased levels of support and Markham can work to improve affordability for lower income residents and to eliminate barriers to participation and civic engagement.

How do we measure up?

Low-Income Households and Persons

Indicator

Low income is measured using the after-tax Low Income Cut-Off (LICO), an income threshold below which a family will likely devote a larger share of its income to food, shelter and clothing than the average family. Statistics Canada conducts the calculation for the LICO.

⁶ Armine Yalnizyan, "Ontario's Growing Gap: Time for Leadership," http://www.policyalternatives.ca/sites/default/files/uploads/publications/Ontario_Office_Pubs/2007/ontariogrowinggap.pdf.

⁷ Statistics Canada, "Community Profile, Markham 2006," http://www12.statcan.ca/census-recensement/2006/dp-pd/prof/92-591/details/Page.cfm?Lang=E&Geo1=CSD &Code1=3519036&Geo2=PR&Code2=35&Data=Count&SearchText=markham&SearchType=Begins&SearchPR=01&B1=All&Custom=.

⁸ Government of Ontario, "Ontario Population Projections Update," http://www.fin.gov.on.ca/en/economy/demographics/projections/.

Performance

In 2005, of the 68,525 households in Markham, 11.4% were low-income households. This compares to 9.8% for York Region, 15.6% in the Toronto CMA (census metropolitan area) and 8.6% in Ontario as a whole. Of Markham's 260,420 residents, 12.6% were low-income individuals.

Source: Statistics Canada, 2006 Census, Prevalence of low income after tax.

Child Poverty

Indicator

Child poverty is a function of household income and spending. Poverty has an effect on child well-being and affects the ability to be healthy, participate in sports and even perform well in school. Child poverty is a calculation prepared by the Children's Aid Society.

Performance

20% of Markham's residents 18 years of age and under are living in poverty. In 1995 this figure was 8%. Only Toronto (32%), Hamilton (24%) and Mississauga (21%) had higher rates of child poverty.

Source: Children's Aid Society, Greater Trouble in Greater Toronto: Child Poverty in the GTA, December 2008.

Child Poverty Rates 1990 & 2005 - Selected GTA Communities

(Reproduced from Children Aid Society's Report Greater Trouble in Greater Toronto: Child Poverty in the GTA, Dec 2008.)

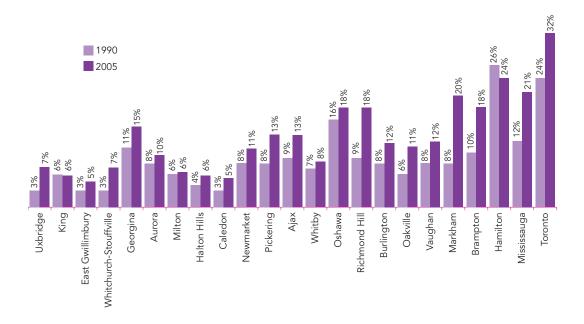


Figure 4.1

Low-Income Seniors

Indicator

Poverty among seniors is a challenge, especially in urban areas where most live. Generally, poverty in this group is most common among seniors living alone, women over the age of 80, visible minorities and immigrants. Low income is measured using the after-tax Low Income Cut-Off (LICO) for persons over 65.

Performance

In 2006, there were 26,950 people over the age of 65 in Markham. Of these, 6.9% or 1,860 people over the age of 65 were under the Low Income Cut-Off.

Source: Statistics Canada, 2006 Census, Prevalence of low income after tax.

Youth Participation in Programs

Indicator

Participation in extracurricular activity can be an important source of positive influence in the lives of youth, inspiring ambition and self-confidence. Positive settings also offer opportunities to resist the lure of problematic behaviours like truancy, violence, substance abuse and other forms of crime.

Performance

While there are broad opportunities for youth to participate in meaningful activities in the community, only Town programs and services have been measured. In organized and drop-in youth programs, 20,242 youth participants were registered or counted in 2008. This represents 0.3 trips per youth (for 0–19 years old) or 0.23 trips per youth (for 0–24 years old).

Source: Town of Markham. This figure includes total Registered General Programs / Direct Services (2,821), Registered Camp Programs (577) and drop-in youth programs (16,844).

People with Disabilities

Indicator

Knowing the size of this resident group and their specific needs will ensure that their needs are met.

Performance

This indicator has not been measured for this reporting period. There are no known databases recording this information in Markham or York Region.

Sense of Community Index

Indicator

Sense of community is defined as a feeling members have of belonging, a feeling that members matter to one another and to the group and a shared sense that peoples' needs will be met through their commitment to be together. It is measured using a survey in which a series of questions are asked, such as "When I travel, am I proud to tell others where I live?" and "Do I like living in this city?"

Performance

This indicator has not been measured for this reporting period but can be measured through upcoming Town surveys.

Taking Action

(For the full list of Social Equity recommendations, please see the Implementation Matrix in the Implementation Chapter.)

Objective: Reduce the impact of household poverty

Initial Recommendations:

Municipality

Markham can continue to improve support to lower-income residents in a number of ways. It can work with regional and senior governments to facilitate an affordable housing and transportation strategy and can proactively design a range of housing and transportation options that can be accessed by all. Markham can offer geared-to-income options for its full range of programs and services and promote a welcoming, accessible and inclusive environment in all municipal facilities, parks and public spaces. Compact, complete neighbourhood development will enhance opportunities to live, work and play in every neighbourhood. Markham can also enhance its social planning capacity by integrating social activities and services not currently being delivered.

Organizations and Businesses

Organizations and businesses can work in partnership with Markham to help create 10,000 new jobs, focusing on local economic development activities specifically aimed at reducing poverty. Working with local and higher levels of government, organizations can consider creating microfinance options, business incubators and other supportive opportunities to establish and promote new jobs and businesses (Markham Small Business Centre, Markham Convergence Centre, ventureLAB (formerly Innovation Synergy Centre in Markham), etc.). Alliances and coalitions with other social movements can promote additional non-work opportunities for all to be engaged, empowered and successful.

Individuals and Community Volunteer Groups

Individuals and community groups can help to create resource centres in schools, libraries, and community centres where goods and services can be exchanged, reclaimed or recycled by residents. Groups can also help to establish needed programs, committees, and organizations for seniors, women, and minorities, providing welcoming space for such individuals to find support, formulate ideas and build social networks. Individuals who have land to share can offer space for growing food, or can work with neighbourhood associations and other groups to assist with do-it-yourself projects.

Objective: Greater resident involvement in community stewardship

Initial Recommendations:

Municipality

Markham can develop a community engagement policy that encourages the participation of all demographic groups in decision making and can provide classes to residents about how a municipal government functions and how to get involved in the decision-making process. Staff can continue to be provided with training to help them successfully engage diverse audiences. Overall, Markham can enhance its social planning capacity to coordinate and integrate service delivery within neighbourhoods.

Organizations and Businesses

Organizations can review and redefine their mandates to ensure that issues of concern for women, seniors, and minorities are addressed and businesses can get involved with community events and programs that support these groups. Organizations and businesses can also offer volunteer opportunities and provide volunteer assistance to encourage greater community involvement and assist others.

Individuals and Community Volunteer Groups

Community groups can help recruit and support individuals to participate in Town committees of high demographic diversity. Neighbourhood associations enable local decision making for program and service delivery.

Objective: Promote greater youth involvement in decision making and participation

Initial Recommendations:

Municipality

Markham can enhance spaces and programs for youth at community centres and the Civic Centre and engage Markham's youth in planning and other decisions that shape the community. Developing a social media strategy will assist communication with youth. Markham can also build upon the Mayor's Youth Task Force, such as by coordinating a shadow youth council where members of council and staff serve as mentors to engage interested youth in the political process. Markham can explore funding sources and compensation mechanisms to assist those youth who want to pursue service in elected government.

Organizations and Businesses

Organizations and businesses can mentor Markham youth with peer-topeer and adult-to-youth programs. Organizations can also offer targeted services and opportunities to engage at-risk youth.

Individuals and Community Volunteer Groups

Individuals and groups can help to set up youth-driven committees, programs and initiatives that encourage youth to celebrate the community and their neighbourhoods with festivals and events.

Partnerships

Partnerships are essential to the promotion of social equity. Potential partners include:

- York Region, to ensure their programs and services meet the needs of all residents
- Social agencies (United Way, York Community Foundation, new immigrant services), to promote social equity with their programs

- Province of Ontario, to improve the social safety net to ensure that program participants do not need to rely on emergency services (shelters, food banks)
- Developers, to offer a range of housing options that meet the needs of all members of the community, and to design communities with welcoming and inclusive public spaces and facilities
- Businesses and employers, to harness the skills of new immigrants, youth and low-income residents through progressive hiring practices, mentoring and apprenticeship programs and a commitment to corporate social responsibility

System Thinking

Priorities	Connections
Social Equity:	N/A
Identity and Culture:	Equal access and opportunities to cultural facilities allows for cultural heritage, religious practice and Markham's diversity in all its forms to be celebrated.
Individual Health:	New and existing programs, along with access to Town facilities and services, support the needs of residents.
Shelter:	A range of housing types is needed for residents of all income levels, ages and lifestyles.
Food Security:	Continuing access is needed to food that is healthy, affordable, locally grown and processed and culturally appropriate.
Access and Mobility:	Fast, efficient, safe, and affordable alternatives to the private vehicle are needed to reduce the costs of living and serve all residents.
Education and Skills:	All residents need access to education and foreign-trained workers need transitional assistance programs.
Economic Vibrancy:	A diverse range of businesses and employment opportunities allows all residents to contribute to the community and generate an income.
Materials Management:	Zero waste programs and community sharing or swapping of goods involves all residents in managing materials and waste.
Water Efficiency:	Water rates and educational programs help to reduce consumption, and support is provided to low-income households.
Ecosystem Integrity:	Opportunities in every neighbourhood allow all residents to visit parks and natural areas and to participate in ecosystem restoration.
Energy and Climate:	Energy rates help to reduce power consumption and support is provided to help low-income households with rising energy costs.



Identity and Culture

Unique Sense of Place, Culturally Vibrant and Inclusive

Definition

In addition to the attitudes, values, goals and practices that residents share, a community's identity and culture are the aspects that make it a unique and desirable place to live. Community identity includes the physical features of the community, from natural and built heritage (old buildings, main streets, cultural landscapes) to the designs of new public realm developments (parks, streets, bridges, public buildings). Identity also includes less tangible aspects of a community like reputation (accomplishments, track record) and sense of community (connections, neighbourliness, sense of belonging). Culture includes the artistic, musical, literary, culinary, political and social elements that are representative of a community.

Global Context

Identity and culture have been the source of many great accomplishments and achievements as well as many global conflicts. Non-standard forms of communication, such as visual art, poetry, music, theatre and dance can

⁹ Wikipedia, "Culture," http://en.wikipedia.org/wiki/Culture.

¹⁰ United Nations Educations, Scientific and Cultural Organization, "Cultural Diversity," http://portal.unesco.org/culture/en/ev.php-URL_ID=34321&URL_DO=DO_ TOPIC&URL_SECTION=201.html.

help initiate fluency in cross-cultural or intracultural experiences. This can be conducive to a wider dialogue and interaction.¹¹

Canada is a nation built on immigration and as a result has diverse cultures representing all parts of the world. It has embraced a policy of multiculturalism, which means that immigrants and others are encouraged to preserve their cultures and interact peacefully within one nation. As globalization and media technology have advanced, concerns about maintaining cultural identity have been raised. In Canada, a number of federal regulations on Canadian content (such as the Canadian Radiotelevision and Telecommunications Commission's (CRTC) requirements) and investments by all levels of government (including the Canadian Heritage Department and Ontario's Ministry of Tourism and Culture) have ensured that the cultural communities of Canada can continue to express themselves, that this expression be shared between cultural communities and it can find international audiences.¹²

A thriving community with a unique and attractive identity and vibrant cultural attractions will help cities in North America compete for residents. The social character of city-regions has been found to be directly related to their economic success and competitiveness. In particular, places that offer a high quality of life and best accommodate diversity enjoy the greatest success in attracting and retaining talent.¹³

¹¹ Amanda Fortier, "Culture and Conflict: Introduction," http://www.powerofculture.nl/en/specials/culture-and-conflict/Introduction.

¹² Canadian Radio-television and Telecommunications Commission, "Statutes and regulations," http://www.crtc.gc.ca/eng/statutes-lois.htm; Canadian Heritage, "The Department," http://www.pch.gc.ca/eng/1266237377392/1266193946168; Ontario Ministry of Tourism and Culture, "Funding and Awards," http://www.mtc.gov.on.ca/en/awards_funding/awards_funding.shtml.

¹³ Richard Florida, "Who's Your City: How the Creative Economy is Making Where to Live the Most Important Decision of Your Life," (New York: Basic Books, 2008); Richard Florida et. al., "Competing on Creativity: Placing Ontario's Cities in North American Context," http://www.investinginchildren.on.ca/Communications/articles/Competing%20on%20Creativity.pdf.

Local Context

In Markham, the community with the most visible minorities in Canada,¹⁴ multiculturalism is essential to the well-being of the entire community. One of Markham's great strengths is that it is "a community of communities" where both diversity and cultural interaction are celebrated. Markham can continue to support identity and culture by creating opportunities for the community to celebrate heritage, creativity and diversity.

While acknowledging our diversity, Markham can also celebrate what is shared by the whole community to enhance the Markham identity. Community achievements in the areas of climate change, environment, social equity and economic vitality will serve to create community pride and a common understanding of what it means to be a resident of Markham.

How do we measure up?

Mosaic Index

Indicator

The Mosaic Index, which measures the number of foreign-born citizens in a community, is recognized as an indicator of openness and diversity.

Performance

In 2005, 57% of residents in Markham were foreign-born. Markham's Mosaic Index compares to York Region at 43% and Ontario at 35%.

Source: Statistics Canada, 2006 Census, Total population by immigrant status and place of birth, immigrants.

Representation of Diversity on Council, Committees, and Boards

Indicator

Visible minority representation at the political and leadership level "sends

¹⁴ Statistics Canada, "Community Profile, Markham 2006."

a message about the accessibility of power in the political system and has significant implications for social inclusion as well as the development of policies that meet the needs of diverse citizens."¹⁵ Given Markham's demographic makeup, representation at the political and committee level is critical for ensuring an inclusive community.

Performance

Among the five most diverse communities in the Greater Toronto Area (GTA), Markham scored the highest for visible minorities represented on Council (in the 2007 election) with 25% of councillors. In 2009, this changed after a by-election result to 17%.

Source: DiverseCity Counts: A Snapshot of Diversity in the Greater Toronto Area, The Diversity Institute in Management and Technology, Ted Rogers School of Management, Ryerson University, 2009.

Major Cultural Establishments

Indicator

Cultural facilities in any community are valued for offering opportunities for residents to engage in learning and creative pursuits. Cultural facilities also play a role in attracting tourists and contribute to the local economy in many ways.

Performance

Markham has four formal cultural facilities for programming and services: Markham Museum, Markham Theatre, Varley Art Gallery and the Markham District Historical Museum. There are 1.5 formal facilities available per 100,000 residents (2009). When factoring in community centres and libraries (18 in total) offering cultural programming, this ratio changes considerably to 8.5 facilities per 100,000 residents.

Source: Town of Markham.

¹⁵ The Diversity Institute, "DiverseCity Counts: A Snapshot of Diversity in the Greater Toronto Area," http://maytree.com/PDF_Files/DiverseCityCounts/DiverseCityCountsReportFinal.pdf, 9.

Taking Action

(For the full list of Identity and Culture recommendations, please see the Implementation Matrix in the Implementation Chapter.)

Objective: Promote and celebrate all that makes Markham great

Initial Recommendations:

Municipality

Markham can support and enhance the community's heritage, natural setting and cultural diversity by building on and promoting urban design and place-making guidelines for all new Markham development. It can build on and implement a public art policy that encourages public art in commercial and large residential projects and requires it in all new construction and retrofit projects. Markham can support festivals, community events and engagement exercises that aim to foster cross-cultural understanding and experiences. Markham can double the floor area of cultural venues by the year 2030, implement Markham's Integrated Leisure Master Plan and create a sustainable tourism strategy in partnership with York Region and others.

Organizations and Businesses

Organizations and businesses can capitalize on Markham's history, natural heritage and diversity for marketing and branding purposes. They can contribute to the local economy and community spirit by providing a range of authentic cultural, heritage and arts opportunities that are meaningful, accessible and financially affordable to residents and visitors.

Individuals and Community Volunteer Groups

New residents can be encouraged to retain traditional arts and cultural practices, and community groups can help develop a broad range of programs and community events that celebrate and explore those aspects of Markham that all cultures share (food celebration, stories of settlement, music, etc.).

Partnerships

Partnerships are essential to the promotion of identity and culture. Potential partners include:

- Arts communities, to create, practice, teach and share a range of art forms that enhance and reflect the identity of Markham
- Ethnic organizations (representing Chinese, South Asian, Tamil and other ethnicities of residents), to promote cultural heritage throughout the community in a manner that fosters multiculturalism and co-operation
- Heritage and environmental groups, to protect and advocate for the physical identity of Markham
- School boards, to ensure that cultural and artistic education is rich and linked to the community

System Thinking

Priorities	Connections
Social Equity:	Community diversity provides opportunity for personal growth and belonging.
Identity and Culture:	N/A
Individual Health:	Arts and cultural activities can help reduce isolation.
Shelter:	Unique living spaces and facilities reflect the Markham identity.
Food Security:	Preservation of agricultural heritage land enhances and allows for local food growing.
Access and Mobility:	Access to all cultural facilities is available to all residents, in all neighbourhoods.
Education and Skills:	Languages and customs are retained and shared.
Economic Vibrancy:	The development of cultural tourism attracts visitors to Markham.
Materials Management:	A "zero waste" culture promotes the use of local and reused materials in the production of buildings, roads and other improvements.
Water Efficiency:	Local watercourses are celebrated with the creation of attractive bridges and conveyance systems.
Ecosystem Integrity:	Heritage landscapes are conserved and celebrated.
Energy and Climate:	A culture of energy conservation is actively promoted and supported.



Individual Health

A Community That Facilitates Wellness

Definition

Good health is essential to human welfare and to the social, cultural, environmental and economic functioning of the community. Individual health includes physical, mental, social and spiritual well-being. The World Health Organization (WHO) identifies the fundamental conditions and resources for health as: peace, shelter, education, food, income, a stable ecosystem, sustainable resources, social equity and justice.¹⁶

Communities play a significant role in health promotion. Health promotion is the process of enabling people to increase their control over and improve their health. It moves beyond a focus on individual behaviour towards a wide range of social, economic and environmental interventions.¹⁷ The broad scope of health promotion requires partnerships between the health sector (public health, doctors, hospitals, etc.), all levels of government, businesses, developers and community groups.

Global Context

The health concerns faced by Canadians are part of a global trend in

¹⁶ World Health Organization, "Milestones in Health Promotion: Statements from Global Conferences," http://www.who.int/healthpromotion/Milestones_Health_Promotion_05022010.pdf.

¹⁷ World Health Organization, "Milestones in Health Promotion: Statements from Global Conferences."

developed countries. Cardiovascular disease, chronic respiratory disease, diabetes and cancer are the main causes of poor physical health and death primarily due to not enough physical activity, diets high in processed and refined foods and toxins from our environment. Four out of five Canadians possess one modifiable risk factor for chronic disease; these risk factors include smoking, alcohol consumption, poor nutrition, physical inactivity and obesity.

An estimated 20% of Canadians will personally experience mental illness during their lifetime, potentially in the form of anxiety disorders, bipolar disorders, schizophrenia, major depression, personality disorders, eating disorders or suicidal behaviour. Mental illness is caused by a complex interplay of genetic, biological, personality and environmental factors and can be closely related to physical health.²⁰ While gains have been made in understanding and treating mental illness, there is still a stigma attached to having a mental illness that must be overcome.

There have been many major gains made in Canadian health. Life expectancy has increased, smoking rates have significantly decreased, many illnesses can be managed or cured with new treatments (cancers, anxieties, diabetes, etc.) and many health hazards in our environment have been removed, reduced or managed (DDT, lead, asbestos).²¹

Local Context

Twelve factors have been identified as social determinants of health. These

¹⁸ World Health Organization, "Milestones in Health Promotion: Statements from Global Conferences."

¹⁹ Public Health Agency of Canada, "Chronic Disease InfoBase Cubes," http://204.187.39.30/surveillance/.

²⁰ Canadian Metal Health Association, et. al., "A Report on Mental Illnesses in Canada," http://www.cmha.ca/data/1/rec_docs/171_full_report_mic.pdf.

²¹ Statistics Canada, "Life Expectancy at Birth, By Sex, By Province," http://www40. statcan.ca/l01/cst01/health26-eng.htm; Statistics Canada, "Report on Smoking Prevalence in Canada: Chronological Index," http://www.statcan.gc.ca/bsolc/olc-cel/olc-cel?catno=82F0077X&lang=eng&chropg=1.

factors are encountered at the local level by residents in their communities: Aboriginal status, early life, education, employment and working conditions, food security, gender, health care services, housing, income and its distribution, social safety net, social exclusion and unemployment and employment security. Markham can support individual health by addressing these factors.

How do we measure up?

Diabetes and Respiratory Disease

Indicator

Chronic diseases and the conditions that predispose individuals to these outcomes, such as hypertension and diabetes, pose a tremendous economic burden and high utilization of the health care system in Ontario, including York Region. Living with disease reduces quality of life, life expectancy, and social productivity.

Performance

In 2007, 6% of the York Region adult population age 20 and over had diabetes. In the same population, the incidence rate of respiratory disease was 32.0 per 100,000 residents, compared to Ontario at 42.2 per 100,000 residents.

Source: Balanced Scorecard 2007, Public Health Branch Community and Health Services Department, The Regional Municipality of York.

Adult Obesity

Indicator

Obesity in Ontario is now considered an epidemic; almost one out of every two adults in Ontario is overweight or obese. According to the Chief Medical Officer of Health, the Ontario population has lost the balance between the energy taken in and the energy expended, which is key to healthy weight.

Performance

The percentage of overweight or obese adults aged 18 and over is 45.8% in York Region, which compares well to Ontario's rate of 49.9%.

Source: Balanced Scorecard 2007, Public Health Branch Community and Health Services Department, The Regional Municipality of York.

Life Expectancy

Indicator

Life expectancy is an indicator that measures the length of life but not the quality of life or the amount of life spent in good health. Considering premature mortality and other health indicators, a health-adjusted life expectancy indicator can be measured. In York Region this is termed Disability-Free Life Expectancy; this indicator represents the average number of years a person can expect to live in good health.

Performance

When last measured in 1999, general life expectancy in York Region was 81.8 years compared to an average in Ontario of 79.3 years. For the same period, York Region's Disability-Free Life Expectancy was 71.1 years, higher than Ontario's 68.0 years.

Source: Health Status Report, 2002, The Regional Municipality of York.

Participation Counts at Town Recreation Facilities

Indicator

Markham regularly conducts "people counts" at all recreational facilities and some libraries. As an indicator, "people count" tallies attendance but does not consider the activity that was undertaken during the visit. It is nonetheless useful for gauging how frequently residents participate in recreational activities.

Performance

In 2008, 7,033,413 trips to Town recreation facilities were recorded. On a per capita basis this represents an average of 27 trips per person to a community recreation facility.

Source: Town of Markham, 2009.

Taking Action

(For the full list of Individual Health recommendations, please see the Implementation Matrix in the Implementation Chapter.)

Objective: Promote and support the physical and mental health of Markham citizens

Initial Recommendations:

Municipality

Markham can build on and continue to provide an accessible and safe public realm that encourages residents to use active transportation modes and to gather and connect with neighbours year-round. It can provide access to all public facilities and programs for Markham residents regardless of means or ability and can use such facilities to assist residents in times of need. Markham can also implement non-smoking and healthy food policies at municipal facilities and increase its social planning capacity by integrating new social activities not currently being offered.

Organizations and Businesses

Organizations and businesses can further enhance their support of the community by developing and delivering programs promoting health and well-being and providing residents with education and re-skilling opportunities. Schools can become flexible community resources, offering space to the broader community for recreation, leisure, programs and events. Organizations and businesses can work to supply needed child care and to create spaces offering residents the chance to participate in community life and contribute to their own well-being.

Individuals and Community Volunteer Groups

Individuals can continue to participate in and help to form community groups such as neighbourhood organizations responsible for fostering interaction and neighbourhood pride and interfaith and intergenerational committees and programs to proactively connect individuals and distinct groups with the larger community. Groups can also establish walking school bus programs and other safe and healthy neighbourhood-based programs.

Partnerships

Partnerships are essential to the promotion of individual health. Potential and existing partners include:

- The health sector (including York Region Public Health, Markham-Stouffville Hospital, and doctors), to provide high-quality preventative, curative and palliative care to meet the needs of all residents
- Social agencies (United Way, York Community Foundation), to keep focus on the social determinants of health
- Developers, to design healthy new or retrofit communities and buildings
- School boards, to use facilities for health promotion programs

System Thinking

Priorities	Connections
Social Equity:	Age, gender, culture, income, physical or mental ability impacts individual health.
Identity and Culture:	Healthy people contribute to identity and cultural vitality.
Individual Health:	N/A
Shelter:	Shelter is a basic requirement of human health.
Food Security:	Access to healthy food helps prevent illness.
Access and Mobility:	Active transportation modes provide opportunities for regular physical activity.
Education and Skills:	Higher levels of education contribute to better health.
Economic Vibrancy:	A healthy workforce is more productive.
Materials Management:	Reductions in pollution and toxic substances in the environment contribute to ecological and individual health.
Water Efficiency:	Water is necessary for biological function, sanitation and food preparation.
Ecosystem Integrity:	Access to nature promotes a sense of well-being and provides the foundation for healthy food production.
Energy and Climate:	Changing climate requires consideration of new disease vectors and preparedness for extreme weather events.



Shelter

Housing Choice for All Residents

Definition

Shelter refers to the housing options available to residents. An appropriate and adequate range of housing choices including diversity of housing type, tenure and affordability level, help to create more complete neighbourhoods that meet the needs of all residents regardless of age, income level, ability, culture and family composition. Housing type may include single-family houses, townhouses, condominiums, apartments, seniors residences, student residences, special needs housing, subsidized housing and emergency shelters. Addressing the housing needs of current residents is as important as planning for the housing needs of future residents and a changing community demographic.

Global Context

There is not enough affordable housing to meet the global needs of all people.²² In North America, the housing market has been dominated by single-family detached houses, which is the historical consequence of rising incomes, technological changes, low travel costs and high travel speeds.²³

²² Valerie J. Brown, "Give Me Shelter: The Global Housing Crisis – Focus," http://findarticles.com/p/articles/mi_m0CYP/is_2_111/ai_99185877/?tag=content;col1.

²³ Reid H. Ewing, "Characteristics, Causes, and Effects of Sprawl: A Literature Review," Environmental and Urban Studies, vol. 21(2):1–15.

The result has been neighbourhoods where the housing is dominated by a single housing type, with very few other options available.

Housing is one of the main consumers of energy and contributors to global warming. Energy conservation programs have been implemented in Canada and Ontario in recent years to encourage individuals to retrofit their homes. There are also increasing concerns about the health impacts of the building materials that have been used for housing in North America.²⁴ Healthier building materials are being introduced into the market that will reduce off-gassing and moulds that have negative impacts on the health of residents.

Local Context

Markham has experienced rapid growth and this has placed a great deal of upward pressure on land values and the price of housing. Younger residents will face increasing challenges with affordability in Markham where the rental market is limited, there are few multi-unit developments on the market and starter homes may be unaffordable. The needs of seniors include being able to downsize to smaller homes or condominiums or to find greater assistance in seniors residences or nursing homes. Markham can address these housing needs by providing appropriate housing to all residents at all stages of their lives.

How do we measure up?

Housing Type Diversity

Indicator

Housing Type Diversity reveals the mix of housing types. Measured on a scale of 0-1, the index indicates no diversity with a value of 0 and high diversity with a value of 1. While there is no right number, it is generally accepted that a housing diversity index between 0.8 and 1 will support a

²⁴ Valerie J. Brown, "Give Me Shelter: The Global Housing Crisis – Focus."

greater diversity of ethnicity, family composition and income levels across the community. Greater housing diversity also implies that more homes can be located closer to services, jobs and amenities, thus decreasing travel distances and costs. Housing diversity also allows for aging in place.

Performance

Markham's Housing Type Diversity is 0.64. This is made up of 53% single-detached (single-family housing), 15% semi-detached (duplex housing), 18% townhouse and 14% apartment housing.

Source: Town of Markham, 2009.

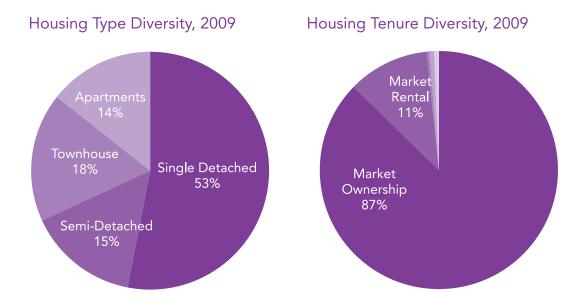


Figure 4.2

Housing Tenure Diversity

Indicator

Housing Tenure Diversity reveals the mix of housing tenures available to individuals or families. Measured on a scale of 0-1, the index indicates no diversity with a value of 0 and high diversity with a value of 1. Greater diversity in tenure implies there is a broader range of affordable options.

Performance

Markham's Housing Tenure Diversity in 2006 was 0.23, in which the vast

majority of homes were owned; 87.7% ownership, 11.2% rental, 0.9%

for special needs and rental (geared-to-income) and 0.2% for emergency

shelter housing.

Source: Statistics Canada, 2006.

Households Paying More than 30% on Housing

Indicator

A common affordability threshold is defined as spending less than 30% of

household income on housing costs. Spending more than this can make it difficult to pay for necessities such as food, clothing, education and

transportation.

Performance

In Markham, 30% of homeowners spend more than 30% on housing,

whereas 52% of renters in Markham spend more than 30% of their income

on housing.

Source: Statistics Canada, 2006.

Households in Core Need Housing

Indicator

Households in "core need" housing refers to those who currently reside in housing that is in need of major repair, does not have enough bedrooms for

the size and makeup of the household, or costs 30% or more of their total

income. Core need households are also unable to rent an alternative housing

unit that meets these standards without paying 30% or more of their income.

Performance

Forthcoming via the Affordable Housing Strategy.

Source: Town of Markham, 2009.

At-Risk Homeless

Indicator

A common threshold for being at risk of becoming homeless is when households spend more than 50% of household income on housing.

Performance

Forthcoming via the Affordable Housing Strategy.

Source: Town of Markham, 2009.

Taking Action

(For the full list of Shelter recommendations, please see the Implementation Matrix in the Implementation Chapter.)

Objective: Develop an Affordable Housing Strategy

Initial Recommendations:

Municipality

Markham can adopt annual housing targets for new development according to the Markham Preferred Growth Alternative: 27% single-detached or semi-detached houses, 19% townhouses and 54% apartments for new residential units to 2031. This target helps to accommodate households experiencing increased affordability challenges, especially singles, youth, seniors and new residents. Markham can also adopt strategies to promote rental accommodation in new and existing housing developments. Providing incentives and considering innovative funding methods may help Markham to meet its affordable housing and special needs targets.

Organizations and Businesses

Developers, contractors and the businesses that support home construction can design and build a diversity of housing forms including small lot single-detached houses, stacked townhouses, linked homes, apartment buildings, live-work spaces and other innovative housing options that range in price. The development community can work with Markham to supply

alternative ownership options such as rent-to-own and home ownership co-operatives. Organizations can coordinate partnerships to increase the supply of subsidized and social housing, special needs housing and emergency shelters.

Individuals and Community Volunteer Groups

Community groups can partner with local and regional governments and housing service providers to prepare an education and awareness program highlighting the economic and social advantages of affordable and special needs housing in Markham. Individuals can work with the new Welcome Centres and other immigrant-support service providers to provide housing and related information to new residents.

Objective: Regenerate existing neighbourhoods through sensitive evolution

Initial Recommendations:

Municipality

Markham can use a place-based approach to regenerate existing neighbourhoods, focusing on walkable distances and friendly pedestrian environments from homes to shops and services, access to transit, gradual increases in residential density, mixed-use areas in neighbourhood centres and along main streets and adequate employment opportunities in each neighbourhood. Markham can also focus on sensitive neighbourhood redevelopment and "place making" to define neighbourhood units within the larger community, responding to socio-cultural aspects of neighbourhoods, architectural character guidelines and public engagement needs. In addition, regeneration of neighbourhoods should include water and energy efficiency retrofits to improve conservation and opportunities to reclaim materials to assist with materials management.

Organizations and Businesses

New businesses can locate in previously underutilized areas such auto-oriented retail spaces, strip malls, large-format retail sites and undeveloped sites in and around existing neighbourhoods. Together with increases in residential densities, these areas can support transit service

and become neighbourhood centres. Organizations can support public realm improvements, including heritage preservation, to establish strong neighbourhood identities that draw pedestrians and potential shoppers.

Individuals and Community Volunteer Groups

Community groups can work with residents to create vibrant neighbourhoods by supporting local greening and beautifying efforts that celebrate the uniqueness of the neighbourhood. Individuals can participate in community engagement activities to help guide place-based planning and regenerative development.

Objective: Plan, design, and construct high-performance new neighbourhoods

Initial Recommendations:

Municipality

Markham can continue to prioritize compact, mixed use development that integrates business, industry and residential development at appropriate locations. Such development also ensures that residential densities and other land uses support pedestrian-oriented activities and transit, and integrate parks and open spaces to promote community gathering. New development can be designed to maintain the health and quality of soils and to preserve native vegetation, improve stormwater management and maintain water quality. New neighbourhoods can be designed using appropriate modelling and analytical tools, including asset mapping, that optimize minimum water and energy consumption, greenhouse gas reductions and also respond to socio-cultural needs. Markham can use policy and regulatory tools as well as pursue partnerships and government funding to provide diverse housing options.

Organizations and Businesses

Businesses and organizations can be supported in new developments with plans that identify key elements of the public realm and social assets (galleries, recreation centres, libraries, parks, plazas, public and private services, and goods providers) and how they will be made accessible to residents.

Individuals and Community Volunteer Groups

Individuals and community groups can support high-performance neighbourhoods by advocating for sustainable building practices, attending public engagement events for new developments being planned and retrofitting individual properties (when feasible).

Partnerships

Partnerships are essential to addressing the shelter priority. Potential partners include:

- York Region, to ensure Markham residents have access to services ranging from emergency shelters to social housing, to other poverty-reducing services
- Social agencies (United Way, York Community Foundation), to continue to assist residents through provision of services and advocacy for housing to serve the range of needs throughout the community
- The Province, to improve policies and funding for social service recipients to improve quality of life and the affordability of living in Markham
- Developers, to supply a diversity of housing types with varying affordability levels and environmentally friendly features

System Thinking

Priorities	Connections
Social Equity:	Greater housing diversity in built form and ownership type allows people of all means to have access to housing that meets their needs.
Identity and Culture:	Housing that meets the needs of diverse groups fosters pride, identity, and creates a sense of belonging.
Individual Health:	Affordable and suitable housing that meets standards and regulations are safer and healthier environments for residents.
Shelter:	N/A
Food Security:	Development intensification that includes infill housing in existing urban areas reduces pressure on farmland in non-developed areas of Markham.
Access and Mobility:	Greater housing diversity results in more compact and mixed use development, allowing more homes to be located closer to services, jobs, and amenities, thereby decreasing travel distances and costs.
Education and Skills:	Providing suitable housing for lower-income residents can increase their participation and capability in learning and skills development, thereby improving employability.
Economic Vibrancy:	Individuals and households can better support the local economy if they are able to reduce their housing costs.
Materials Management:	Waste diversion is easier to manage in compact developments where more opportunities exist in close proximity.
Water Efficiency:	High-density and compact housing developments allow for the central collection and treatment of waste water.
Ecosystem Integrity:	Housing diversity and compact development has less impact on the natural ecosystem compared to typical homogeneous, sprawling suburban neighbourhoods.
Energy and Climate:	Higher-density multi-unit housing is more energy efficient than lower-density single-detached housing.



Food Security

Safe, Accessible, and Healthy Food for All

Definition

Food security refers to the ability of community members to access food that is safe, culturally appropriate, affordable and healthy. Access to food occurs within a larger food system that includes production, processing, transportation, distribution, retail, consumption, celebration and nutrient recovery. Local, vibrant food systems help make communities more resilient to global fluctuations in food prices and decrease concerns about food safety. A community's food system can offer opportunities to improve social, cultural, environmental and economic well-being.

Global Context

The food system functions on a global and industrial scale. The average North American's dinner may travel thousands of kilometres before reaching the dinner plate. It is not uncommon for Canadians to see strawberries from California, apples from New Zealand, garlic from China and coffee from Africa. While the diversity of foods available to Canadians has never been greater, environmental impacts, food safety and other vulnerabilities of a global food system are a growing concern for many Canadians. Environmental concerns include climate change, soil erosion and pesticide

residues, especially with food grown in other countries.²⁵ Food safety incidents including contaminants, food-borne illness, microbes and allergens have heightened concerns about food safety and traceability.²⁶ The global food system is vulnerable to reliance on fossil fuels, weather-related crop loss and declines in both the number of farmers and the amount of arable land.

Within Canada there are a number of connected issues in the food system. Not all Canadians are able to afford the food they need to sustain themselves. Even with a social safety net in place, poverty still exists and manifests in the reliance by many on emergency food services like food banks and meal programs. At the same time, Canadians spend only a very small percentage of income on food, making it difficult for farmers to make a living.²⁷ When Canadians can afford food, they are not always making healthy food choices. Canadian diets are high in processed and prepared foods due to the convenience of these items and a lack of food literacy. This results in diets higher in sodium, saturated and trans fats and simple carbohydrates, which all have a negative impact on health.²⁸

Food waste makes up a large portion of the waste stream in developed countries. In Canada, an estimated 40% of produce is sent to landfills by retailers because it did not sell and 25% of household food ends up as waste.²⁹

²⁵ Wayne Roberts, "The No-Nonsense Guide to World Food" (Toronto: Between the Lines, 2008), 133-4.

²⁶ For examples, see Food Safety Network, http://www.foodsafetynetwork.ca/ or Global Agricultural Information Network, "Canada Retail Sector World Report," http://www.foodretailworld.com/DLReports/Canada.pdf.

²⁷ United States Department of Agriculture Economic Research Service, "Food CPI and Expenditures: 2009 Table 97," http://www.ers.usda.gov/Briefing/CPIFoodAndExpenditures/Data/Table_97/2009table97.htm.

²⁸ Didier Garriguet, "Overview of Canadians' Eating Habits, 2004," http://www.statcan.gc.ca/pub/82-620-m/82-620-m2006002-eng.pdf; Didier Garriguet, "Sodium Consumption at All Ages," http://www.statcan.gc.ca/pub/82-003-x/2006004/article/sodium/9608-eng.pdf.

²⁹ Nancy Macdonald, "What a Waste," http://www2.macleans.ca/2009/11/09/what-a-waste/.

Local Context

The food grown, processed, sold and disposed of in Markham is closely linked to the global food system. Farmers in Markham, like farmers in Ontario and the rest of Canada, face a number of challenges producing food for the local and regional market. Regional agriculture may be impacted by a number of global, long-term challenges including a less predictable climate, higher energy costs and resource shortages. The recent Agricultural Assessment revealed a number of local issues as well, including competition with non-farming uses, short-term leases, high costs of land, reduced farm infrastructure both on and off the farm and conflicts with re-naturalization programs. But there are also a number of opportunities, including some of the best growing conditions (soil and climate) in Canada, close proximity to a large and diverse market and a strong agricultural heritage.³⁰ Food processing is one of Ontario's largest economic sectors and in 2007 the food manufacturing sector was one of only a few manufacturing sectors in that were growing in Markham.³¹

Food security is a priority in Markham because not all residents are able to access adequate or appropriate food. York Region has experienced a jump of 27% in food bank use between 2008 and 2009, with almost 10,000 food bank clients in Markham in 2009.³² Another concern is that in 2005 only about 40% of York Region residents over the age of 12 were getting five or more daily servings of fruits and vegetables.³³ In Markham there are a greater number of fast food restaurants and convenience stores than there are supermarkets, produce stores and farmers' markets.

Food waste makes up 35% of curb-side waste, which is shipped to facilities

³⁰ Town of Markham, "Agricultural Assessment."

³¹ Town of Markham, "Economic Sector Analysis"; Government of Ontario, "Food Processing," http://www.sse.gov.on.ca/medt/investinontario/en/Pages/OS_food.aspx.

³² York Region Food Network, "Report on Hunger, 2009," http://www.yrfn.ca/pdf/2009_ Report_on_Hunger.pdf.

^{33 2005} was the last year the Canadian Community Health Survey measured fruit and vegetables. Regional Municipality of York, "Balanced Scorecard, 2007."

to be processed.³⁴ There is the opportunity to compost more of this waste locally in backyards, at community gardens, or at neighbourhood-scale facilities.

How do we measure up?

Farmed Land

Indicator

Commercial agricultural land is an essential component of a food system and Markham is fortunate to have working farmland. Protecting or even expanding production land supports food security and the local agricultural economy. Monitoring changes in the ratio of farmed land to total land in Markham sheds light on whether this valuable and finite resource is being protected or eroded.

Performance

A total of 6,335 hectares of farmed land was recorded in 2009; this represents 30% of Markham. This total includes only farmed land and therefore excludes natural open space within farms. Sixty-six percent of the land outside of the Urban Area Boundary was farmed compared to 6% of land within the Urban Area Boundary.

Source: Town of Markham.

Community Garden Plots and Community Kitchens

Indicator

This measure indicates the degree to which local, sustainable food is incorporated into neighbourhoods. Urban agriculture, such as community gardens, increases the accessibility and affordability of food, helps build community, beautifies neighbourhoods, increases safety through "eyes

³⁴ Town of Markham, "Green Bin," http://www.markham.ca/Markham/Departments/WstMgt/MsnGrn/.

on the street," provides local food options, and reduces greenhouse gas emissions associated with the transportation of food. Community kitchens provide opportunities for food processing and preparation, thereby building skills and community capacity.

Performance

In 2005, 90 community gardening plots were in use for 260,760 residents. There were no recorded community kitchens. This represents 3.5 plots (and 0 kitchens) per 10,000 residents.

Source: Town of Markham.

Food Bank Usage

Indicator

Food banks are an important part of community food security as they provide emergency food services to individuals and families who need them. However, high food bank use rates indicate that a significant proportion of the population requires emergency access to food. Monitoring the increase and decrease in food bank usage provides some indication of food security and poverty issues in Markham.

Performance

In 2007 approximately 5,100 users were recorded using the local food bank in Markham.

Source: 2008 Report on Hunger, York Region Food Network.

Farmed Land in Markham, 2009

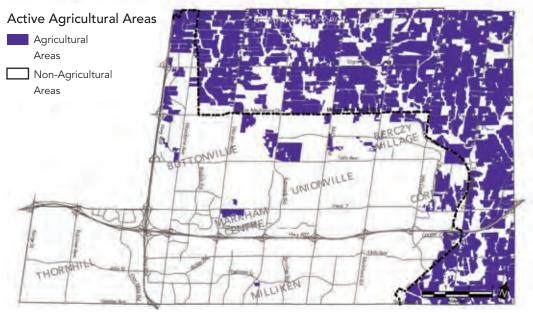


Figure 4.3

Retail Food Environment Index by Neighbourhood, 2009

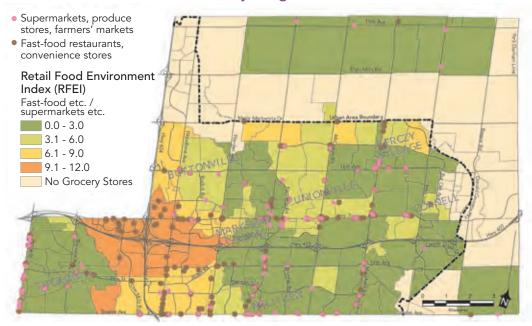


Figure 4.4

Retail Food Environment Index

Indicator

The Retail Food Environment Index is a ratio describing the relative abundance of different types of retail food outlets in a given area. It is determined by dividing the total number of fast food restaurants and convenience stores by the total number of grocery stores (defined as selling fresh produce) and farmers' markets in the area. It measures the availability of healthy foods and is an important indication of the nature of the local food retail economy. Emerging evidence suggests that good access to healthy food in neighbourhoods is associated with good health in residents, and that poor access is associated with poor health outcomes.

Performance

In 2009, "unhealthy" food outlets outweighed healthy food outlets by a ratio of 2.8 to 1. Markham's 372 fast food restaurants and 63 convenience stores outnumbered the 145 supermarkets, 5 produce stores, and 3 farmers' markets, suggesting that it is easier today to access processed and mostly fried foods than healthy foods. However, fast food is concentrated near employment areas, and residential neighbourhoods are generally well-served with a more balanced ratio of grocery stores to convenience food outlets.

Source: Your Local Marketplace, 2009, Markham Businesses Dataset.

Taking Action

(For the full list of Food Security recommendations, please see the Implementation Matrix in the Implementation Chapter).

Objective: Support education and engagement in the local food system

Initial Recommendations:

Municipality

Markham can identify local food opportunities with the help of an advisory group of representatives from throughout the food system. Markham can

also divert food from the waste stream by promoting small-scale composting and possibly large-scale biofuel digestion.

Organizations and Businesses

Organizations and businesses can provide training for food preparation, cooking, nutrition, ethical and environmental choices, and food growing using existing facilities or new facilities (community kitchens, community food centres). Mentorship opportunities and access to land for farming are particularly important for youth and new residents who want to farm.

Individuals and Community Volunteer Groups

Individuals and community groups can coordinate the sharing of knowledge and resources among gardeners and small-scale food growers through networking opportunities and workshop events.

Objective: Significantly increase food production opportunities

Initial Recommendations:

Municipality

Markham can support rural agriculture with zoning, infrastructure, and economic development strategies. It can also review all bylaws and policies to ensure the support of food production within the urban boundary, including setting soil standards in new developments so that yards and boulevards are "garden-ready" and providing assistance to existing neighbourhoods to amend soil. Requiring that community garden plots or other food growing opportunities be provided for higher-density developments will help to meet the needs of residents who want to grow their own food. Markham can promote healthy eating and living by promoting local food, developing demonstration gardens, and implementing agriculture-based education programs at municipal facilities.

Organizations and Businesses

The food processing sector can be analyzed to better understand the economic development opportunities for a food manufacturing hub in Markham that draws on the community's cultural diversity. Organizations

can help plan and implement community-based orchards, and businesses that own land can plant fruit- or nut-bearing trees; these actions increase the amount of urban canopy while also producing local food.

Individuals and Community Volunteer Groups

Individuals and community groups can help to plan and establish community gardens and other food-growing opportunities wherever possible on vacant municipal and private land.

Objective: Significantly increase the viability of local commercial food growing and processing

Initial Recommendations:

Municipality

Markham can implement the recommendations from the adopted Agricultural Assessment, including ongoing consultation, advocating for long-term leases, financial incentives, land-use policy, farm-friendly infrastructure, and innovative programs. It can further incorporate the production and processing of local food into Markham's future economic plans, and create a broader food strategy that reflects a future after peak oil. Markham can immediately promote new and existing food events, including agri-tourism that focuses on local, seasonal, and culturally diverse foods. It can also support local food production by sourcing it for Town facilities and functions, and encouraging local and healthy food sourcing in schools and institutions.

Organizations and Businesses

Organizations can promote and support year-round on-farm food growing and chemical-free organically grown local food. Support for new businesses, such as small plot intensive (SPIN) farming operations, can be provided through support networks. Organizations and businesses can support local food processing and related infrastructure, and can encourage local food processing to be highly water and energy efficient—which will help to keep local food affordable. They can help plan and promote the development of a food precinct to create greater connections between local farmers

and their markets, providing a place for local food brokerage, vending, processing, and consumption. Organizations and food-related businesses must consider climate change impacts in their research and business planning.

Individuals and Community Volunteer Groups

Individuals can encourage local food production by supporting roadside food sales on farms, local independent stores, CSAs (community-supported agriculture programs), and farmers' markets to increase opportunities for farmers to sell food locally.

Partnerships

Partnerships are essential to the promotion of food security. Potential partners include:

- The agricultural community, to ensure that rural agricultural lands in Markham continue to be productive
- Community organizations (York Region Food Network, Seeds for Change), to offer food security programming
- Businesses, to enhance and promote the processing, retail, and restaurant sectors in Markham
- Developers, to ensure that land is set aside for community gardening and soil quality is maintained at a level that will productively grow food

System Thinking

Priorities	Connections
Social Equity:	Food is socially equitable if it is adequate, affordable, healthy, and culturally appropriate.
Identity and Culture:	Agricultural heritage and cultural food practices contribute to community identity.
Individual Health:	Food and diet are directly tied to health, with poor food choices linked to obesity, heart disease, diabetes, and other health issues.
Shelter:	Healthy food stores and food growing opportunities located close to homes supports healthy diets and self-sufficiency.
Food Security:	N/A
Access and Mobility:	Food destinations reached by walking, cycling, and transit make food accessible to all residents.
Education and Skills:	Food literacy (especially growing and preparing food) is a life skill, needed to reduce the consumption of processed food.
Economic Vibrancy:	All aspects of the food system offer economic opportunities.
Materials Management:	Nutrient recovery opportunities from food waste can be capitalized on.
Water Efficiency:	Food growing and processing requires clean water, and can use responsible practices to increase efficiency and reduce contaminants.
Ecosystem Integrity:	Rich, healthy soil is full of biodiversity, and diversity in crops and livestock provides pollinator habitat and nutrient cycling.
Energy and Climate:	Local, smaller-scale, sustainable food production practices use less energy and generate fewer GHG emissions.



Access and Mobility

Access, Connection, and Safe Choices for All

Definition

Access and mobility refer to the movement of people and goods around the community. Access relates to a person's ability to reach desired goods, services, activities and other destinations. Mobility refers to the modes of transportation available, including walking (and wheelchairs, strollers and other mobility devices), cycling, transit (including buses, rail, and light rail), private vehicles and trucks for transporting commercial goods and services.

Factors that affect access and mobility include street or path connections, the proximity of destinations to where people live and work, the distribution of destinations (concentrated in one area or spread throughout the community) and the availability of mobility substitutes such as telecommunications or delivery services. Conventional transportation planning prioritizes the private vehicle at the expense of pedestrians and other users of the road by focusing on vehicle speed, vehicle operating costs and vehicle volume while ignoring accessibility issues. A new priority on moving people with multiple modes of transportation is taking root in transportation planning and will increase the options available to residents.

Global Context

People are the most mobile that they have ever been, with technology enabling us to travel around the world in less than a day. However, in North

American communities the mobility of residents at the local or regional scale is inefficient and causing negative impacts on the social, economic and environmental well-being of communities. Since the end of World War II, private vehicles have become the primary mode of transportation. In North America, unbalanced transportation investment and inefficient land use patterns prioritizing vehicle use have excluded or minimized other mobility options. The result has been an increase in the distances travelled in private vehicles, increased greenhouse gas emissions, economic loss through increased time spent on congested roads and poorer health as residents choose to drive rather than walk or cycle to their destinations.

Local Context

Traffic consistently ranks as the number one issue for Markham residents in surveys and consultations. Markham can promote access and mobility by shifting the focus from moving vehicles to moving people and goods. Markham can build and support routes and facilities that would make alternatives to the private vehicle fast, convenient, safe, and reliable. Walking, cycling and transit are more affordable options than owning and operating a car and reduce per capita emissions from fossil fuels used for transportation. Walking and cycling positively affect individual health and social well-being.

How do we measure up?

Mode of Travel to Work

Indicator

Most of our travel is to and from work destinations. While the private vehicle is often the most convenient mode of travel, there has been much focus on improving options for other modes in order to reduce congestion and road costs and improve air quality.

Performance

Markham remains heavily dependent on the car as a primary means of transportation. However, in the 1996–2006 period transit usage did increase.

Source: Forthcoming.

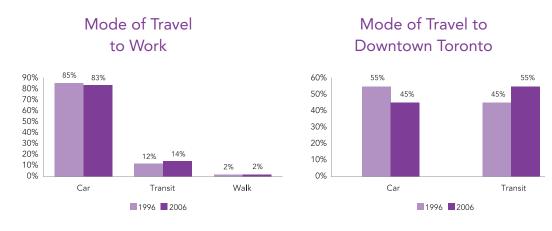


Figure 4.6

Figure 4.5

Internal Markham Trips

Indicator

Markham has traditionally functioned as a bedroom community for Toronto; most work-based trips originate in Markham but leave, bound for Toronto. More recently, Markham has itself become a centre for jobs and is dependent on a regional labour force. Internal trips indicate how many residents live and also work in Markham.

Performance

In 1996, 45% of Markham-based trips were internal, meaning that they started and finished within Markham. This has grown to 52% in 2008.

Source: Forthcoming.

Mode Choice to Downtown Toronto

Indicator

Traditional commuting patterns to the region's central business district, downtown Toronto, are expected to continue. Ongoing improvements to transportation infrastructure (rapid bus, subway, and commuter train) make it easy for Markham residents to access this urban core.

Performance

The number of trips by transit from Markham to downtown Toronto has

been steadily increasing as an outcome of major investments in transit

(such as GO Transit), significant service improvements along the Stouffville

corridor, as well as increased vehicle congestion along highways leading

into the downtown.

Source: Forthcoming.

Transit Trips Per Capita

Indicator

To reduce emissions will require a major shift from private vehicle to transit

use for many residents, supported by senior government spending on

transit infrastructure.

Performance

Forthcoming.

Source: Forthcoming.

Active Cyclists

Indicator

Cycling is a healthy activity as well as a viable mode of travel; recent

investments in cycling infrastructure should encourage greater use of new

bike routes.

Performance

Forty percent of Markham residents have gone cycling in the past year

(2008).

Source: Household Survey, Integrated Leisure Master Plan, Town of

Markham.

Taking Action

(For the full list of Access and Mobility recommendations, please see the Implementation Matrix in the Implementation Chapter.)

Objective: Create a culture of walking, cycling and transit usage

Initial Recommendations:

Municipality

Markham can create policies to ensure that new development and redevelopment focus on the prioritization of pedestrian needs and the viability of multi-modal transportation networks. Funding and partnerships will be needed to implement transportation demand management strategies. Markham can investigate local or regional pricing policies that encourage transit use and active transportation. Making network connections between key destinations and integrating transit and cycling facilities are strategies that Markham can use to support alternative transportation and reduce vehicle dependency.

Organizations and Businesses

Schools and businesses, as key destinations, can reduce vehicle trips by implementing transportation demand initiatives such as altering start times and delivery times to occur during off-peak periods, and providing cycling support facilities such as changing rooms and secure bike parking. Organizations and businesses can share such facilities by supporting multimodal transportation exchanges in neighbourhood centres that include bus stops, bicycle storage car sharing and private vehicle and taxi parking.

Individuals and Community Volunteer Groups

Community groups can organize walking groups, as well as cycling maintenance and share-the-road workshops to promote safety and assist individuals in making the transition to active modes of transportation.

Objectives: Create roads for all users

Initial Recommendations:

Municipality

Markham can increase the capacity of existing transportation infrastructure with policies focused on network efficiency (including a layered road classification system), reducing greenhouse gas emissions, reducing and managing demand, and making non-vehicle transportation modes attractive to residents. It can pursue measures that enable transit, cycling, and pedestrian priority over single-occupancy vehicles on all major routes and intersections, focusing efforts first on high streets in redevelopment neighbourhoods. To encourage pedestrians and cyclists, Markham can equitably design streets so that these modes are safe, efficient, and viable year-round.

Organizations and Businesses

Organizations and businesses with street-level access can maintain attractive windows, monitor the condition of sidewalks and pedestrian amenities (benches, newspaper boxes, street lights, etc.), and maintain barrier-free access to buildings.

Individuals and Community Volunteer Groups

Community groups can advocate for urban environment improvements that make for a safer pedestrian environment (lighting, crosswalks, narrower roads, benches), especially in neighbourhoods where there are many children and seniors.

Objective: Connect communities

Initial Recommendations:

Municipality

Markham can develop an urban trails and greenway network that facilitates walking and cycling to major civic institutions and employment areas within the community and can maintain pedestrian paths and bicycle trails year-round at the same service levels as vehicle routes. Greenway corridors can also provide connections for wildlife between habitat areas.

Organizations and Businesses

Organizations can develop eco-education resources for businesses and homeowners to raise awareness of landscape planting and management practices that promote habitat corridors.

Individuals and Community Volunteer Groups

Individuals and community groups can steward greenways, public lands, and power line right-of-ways by patrolling for litter and path obstructions, planting native plants, and partnering to establish food gardens.

Partnerships

Partnerships are essential to the promotion of access and mobility. Potential partners include:

- York Region, especially York Region Transit and VIVA, to focus on providing options for moving people in Markham especially by improving York Region Transit and VIVA services
- Other public transportation agencies (Metrolinx, GO, TTC), to ensure seamless connections and affordable fares when using multiple providers
- Neighbouring municipalities, to connect cycling routes, trails, sidewalks, and roads
- Businesses, to encourage their employees to choose alternative modes of transportation instead of the private vehicle and to travel during off-peak times to increase the efficiency of the existing road network
- Developers, to build new communities that are not dependent on private vehicles, providing a range of alternative options and local destinations

System Thinking

Priorities	Connections
Social Equity:	Accessible and affordable transportation choices provide options for people of different means, abilities, and ages.
Identity and Culture:	Walking, cycling, and transit options support a healthy and social lifestyle.
Individual Health:	The ability to navigate through the community using a variety of transportation modes contributes to physical and mental well-being.
Shelter:	The location of housing near key destinations, including workplaces, encourages the use of non-vehicle transportation options.
Food Security:	Local food sources, including grocery stores and farmers' markets, must be accessible with direct and safe routes.
Access and Mobility:	N/A
Education and Skills:	Public education sessions on bicycle safety and maintenance and walking tours of local heritage and natural features will encourage alternative modes.
Economic Vibrancy:	Locating businesses and other workplaces along accessible corridors provides services to residents and supports businesses with a strong customer base.
Materials Management:	Infrastructure for an alternative transportation network can be built using reclaimed or recycled materials.
Water Efficiency:	Stormwater management to divert and treat runoff from roadways, paths, and trails will protect watercourses.
Ecosystem Integrity:	Trails provide access and connections with a minimum of disruption to natural spaces.
Energy and Climate:	Choosing active transportation options and transit reduces emissions from fossil fuels.



Education and Skills

High-Performing and Empowered Citizens

Definition

Education is the process by which knowledge, skills and values are deliberately transmitted through teaching and learning. In today's fast-paced and ever-changing world, all citizens require flexibility of skill and knowledge at all stages of life. During childhood and adolescence, education is offered through publicly funded schools throughout the community in addition to a number of private options. Demand is increasing for education and skills training for other stages in life, both to improve economic earning potential and for personal fulfillment.

Global Context

Strong economies and high qualities of life are directly linked to the level of education and skill of a country's residents. Education is a route to earning a living and to enhancing personal growth and happiness. Educated people not only earn higher incomes but also contribute proportionately higher to business innovation, productivity, and national economic performance. There is a strong and direct relationship between investments in education, educational attainment and economic growth. Recent evidence

also suggests that educated people make decisions that lead to healthier and longer lives, increased civic contributions and reduced participation in crime.³⁵

Canadians have a high level of educational attainment, consistently receiving high rankings in the United Nation's Human Development Index.³⁶ However, not everyone is able to access education or enjoy the full benefits of their education. The high cost of post-secondary education, which has tripled since 1990 and has been consistently rising faster than the rate of inflation, influences the educational opportunities available for some residents.³⁷ The further challenge of getting recognition for foreign credentials often limits or delays opportunities for foreign-trained workers.

Local Context

Education and skills are important to Markham because a community thrives when its citizens have the ability to learn and develop skills, find meaningful jobs and are empowered to realize their full potential. In Markham, 56% of residents over the age of 15 have a post-secondary certificate, diploma or degree, with 35% of the credentials being obtained outside of Canada. Markham can promote education through its facilities, programs and services. Focusing just on education, however, ignores work-based skills training and lifelong education that can be fostered outside traditional academic institutions. Markham has an excellent opportunity to work with partners to shift some resources from the formal education system into the skills system. Having high-performing and empowered citizens will allow Markham to develop, retain and grow local talent and innovation.

³⁵ OECD Directorate of Education, "Education at a Glance 2009," http://www.oecd. org/document/62/0,3343,en_2649_39263238_43586328_1_1_1_1_1,00.html, 137; W. Craig Riddell, "The Social Benefits of Education: new Evidence on an Old Question," http://www.utoronto.ca/president/04conference/downloads/Riddell.pdf.

³⁶ United Nations Development Program, Human Development Report 2010, "The Real Wealth of Nations: Pathways to Human Development."

³⁷ CBC, "Tuition Fees: The Higher Cost of Higher Education," http://www.cbc.ca/news/background/higher-education/.

³⁸ Statistics Canada, "Community Profile, Markham 2006."

How do we measure up?

Resident Employment by Sector

Indicator

The main sectors that employ residents of Markham indicate the knowledge and skills that are important to develop to benefit residents in their current work and also can reveal opportunities to develop additional sectors.

Performance

The top three sectors in which Markham residents are employed are identical to York Region and Toronto: manufacturing, retail trade and professional. Scientific and technical services account for 36% of the workforce in Markham, compared to 35% in York Region and 32% in Toronto.

Source: Statistics Canada, 2006 Census.

Resident Employment by Sector, 2005

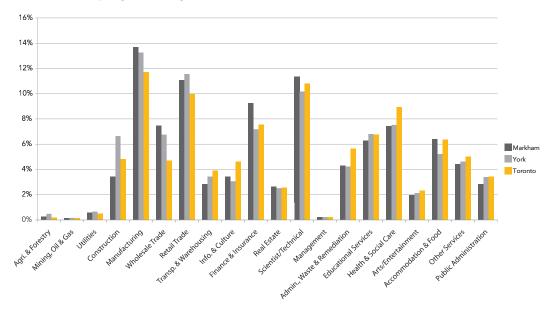


Figure 4.7

People Without Knowledge of English or French

Indicator

No knowledge of both official languages can limit quality of life and success. A 2008 TD Economics Study revealed that newcomers to Canada "are not

being utilized to their full potential." Poor language and literacy skills were identified as the major obstacle.

Performance

Of the 260,760 residents in Markham in 2005, 7% of the population (18,225 residents) did not have knowledge of English or French, Canada's two official languages.

Source: Statistics Canada, 2006. Total population by knowledge of official languages (neither English nor French).

Business Retention by Employment Area

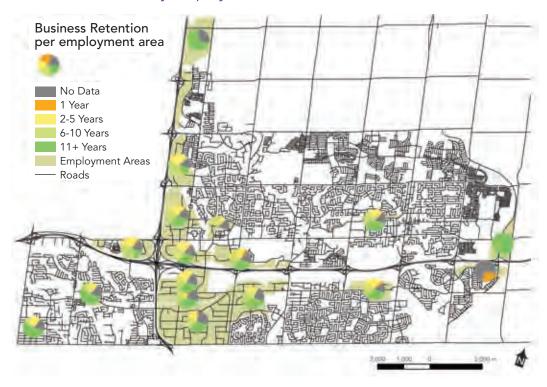


Figure 4.8

Local Unemployment Rate

Indicator

Unemployment is an important economic indicator that tells us about the broader performance of the local and regional economies.

Performance

In 2005, the local unemployment rate was 6.7% in Markham, 5.4% in York

Region, and 7.6% in Toronto.

Source: Statistics Canada, 2006 Census.

Talent and Bohemian Indices

Indicator

The Talent Index measures the percentage of the population with a University certificate, diploma or degree (or higher). The Bohemian Index compares the percentage of "bohemians" in a region to the national pattern; it shows the concentration of writers, designers, musicians, actors

and other arts-related personnel, and is a comparative measure of an area's

cultural amenities and level of diversity.

Performance

In 2006, 29.7% of individuals in Markham had a university certificate, diploma or degree. Markham's Talent Index ranks higher than York Region

(26.4%), Toronto (29.5%), and Ontario (20.5%).

Markham's Bohemian Index is 1.0. This is comparable to communities such

as Peterborough, Winnipeg, Kelowna, Regina, and Guelph, which all have a similar index (+/- 0.125). Canada's top performers are Vancouver at 1.68

and Toronto at 1.45.

Source: Statistics Canada, 2006 Census.

Library Visits

Indicator

Libraries offer great local opportunities for lifelong learning and services.

Performance

In 2008, 2,062,000 library visits were recorded. This represents approximately

8 trips per person.

Source: Town of Markham.

Percent of Payroll Supporting Employee Development

Indicator

Learning happens at the workplace, and major employers measure the percent of payroll that supports employee development. While no ideal percentage has been determined, a 2% payroll investment in employee development has been proven as an effective amount for meeting the

needs of employees.

Performance

Data forthcoming.

Source: Town of Markham.

Taking Action

(For the full list of Education and Skills recommendations, please see the Implementation Matrix in the Implementation Chapter).

Objective: Facilitate lifelong learning and skills development

Initial Recommendations:

Municipality

Markham has a number of facilities that offer lifelong learning opportunities, including Markham Public Library, community centres, Markham Museum, Varley Art Gallery and Markham Theatre. Markham can also continue to partner with school boards, other levels of government, social service providers and agencies to offer new opportunities such as the establishment of Markham University or other social innovation centre to support students, residents and businesses. Markham can also work to better integrate Seneca's campuses into the Markham community.

Organizations and Businesses

Learning opportunities can be provided to residents as part of organizational

mandates and business plans. These can include speaker series, conferences, community forums, professional development and general interest courses. Local facilities and online venues provide accessible opportunities for interaction between community members. Attention to affordability and barrier-free access, including language accessibility, is needed.

Individuals and Community Volunteer Groups

Community groups and individuals with expertise can work with the Markham Library and York Region District School Board to develop and deliver a sustainability curriculum for residents and businesses. This could include topics such as employment re-skilling, energy and water conservation, growing food, financial planning, time management, and programs in other skill and interest areas.

Partnerships

Partnerships are essential to the promotion of education and skills. Potential partners include:

- School boards, for additional facilities that can be used after school hours and on weekends as community learning centres or community hubs
- Universities (especially regional institutions like York University, Ryerson University, the University of Toronto) and colleges (especially Seneca College), to build upon existing collaborations and initiate new ones that enhance education and innovation opportunities for Markham residents
- Social service organizations (YMCA), to provide classes and workshops
- Transition Towns and other groups, to contribute to re-skilling programs
- Markham Board of Trade, to provide opportunities for ongoing learning for members and others

System Thinking

Priorities	Connections
Social Equity:	Recognizing foreign credentials will allow residents to meet their potential.
Identity and Culture:	Arts and culture education will help to preserve cultural identity.
Individual Health:	Educated people are healthier.
Shelter:	Education and skills increase residents' abilities to acquire and maintain adequate housing.
Food Security:	Skills are needed to grow food, cook, and make healthy choices.
Access and Mobility:	Residents can be offered information about alternative transportation options, and offered skills development classes for safe cycling and bicycle maintenance.
Education and Skills:	N/A
Economic Vibrancy:	Skills training and lifelong learning opportunities create a productive and engaged workforce.
Materials Management:	Innovative methods for repurposing discarded material can be developed and then showcased to assist other municipalities.
Water Efficiency:	Innovative methods developed with local learning institutions will help to achieve net zero water systems and educated users.
Ecosystem Integrity:	Outdoor classrooms teach students about the natural environment.
Energy and Climate:	Education and re-skilling are needed to train a workforce that can address climate change impacts.



Economic Vibrancy

Create a Community of Choice to Live, Work, and Play

Definition

A community's economy consists of labour, capital, land resources, and the economic agents (buyers and sellers) that participate in the production, exchange, distribution, and consumption of goods and services of that area. A local economy supports job creation through the retention and growth of existing businesses and through the attraction of new businesses and investment. Strong local economies include businesses that position themselves for the future by continuously improving. A vibrant economy is also a resilient one, supported by a diversity of business sizes and sectors, increasing the ability of the community to be successful despite global economic downturns.

Global Context

The modern economy functions on a global scale, with the activities, decisions, and crises of one country or region rippling around the world. The recent global recession is an example of the far-reaching and long-term impacts that can be felt because of one country's economic practices. The Canadian economy was impacted by the recession but faired better than many other countries because of rich natural resources and federal regulations in the banking industry. Canada's economy has received praise

from the global community for its stability, reduced debt, conservative banking regulations and a focus on economic immigrants.³⁹

Canada has the ninth largest economy in the world, measured by Gross Domestic Product (GDP).⁴⁰ Like other developed countries, Canada's economy is dominated by the service industry, which employs about three quarters of Canadians. The primary sector makes Canada unique when compared to most developed countries; logging and oil are two important examples of the resources that Canada exports. Canada continues to have a sizable manufacturing sector, led by southern Ontario with its automobile manufacturing and food processing industries.

Local Context

Community development is complimentary to conventional approaches to development; it is a participatory, holistic and inclusive process that leads to positive, concrete changes in communities by creating employment, reducing poverty, restoring the health of the natural environment, stabilizing local economies and increasing community control. Community development is crucial to a vibrant economy as it helps connect consumers with local business. It nurtures the relationship between economic factors and other community elements like local business capacity, housing, education, the natural environment, health, accessibility and the arts. Markham's continued economic success requires a diverse selection of jobs, goods and services to create a community of choice to live, work and play.

Markham can promote economic vibrancy by providing support to a diversified economy—one with a mix of local, regional, national and international businesses and a diversity of business types and sizes, which will create resilience to major global economic fluctuations. Markham can

³⁹ John Shmuel, "A Few Reasons Why Canada's Economy is Better than the U.S. Economy," http://business.financialpost.com/2010/07/12/a-few-reasons-why-canadas-economy-is-better-than-the-u-s-economy/.

⁴⁰ International Monetary Fund, "World Economic Outlook," http://www.imf.org/external/pubs/ft/weo/2011/01/index.htm.

plan for and accommodate this diversity of businesses with employment lands, mixed-use neighbourhoods and support for home-based businesses. Markham can also continue to attract global opportunities such as multinational businesses, international trade and innovation centres by relying on the local skills and talents of the diverse population as a major community asset. Markham needs businesses and services that are environmentally responsible and provide sufficient income for workers to live comfortably in the community. One of the main opportunities for Markham is the shift towards a low-carbon economy, which includes opportunities for renewable energy production, energy conservation strategies and other evolving opportunities created as Markham adapts to climate change.

How do we measure up?

Sustainability Reporting

Indicator

This is the number of businesses undertaking public sustainability reporting or showing commitment to sustainability through participation as Greenprint partners.

Performance

Data currently unavailable. This requires research on Markham's companies and business surveys. Communities with a business license system can use the business license application to acquire this information.

Source: Forthcoming.

Business Attraction

Indicator

The number of new businesses established in the most recent year is a good indicator of growth in jobs and the local tax base.

Performance

In 2008, 166 new businesses were established (2% of all businesses, from

those with data indicating the year established).

Source: Your Local Marketplace, 2009, Markham Businesses Dataset.

Business Retention

Indicator

Businesses that have been in the city for more than five years indicate if

Markham is a community in which businesses want to stay.

Performance

Of reporting businesses, 75% have been at their location for more than five years.

Source: Your Local Marketplace, 2009, Markham Businesses Dataset.

Business Sector Diversity Index

Indicator

A high diversity of sectors ensures that the local economy is balanced and

resilient.

Performance

Sector diversity: 0.0961 (0 = more diverse)

Jobs Per Sector: 0.0994 (0 = more diverse)

A word of caution in interpreting diversity: lack of diversity is frequently interpreted as vulnerability. However, in certain cases, especially where

diverse business types representing a robust value chain are classed as part

of a single sector, then a lack of sector diversity might also be interpreted

as regional specialization or clustering success.

Source: Your Local Marketplace, 2009, Markham Businesses Dataset.

Business Size Diversity Index

Indicator

Business size diversity is calculated using Simpson's Diversity Index where 1 represents infinite diversity and 0 represents no diversity.

Performance

Business size diversity: 0.68

Also, 96% of all jobs in Markham are provided by businesses with less than 50 employees.

Source: Your Local Marketplace, 2009, Markham Businesses Dataset.

Taking Action

(For the full list of Economic Vibrancy recommendations, please see the Implementation Matrix in the Implementation Chapter).

Objective: Facilitate and support Markham's existing businesses

Initial Recommendations:

Municipality

Markham can implement the Markham 2020 Strategic Directions economic development plan. Additionally, it can continue its business-focused services and facilities, including Markham Small Business Enterprises Centre, ventureLAB (formerly Innovation Synergy Centre in Markham) and Markham Convergence Centre.

Organizations and Businesses

Trade and commerce organizations can support and consult with businesses to identify opportunities for local economic growth. Businesses can form eco-business districts that aim to reduce greenhouse gases, energy consumption and waste by networking, sharing information and resources and supporting each other. Organizations and businesses can create "buy local" campaigns for locally produced goods and services.

Individuals and Community Volunteer Groups

Community groups can help to identify and promote employment mentorship programs that create awareness of workplace skill requirements and professional work environments. Individuals can participate in their employer's programs that promote work-life balance, healthy lifestyles and active mobility.

Objective: Promote green business development and business greening strategies for existing and new employers

Initial Recommendations:

Municipality

Markham can strategically develop "green jobs" by developing purchase agreements that create demand for green energy, local food production and processing, sustainable practices (e.g. green buildings) and Markham can adopt a community target of 25,000 green jobs as part of Markham's Vision 2020. Markham can also plan for the location and density of employment lands, promoting employment activities within geographic areas served by regional transit networks and encouraging a diversity of shops and services within walking distance from homes.

Organizations and Businesses

Organizations and businesses can contribute to a Markham-based centre of excellence serving the green, social and creative sectors. Organizations can assist new business start-ups with business incubator facilities and expertise, promote viable local businesses and encourage healthy workplace environments. Sustainable, local food enterprises and those businesses that support them may be in demand. Organizations and businesses can provide employees with alternative working arrangements including flexible schedules and working from home.

Individuals and Community Volunteer Groups

Individuals can help create a demand for local green businesses by supporting existing businesses with their consumer dollars. This will increase local employment opportunities in sectors that rely on local resources and that improve community resilience. Individuals can establish their own businesses and can proactively seek training to ensure continued employment in the green, low-carbon economy.

Partnerships

Partnerships are essential to the promotion of economic vibrancy. Potential partners include:

- Markham Board of Trade and other culturally or sector-specific business associations, to support existing businesses and nurture new economic opportunities
- Developers, to create employment facilities that can meet diverse needs and are flexible to change over time
- Educational institutions, to continue training residents to be creative and innovative

System Thinking

Priorities	Connections
Social Equity:	Access to economic opportunities (starting a business, working, buying goods and services) is important for all residents.
Identity and Culture:	Diverse cultural assets draw and support economic activity.
Individual Health:	A healthy workforce is more productive.
Shelter:	Diverse housing choices meet a range of workforce needs.
Food Security:	Agriculture, food processing and food sales contribute to the local economy.
Access and Mobility:	Labour, goods, and services benefit from mode choices and transportation demand management.
Education and Skills:	An educated workforce contributes positively to the local economy and can work in the new "green jobs."
Economic Vibrancy:	N/A
Materials Management:	Material efficiency reduces costs and waste for manufacturers, retailers and consumers.
Water Efficiency:	Access to water and sanitary treatment is necessary for local productivity.
Ecosystem Integrity:	Ecosystem services provided by natural and vegetated areas reduce infrastructure costs and support local ecotourism.
Energy and Climate:	Opportunities created by addressing climate change and energy conservation can result in new businesses and new industries.



Materials Management

Facilitate a Closed-Loop Materials Management System

Definition

Materials management refers to the conservation and efficient use of all materials used in the community—from the construction of new neighbourhoods to meeting our day-to-day needs. A closed-loop materials management system is one that continues to reuse materials already in it, rather than relying on new material inputs. Materials management includes two main categories of materials: renewable and non-renewable resources. Renewable resources are capable of regenerating themselves over time and need to be managed in order to not compromise the ability to regenerate. Non-renewable resources have a finite amount available and need to be managed to ensure they continue to be available or can be recaptured and reused.

Global Context

The materials used in Markham are part of a global system of exchange where raw materials are extracted or harvested, manufactured, consumed and disposed. Each step of the system has environmental, social and economic impacts. The extraction, harvest or manufacture of materials has the potential to cause environmental damage through pollution, groundwater contamination, habitat destruction and greenhouse gas emissions. It may also cause social inequity if there is labour exploitation or if no reinvestments are made into communities that provide the raw materials or labour. Additionally, there are concerns that many materials

might experience a "peak" in the same manner as fossil fuels in which over half of the earth's stores have already been extracted. Minerals including mercury, lead, cadmium, potash, phosphate rock and half a dozen others are considered by some to have already passed their peak.⁴¹ Easily processed and accessible minerals and metals are becoming exhausted, resulting in increasing costs as lower-grade materials require greater processing or mines become deeper and more remote.

Global consumption of material goods has been increasing since World War II, in part caused by cheap energy, efficient manufacturing, convincing marketing and planned product obsolescence.⁴² As countries like China and India strive for the same lifestyles as developed countries, demand for material goods will only continue to increase. A re-thinking of the disposal of materials is underway in developed countries where curb-side recycling and composting have started to divert materials from the landfill. However, often materials are transported long distances and use energy and produce waste during the processes of recycling and composting.

Local Context

Markham is a net importer of materials into the community, reliant on other places for meeting our material needs and wants. Once material goods are disposed, it is the responsibility of municipal government or private businesses to remove these materials from the community. Markham is a leader in managing solid waste in Canada with over 70% of residential waste being diverted from landfills. Landfill and waste management costs coupled with decreasing public support for new landfills and alternative forms of waste management will continue to push Markham to build on its success with waste management.

Markham can promote responsible materials management by acting as an advocate for social and environmental responsibility throughout the entire

⁴¹ Chris Vernon, "Peak Minerals," http://www.theoildrum.com/node/3086.

⁴² Annie Leonard, "The Story of Stuff," http://www.storyofstuff.com/.

supply chain. Markham must continue efforts to "close the loop" of material consumption by reusing materials and addressing the consumption levels and types of goods that produce excessive waste.

How do we measure up?

Landfill Diversion

Indicator

Discarded material not sent to a landfill can be reused in the production of other products or reused as nutrients (compost) for growing food or other plants.

Performance

Markham diverted 69% of all solid waste from landfills in 2008—the highest diversion rate in York Region and the Greater Toronto Area. An audit revealed the green bin and blue box programs were not capturing all the materials they could; about 66% of waste sent to landfill could have gone in the blue box or green bin and 27% of waste could have been diverted through recycling depots and re-use programs.

Source: Town of Markham.

Waste & Materials Diverted from Landfill, 2008

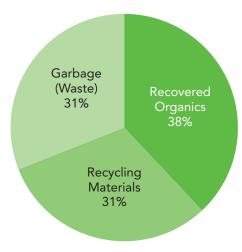


Figure 4.9

Waste Generation

Indicator

Humans are consumers and will always have a need to discard materials resulting from the use of goods and the consumption of food. However, we must reduce the total amount of waste that is produced.

Performance

In 2008, the amount of waste discarded was 75.61 kg per person.

Source: Town of Markham.

Taking Action

(For the full list of Materials Management recommendations, please see the Implementation Matrix in the Implementation Chapter).

Objective: Achieve zero material waste

Initial Recommendations:

Municipality

Markham can develop a procurement policy that includes requirements for closed-loop materials management and it can work to ensure that zero waste is produced in municipal facilities such as libraries, parks, community centres and fire facilities. Markham can also require that its service agreements for municipal services include sustainability provisions like required levels of energy efficiency, renewable energy generation, zero waste, reused or recycled materials and social objectives such as local employment targets. Working with the Province of Ontario, Markham can advocate for producer responsibility regulations for waste materials such as packaging.

Organizations and Businesses

Businesses and organizations can work together, along with Markham, to adopt strategies for zero waste. Local business partnerships that accept returned waste materials generated from consumer goods will require cooperation from the manufacturing sector to reduce and reuse consumer packaging and other waste. Partnerships that use the waste generated by one business as the fuel or needed materials for another provide waste diversion opportunities. New developments could possibly use alternative technologies for managing waste materials; for example, "pipe technology" collects waste from bins by way of an automated underground system.

Individuals and Community Volunteer Groups

Individuals and community groups can contribute to a culture of conservation and waste minimization by learning about these issues, using social networks to easily share information, resources and organize community action to reduce personal consumption. Community groups can assist with setting up local networks or depots for goods exchange such as lending libraries and swap meets.

Partnerships

Partnerships are essential to the promotion of materials management. Potential partners include:

- Community organizations (cultural groups, ratepayers' associations, etc.), to assist with ongoing waste management education
- Developers, to use reclaimed and recycled materials
- Manufacturers, to develop innovative ways to reduce waste that include reducing packaging and increasing product resilience
- Businesses, to make purchasing decisions that consider social and environmental impacts to reduce end waste

System Thinking

Priorities	Connections
Social Equity:	Materials and the raw resources they are made from must be conserved for future generations.
Identity and Culture:	Cultural practices that reuse materials and conserve resources can be learned by all.
Individual Health:	Waste products can build up in living systems, causing illness as toxins leach out or as concentrations become too high.
Shelter:	Homes and buildings are the places where the most waste and materials are consumed by individuals.
Food Security:	Materials used for food packaging and shipping over large distances is lessened when food is produced and consumed locally.
Access and Mobility:	Mobility devices (cars, bikes, wheelchairs) must be built durably and can be continually repaired or refurbished to keep materials in use.
Education and Skills:	Waste capture systems must be properly used to maximize waste diversion from landfills.
Economic Vibrancy:	Maximizing the use of materials reduces the input costs of goods production.
Materials Management:	N/A
Water Efficiency:	Efficient use of materials will conserve water used in manufacturing processes.
Ecosystem Integrity:	Materials production and waste have negative effects on ecosystems.
Energy and Climate:	Reusing materials requires less energy than recycling and far less energy than new production and resource extraction.



Water Efficiency

Promote Conservation and Minimize Waste

Definition

This priority refers to all water—whether in the natural hydrological system or our human-made water systems. The hydrological system includes groundwater, streams, rivers, lakes, ponds and wetlands that are moving by the physical processes of evaporation, condensation, precipitation, infiltration, runoff and subsurface flow.⁴³ The human-made water system includes potable (drinkable) water, waste water and stormwater and water collection, treatment, storage and distribution.⁴⁴

Global Context

Globally, water is plentiful. It covers nearly three-quarters of the earth's surface. Oceans make up 97% of all surface water and glaciers and polar ice caps make up 2.4%. Fresh water comes from rivers, lakes and ponds, making up only 0.6% of surface water; this is the water most accessible for human use with the least treatment required. Water is not equitably distributed around the world and some nations have great difficulty accessing safe,

⁴³ Wikipedia, "Hydrology," http://en.wikipedia.org/wiki/Hydrology.

⁴⁴ Wikipedia, "Water Supply Network," http://en.wikipedia.org/wiki/Water_supply_network.

⁴⁵ Wikipedia, "Hydrology."

potable water.⁴⁶ Canada holds up to 20% of the world's fresh water.⁴⁷ But Canadians are also the second highest consumers of water in the world, with each of us using on average 350 litres of water a day.⁴⁸

Urban development has increased the localized demand for potable water, generating polluted waste water and stormwater runoff from sanitary uses and impermeable built surfaces (roads, parking lots, and roofs). This polluted water requires treatment and management to prevent contamination or flooding, both of which have financial and energy implications. It is also anticipated that climate change will alter water resources, potentially reducing their quality, quantity and our access to them. More energy will be needed to purify water of lower quality and to pump water from possibly greater depths or distances. Using more energy (depending on the energy source) could lead to additional greenhouse gas emissions.⁴⁹

Local Context

Water is especially important in Markham because the community relies almost exclusively on a water supply and water treatment from outside its municipal borders; Markham depends on York Region and the City of Toronto for potable water that comes from the Great Lakes. Reducing the demand for water and associated water treatment is critical to ensure a long-term water supply and to ensure that local streams supply Markham with clean and healthy water. Water management in Markham is influenced by how neighbourhoods and buildings are designed, how infrastructure is designed and paid for and by the decisions residents and businesses make about their water use.

⁴⁶ Marc de Villiers, "Water: The Fate of Our Most Precious Resource," (New York: Houghton Mifflin, 2000).

⁴⁷ CBC, "Selling Canada's Water," http://www.cbc.ca/news/background/water/.

⁴⁸ CBC, "Selling Canada's Water."

⁴⁹ Gwenth M. Thirlwell, et. al., "Energy-Water Nexus: Energy Use in the Municipal, Industrial, and Agricultural Water Sectors," http://www.policyresearch.gc.ca/doclib/Thirlwell_energy_water_nexus.pdf.

How do we measure up?

Water Consumption

Indicator

Understanding our daily water consumption and waste water generation per person allows comparison to other jurisdictions and the development of strategies to reduce our use.

Performance

Markham residents consume 380 litres of water per person every day. Of this potable water consumption, all but 40 litres per person is waste water.

Source: Regional Municipality of York, Unit Rates, Water and Wastewater Master Plan Update, May 2008.

12.1 Water Consumption

Source: Reference: Regional Municipality of York Unit Rates Water and Wastewater Master Plan Update, May 2008, Genivar Ontario Inc. and XCG Consultants Ltd., pgs. 9 and 20.

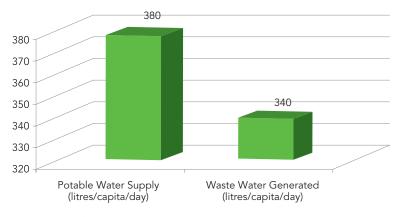


Figure 4.10

Cost of Water

Indicator

Forthcoming

Performance

Source: Forthcoming

Taking Action

(For the full list of Water Efficiency recommendations, please see the Implementation Matrix in the Implementation Chapter).

Objective: Develop a water systems plan that integrates all water functions

Initial Recommendations:

Municipality

Markham can efficiently manage water resources by supporting a networked water system where potable water is used for appropriate purposes and waste water is captured, treated and reused. Potable water sources must be protected to continue to supply Markham with water and a watershed-based approach will assist Markham to manage competing land uses and resource values while prioritizing water quality and supply. Markham can use stormwater management strategies and flood control measures that mimic natural hydrological systems to minimize infrastructure costs and reduce the impact on natural waterways while maintaining efficiency and public safety. The long-term financial sustainability of water infrastructure (and related energy infrastructure for water servicing) can be supported with metered water rates.

Organizations and Businesses

Organizations and businesses can promote and support water-efficient business practices, particularly in the processing and manufacturing sectors. This will contribute to ecological health as well as reduce business costs for energy and water.

Individuals and Community Volunteer Groups

Individuals can use potable water sparingly to meet appropriate needs. Community groups can help to educate residents, businesses and visitors to understand water as a vital resource.

Partnerships

Partnerships are essential to addressing water efficiency. Potential partners include:

- York Region and the City of Toronto, to provide potable water and the Water for Tomorrow program
- Toronto and Region Conservation Authority and Rouge Park, to advocate for the natural water systems in the community
- Developers, to offer creative methods for neighbourhoods to move toward water neutrality (no net consumption of water)
- Businesses, to find partnerships where the waste water for one business may be a resource for another business

System Thinking

Priorities	Connections
Social Equity:	All people need access to drinking water for daily survival.
Identity and Culture:	A culture of conservation can be fostered with education and outreach on water issues.
Individual Health:	Health requires clean, safe water for drinking, food preparation and personal hygiene.
Shelter:	Buildings and other structures, including roads and driveways, create surfaces that water cannot infiltrate, requiring stormwater infrastructure to manage surface runoff.
Food Security:	A lack of water in other parts of the world will intensify food security issues locally.
Access and Mobility:	Infrastructure that removes rain and snow from roads and sidewalks can be used to capture and treat these forms of water for reuse.
Education and Skills:	Education on water issues and conservation practices will reduce water consumption.
Economic Vibrancy:	The lack of local water sources offers an opportunity to develop skills, enterprise, and technologies to help Markham become water independent.
Materials Management:	Resource extraction, production and recycling use large amounts of water.
Water Efficiency:	N/A
Ecosystem Integrity:	A green infrastructure approach to stormwater management will help to restore natural water systems.
Energy and Climate:	Climate change will result in significant changes in precipitation and possibly water quality issues.



Ecosystem Integrity

Protect, Restore, and Enhance Biodiversity

Definition

An ecosystem is a biological system consisting of living organisms and the non-living components that interact with them such as air, soil, water and sunlight.⁵⁰ Through biodiversity and the benefits it provides, ecosystems are the fundamental units for supporting life on the earth.⁵¹ Ecosystem services are the foundation for the natural processes of climate, water and air quality regulation, for the provision of food and resources, for cycling nutrients and providing raw resources and for our enjoyment of the natural world.

Global Context

There are severe pressures on the health of the global ecosystem, including resource demands, climate change and loss of biodiversity. Natural ecosystems are being stripped of raw materials as well as being rapidly converted to other uses. For example, forest cover in the last decade has decreased by an average of 13 million hectares per year, with the largest

⁵⁰ Neil A. Campbell et. al., "Biology Concepts and Connections Sixth Edition," (Benjamin Cummings, 2008), page 2, 3 and G-9.

⁵¹ Millennium Assessment, "Ecosystems and Human Health: Biodiversity Synthesis," http://www.millenniumassessment.org/documents/document.354.aspx.pdf.

losses in South America and Africa.⁵² The loss of forests has been driven by population and consumption growth, including the increasing trade in food and agricultural products, growing demand for forest products, expansion of the built environment and climate change.⁵³ The United Nations reports that since 1970 wildlife populations have been reduced by 30%, the area of mangrove forests and sea grasses by 20% and the coverage of living corals by 40%.⁵⁴

Canada is the steward of many globally important ecosystems, including 350 million hectares of forest that make up 60% of the Canadian landscape. Boreal forest accounts for 70% of all of Canada's forest areas. Freshwater wetlands make up 16% of the landscape, representing about a quarter of the world's remaining wetland area. These natural ecosystems offer unique habitat for plants and animals as well as for humans. Ecosystem management, conservation and restoration will help to mitigate the effects of climate change and to protect the valuable benefits ecosystem services provide to society.

Local Context

Markham can promote ecosystem integrity by integrating ecosystem features throughout rural and urban areas of the community. Human settlement in the Markham area over the past couple of centuries has changed the ecosystem,

⁵² United Nations Environment Program, "UNEP Year Book: Emerging Issues in Our Global Environment 2011," http://www.unep.org/yearbook/2011/pdfs/UNEP_YEARBOOK_Fullreport.pdf, 47-8.

⁵³ United Nations Environment Program, "UNEP Year Book: Emerging Issues in Our Global Environment 2011," 47-8.

⁵⁴ United Nations News Centre, "UN-Backed Study Reveals Rapid Biodiversity Loss Despite Pledge to Curb the Decline," http://www.un.org/apps/news/story.asp?Newsl D=34557&Cr=biodiversity&Cr1=.

⁵⁵ Government of Canada et. al., "Canadian Biodiversity: Ecosystem Status and Trends 2010," http://www.biodivcanada.ca/A519F000-8427-4F8C-9521-8A95AE287753/EN_CanadianBiodiversity_FULL.pdf.

⁵⁶ United Nations Environment Program, "Role of Ecosystems in Developing a Sustainable 'Green Economy' UNEP Policy Series 2-2010".

inhibiting its ability to perform ecosystem services that benefit humans and support the natural world. Prior to human settlement Markham would have been mostly forested. However, much of this landscape was altered to support agriculture, initially by First Nations and later by European settlers. Subsequently, Markham underwent significant urbanization and now 46% of Markham is characterized by urban development.⁵⁷

Markham is strategically located as the centre of a regional system of ecological nodes and corridors. This includes Rouge Park, North America's largest park of undisturbed wilderness, which extends into southeast Markham. The northernmost tip of Markham includes a section of the Oak Ridges Moraine, which is a provincially significant landform known for the important function it serves for groundwater recharge and as the source of the major watercourses that flow south to Lake Ontario. These watercourses include the Rouge and Little Rouge rivers, as well as Berczy and Bruce creeks. Other watercourses in Markham include Petticoat Creek and German Mills Creek, which also have the Oak Ridges Moraine as their headwaters.⁵⁸

How do we measure up?

Naturalness

Indicator

Naturalness reflects the extent and quality of the vegetated landscape. All vegetated areas (forests, woodlots, meadows, wetlands, lakes, ponds, rivers, agricultural areas, playing fields, parks and developed urban areas) are identified and monitored over time to ensure there is minimal loss of vegetation.

Performance

Areas of Markham that are semi-natural to completely natural cover 13%; areas with vegetation (cultivated, altered, or manicured) cover 41%; built areas cover 46%.

⁵⁷ Town of Markham, "Environmental Policy Review & Consolidation."

⁵⁸ Town of Markham, "Environmental Policy Review & Consolidation."

Source: Town of Markham Spatial Data.

Markham Naturalness by Type

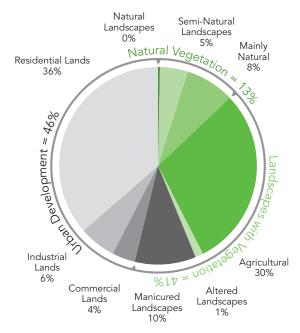


Figure 4.11

Markham Naturalness by Location



Figure 4.12

Markham Natural Heritage Network

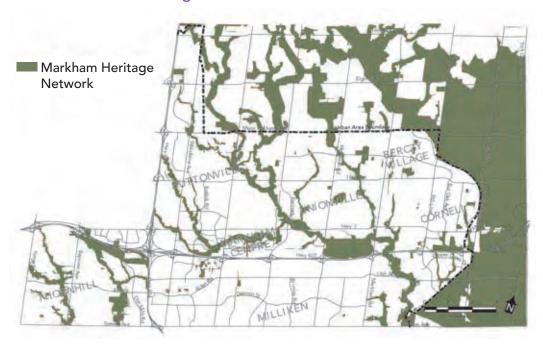


Figure 4.13

Ecosystem Network

Indicator

Networked natural habitats and ecosystems maintain biodiversity and a healthy environment for the benefit of all living things. Hubs and corridors are essential for a healthy local environment and sustained biodiversity.

Performance

Markham's Natural Heritage Network identifies:

- A connected natural heritage system
- \bullet Protected woodlands, wetlands and valley lands
- Enhancement of core areas for biodiversity
- East-west ecological corridor enhancement

Source: Town of Markham Spatial Data.

Effective Impervious Area (EIA)

Indicator

Local streams require a healthy base flow of cold water to ensure they can sustain animals and plants. Where urban development occurs, water that

would have filtered through the ground to recharge streams is hindered

by impervious surfaces such as roofs and roads. This runoff water requires

infrastructure to capture and treat it.

Performance

This indicator has not been measured for this reporting period. There are

no known databases recording this information in Markham or York Region.

The greater the EIA, the greater the area of land that will not allow water

to infiltrate. This reduces the chance for precipitation to infiltrate into soils

and recharge groundwater and stream base flows.

Source: Forthcoming.

Urban Canopy

Indicator

Urban forests provide significant environmental services such as air quality improvements, uptake and storage of carbon dioxide, erosion control,

water "recycling" (through capture and evaporation) and stormwater management (by allowing water to infiltrate the ground at tree roots). Trees

are an important aspect of Markham's green infrastructure system.

Performance

This indicator has not been measured for this reporting period. There are

no known databases recording this information in Markham or York Region.

Markham, York Region and other partners are completing an urban forest assessment (the UFORE Project) which will quantify and qualify Markham's

urban canopy.

Source: Forthcoming.

Taking Action

(For the full list of Ecosystem Integrity recommendations, please see the Implementation Matrix in the Implementation Chapter).

Objective: Increase biodiversity

Initial Recommendations:

Municipality

Markham can implement landscaping standards for public and private development that include native plants for habitat and are informed by green building rating programs, bird-friendly guidelines and the Local Food Strategy. Markham can actively acquire lands that enhance or connect wildlife habitat within urban and rural areas and can support habitat enhancement with park planning, maintenance and management of all new and existing landscaped areas.

Organizations and Businesses

Organizations and businesses that own or manage buildings can integrate green roofs and green spaces on or in buildings to provide wildlife habitat and green infrastructure and can establish a dark sky policy to eliminate exterior lights at night. Farms can support biodiversity with the conservation of natural areas between productive areas, on unproductive lands and can use methods to minimize ecosystem damage.

Individuals and Community Volunteer Groups

Individuals and community groups can identify and steward vacant land to provide flexible open space for recreation, gardening and food growing, or wildlife habitat. Landowners can plant native species in yards and common areas.

Objective: Reach 30% tree canopy and vegetation coverage Town-wide

Initial Recommendations:

Municipality

Markham can develop, promote and maintain an Urban Forest Strategy as part of the Trees for Tomorrow tree planting program, contributing to habitat enhancement, climate change mitigation and other ecological services. Markham can also focus on edible landscapes on both public and private lands by integrating food growing into traditional landscaping practices, working with York Region and other partners to incorporate and implement the Local Food Strategy with other landscape guidelines.

Organizations and Businesses

Opportunities for businesses include harvesting end-of-life tree materials as raw material for manufacture, biofuel or for landscaping compost or fill. There is also the opportunity to meet the needs of Markham and residents with a native tree and plant nursery.

Individuals and Community Volunteer Groups

Individuals and community groups can assist landowners to plant trees, food plants and native plant species. Groups can also provide education to landowners to care for and manage their trees.

Objective: Develop and support wildlife habitat

Initial Recommendations:

Municipality

Markham can preserve natural green spaces and agricultural land by defining a physical urban-rural boundary and can protect and enhance the biodiversity of existing wildlife habitat. Developing an interconnected Natural Heritage Network will connect existing green spaces and help to ensure they are of sufficient quality and size to support wildlife. Markham can also develop a community emergency management strategy that includes responsibilities for wildlife, livestock and domestic pets.

Organizations and Businesses

Organizations and businesses can assist Markham to restore the watersheds and sub-watersheds of the Don and Rouge rivers by naturalizing streams and habitat areas that have been built over. They can also work with Markham to develop a local wildlife refuge, shelter and rehabilitation centre.

Individuals and Community Volunteer Groups

Individuals and community groups can work to establish a wildlife stewardship program and continue participating in re-naturalization initiatives like Trees for Tomorrow.

Partnerships

Partnerships are essential to the promotion of ecosystem integrity. Potential partners include:

- Toronto and Region Conservation Authority and Rouge Park, for ongoing rural and urban stewardship of watersheds and natural areas
- Trees for Tomorrow partners, (Evergreen, Friends of the Rouge, others), to conduct public plantings
- Developers, to design more ecologically friendly neighbourhoods and buildings that allow for ecosystem services to be enhanced

System Thinking

Priorities	Connections
Social Equity:	Unlimited access to parks and natural areas provides landscapes for all residents to enjoy.
Identity and Culture:	Parks and natural areas, including heritage landscapes, help reinforce cultural identity as they are often the setting for social and cultural gatherings.
Individual Health:	Vegetation filters pollutants and sediments to keep water and air clean and stores carbon that would otherwise enter the atmosphere as a greenhouse gas.
Shelter:	Residential land areas require outdoor green spaces adjacent to buildings to enhance quality of life.
Food Security:	Closed-loop agricultural systems using organic methods keep soils and natural systems healthy for continued food growing.
Access and Mobility:	Interconnected urban trail networks in natural areas facilitate easy passage and an enjoyable outdoor experience.
Education and Skills:	Wild and naturalized areas provide opportunities for outdoor classrooms.
Economic Vibrancy:	Natural areas can benefit the local economy by attracting visitors, tourists, and recreation activity.
Materials Management:	Reusing materials reduces resource extraction harmful to local and global ecosystems.
Water Efficiency:	Enhancement of natural areas allows for stormwater infiltration and supports healthy stream environments and reduced risk from flood.
Ecosystem Integrity:	N/A
Energy and Climate:	Trees and other vegetation help to reduce urban heatisland effects, lowering overall energy use and helping to mitigate climate change.



Energy and Climate

Carbon Neutral, Responsible and Resilient

Definition

Climate change describes changes to weather patterns caused by the warming of the earth. It is caused by increased levels of carbon dioxide and other greenhouse gases (GHGs) in the atmosphere, mostly linked to human activity. A 2007 Assessment Report by the United Nations Intergovernmental Panel on Climate Change found that global weather patterns have become more extreme with more frequent and more intense rainfall events, more intense heat waves and prolonged droughts.⁵⁹ Energy generation and consumption is one of the sources of human-made GHGs. Concerns are rising about future energy supply; as demand for the finite amount of fossil fuels increases, the cost of energy is also anticipated to increase.

Global Context

Climate change is happening on a global scale and some of the most dramatic impacts will be felt on coastal countries, Arctic and Antarctic areas and countries that are already experiencing social, economic or environmental strains.⁶⁰ Fossil fuels are traded globally and their demand in

⁵⁹ IPCC, "Climate Change 2007 - The Physical Science Basis" (Cambridge: Cambridge University press, 2007), http://www.ipcc.ch/publications_and_data/publications_ipcc_fourth_assessment_report_wg1_report_the_physical_science_basis.htm.

⁶⁰ IPCC, "Climate Change 2007 - The Physical Science Basis."

rapidly industrializing countries affects the cost and supply of fuels available in Canada. Energy experts note that we have already experienced a North American peak in natural gas production and that the world can expect a global peak in oil production by 2040.61 The "peak" refers to the point at which humans have consumed the most accessible known fossil fuel reserves. This is considered the turning point at which production will go into irreversible decline, leading to oil shortages and higher prices.

Canada has the highest energy consumption per person, and nearly the highest production of GHGs per person,⁶² yet Canada has the potential to produce more of its energy with renewable resources. The high demand for energy has resulted in greater exploration and use of renewable energy sources such as wind, solar and hydro.

Local Context

As a community dependent on fossil fuels for energy to fuel our vehicles, buses and trucks and to heat our homes and water, Markham is contributing to global climate change and is vulnerable to unstable fuel prices. Markham is expected to experience more severe weather patterns as a result of climate change but actions to prevent or reduce the impacts of severe weather events can help to protect the well-being of the entire community. Communities have significant control over local land use, transportation patterns, building energy use and solid waste disposal, which are all significant contributors to greenhouse gas emissions. Reducing GHGs and other air pollutants by reducing fossil fuel consumption and adopting renewable energy is part of a climate change mitigation strategy. Designing communities for anticipated climatic variability will also make

⁶¹ United States Government Accountability Office, Report to Congressional Requesters, "CRUDE OIL: Uncertainty about Future Oil Supply Makes It Important to Develop a Strategy for Addressing a Peak and Decline in Oil Production," http://www.gao.gov/new.items/d07283.pdf.

⁶² Free Range Energy Beyond Oil Project, "Putting Consumption into Perspective," (Version 2, October 2008), http://www.fraw.org.uk/publications/e-series/e03/e03-energy_in_the_uk.html.

the community more resilient by providing a flexible platform for adapting to changing conditions.

In Ontario, the Green Energy and Green Economy Act is a globally recognized initiative to harness the potential of renewable energy. Markham can address climate change and energy issues while also positioning itself as a leader in energy conservation and renewable energy. Markham has a number of investments and initiatives underway to support this leadership role.

How do we measure up?

Emissions by Sector

Indicator

Understanding the amount of emissions contributed by each sector allows for the development of targeted mitigation strategies.

Performance

Housing and transportation account for nearly three-quarters of GHG emissions, offering the largest opportunity for reduction strategies. Transportation emissions are expected to lessen significantly as a culture of walking, cycling and transit usage develops.

Source: Town of Markham Greenhouse Gas Emissions Inventory and Local Action Plan for Emission Reductions, Final Report Oct. 6, 2008, ICLEI Canada, 17.

Markham Greenhouse Gas Emissions by Source

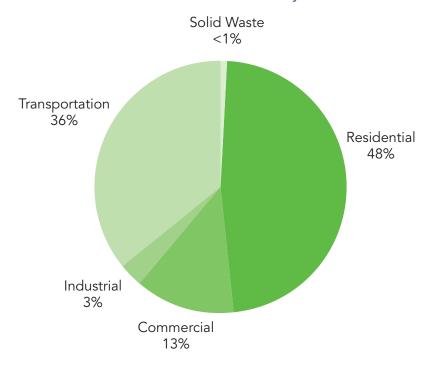


Figure 4.14

Sector	GHGs (tonnes)	GHGs (%)
Residential	1,054,980	48%
Commercial	300,818	13%
Industrial	68,543	3%
Transportation	811,375	36%
Solid Waste	5,356	0%
Total	2,241,070	100%

Figure 4.15

Energy Consumption by Fuel Source

Indicator

Understanding the greenhouse gas emissions from each type of energy source allows for the development of effective mitigation strategies.

Performance

Gasoline for transportation uses in addition to natural gas for space and water heating and industrial processes account for nearly 70% of Markham's

emissions. Gasoline consumption is expected to lessen dramatically as the use of private vehicles declines. Natural gas consumption will decline as buildings become more efficient, are connected to Markham District Energy and as renewable heat sources are developed.

Source: Town of Markham Greenhouse Gas Emissions Inventory and Local Action Plan for Emission Reductions, Final Report Oct. 6, 2008, ICLEI Canada, 18.

Energy Use by Fuel Type

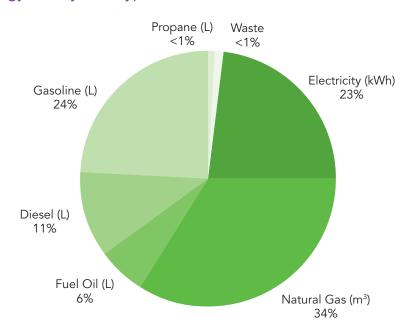


Figure 4.16

Energy Type	Total Use	GHGs (tonnes)	GHGs (%)
Electricity (kWh)	1,965,962,000	519,010	23%
Natural Gas (m³)	413,643,910	777,680	35%
Fuel Oil (L)	45,104,870	127,650	6%
Diesel (L)	92,287,120	252,000	11%
Gasoline (L)	234,251,200	553,280	25%
Propane (L)	3,986,880	6,100	<1%
Waste	-	5,360	<1%
Total		2,241,070	100%

Figure 4.17

Dollars Spent on Energy

Indicator

Current energy prices are anticipated to rise as traditional fuel sources become scarcer and more difficult to extract. For a community as large as Markham, the price could be as high as \$330 billion dollars annually (if 150,000 households each spend \$2,400 annually on energy). Understanding total energy costs facilitates the development of business cases needed for developing localized energy production.

Performance

Forthcoming.

Energy Production by Fuel Source

Indicator

Tracking fuel sources is important for understanding progress toward achieving Markham's goal of carbon neutrality. The Ontario Green Energy and Green Economy Act will accelerate the transition from fossil fuel production to green energy.

Performance

Forthcoming.

Dollars Earned from Energy Production

Indicator

Local energy production results in greater profits. Maximizing this potential will be key to local economic development and energy security.

Performance

Forthcoming.

Inventory of Vulnerabilities Associated with Changing Climate

Indicator

Understanding local vulnerabilities to a changing climate and the potential impacts on the local economy, residents and the environment is critical to mitigate and adapt to this impact.

Performance

An inventory of anticipated climate change impacts is listed in Appendix B. Vulnerability assessments are qualitative.

Source: From Impacts to Adaptation: Canada in a Changing Climate, 2007. Natural Resources Canada.

Taking Action

(For the full list of Energy and Climate recommendations, please see the Implementation Matrix.)

Objective: Net zero energy, water, waste and emissions by 2050

Initial Recommendations:

Municipality

Markham can provide leadership on climate change by implementing the Greenprint, which serves as the Climate Action Plan, and by developing an Energy Decent Strategy. Markham can proactively reduce greenhouse gas emissions from buildings, transportation, waste, and agriculture before the impacts of peak oil take effect. As well, local government can develop community-level mitigation strategies for reducing and managing waste, reducing and capturing greenhouse gases in carbon sinks (natural areas and organic agriculture), and recycling water to reuse "waste" water. Other areas of focus include alternative energy sources (solar panels on roofs, waste biofuel for use in district energy systems), adaptation strategies for natural and recreation areas (planting climate-adaptive forest species), preparing for invasive species and new disease vectors, and developing a community emergency management strategy for people, domestic animals, livestock, and wildlife.

Markham will work with local utility providers to develop reporting mechanisms for actual energy costs, supporting the business case for local, renewable energy projects. Local government can continue to support community outreach, education, and understanding on climate change, as well as encourage climate change research and appropriate urban development. It will look for strategies that make connections and increase efficiencies across other Sustainability Priorities to maximize community resilience.

Markham developed the Greenprint as a climate action plan to mitigate and adapt to climate change. Mitigation reduces greenhouse gas emission to limit the effects of climate change and adaptation will prepare Markham for expected climate changes including shorter wetter winters, longer drier summers and increased storm severity.

In 2007 Markham committed to participate in the Federation of Canadian Municipalities Partners for Climate Protection (PCP) initiative. The PCP has five milestones for climate change mitigation:

- 1. Creating a greenhouse gas emissions inventory and forecast
- 2. Setting an emissions reductions target
- 3. Developing a local action plan
- 4. Implementing the local action plan or a set of activities
- 5. Monitoring progress and reporting results

Milestone 1, the greenhouse gas emission inventory and forecast, is found in the ICLEI report "Markham Greenhouse Gas Emissions Inventory and Local Action Plan for Emission Reductions" not yet endorsed by Council. The initial findings of the report suggests over 80% of the community's 2001 greenhouse gas emissions came from their homes and transportation. For Markham's municipal operations, referred in the report as corporate emissions, 68% of GHG's came from municipal facilities in 2001.

Milestone 2, setting an emissions reductions target, is the Greenprint's goal of net zero energy, water, waste and emissions by 2050. The Greenprint's target supersedes the targets found in the ICLEI report.

Milestone 3, developing a local action plan, is achieved by the Greenprint, which meets PCP's requirements for public input, current, new and proposed actions, and implementation strategies. Many of the recommendations in the ICLEI report formed the basis for the Greenprint.

Milestone 4 and 5 can be achieved through the Greenprint's implementation, indicator tracking and reporting.

Markham's adaptation to climate change will be driven by the Greenprint's recommendations supplemented by the development of a climate change risk framework for all hard and soft assets and infrastructure that will include historical and predicted weather analysis, identification of high priority needs, risk assessments for a variety of scenarios based on weather analysis and time horizons, adaptation planning to mitigate identified risks, budgeting, design, implementation, follow-up evaluation, and monitoring.

Organizations and Businesses

Organizations and businesses can seek opportunities to reduce air, water and land pollution from transportation, buildings and industry. Resource-based businesses can identify energy generation opportunities and water conservation strategies, as well as opportunities to reduce emissions and sequester carbon. On their property, organizations and businesses can improve stormwater and waste water quality and reduce the quantity released to streams by installing bioswales, green roofs and fewer impermeable surfaces.

Individuals and Community Volunteer Groups

Individuals and community groups can support and participate in opportunities to reduce, reuse and recycle materials and to become more self-sufficient. Community resiliency can be enhanced with individual and

group actions to share knowledge and learn new skills and with participation in a local economy featuring the local production and distribution of goods, food and services.

Partnerships

Partnerships are essential to success in addressing climate and energy. Potential partners include:

- Developers, to design new communities and retrofit existing communities
- Businesses, to provide innovative products and services that reduce energy use and generate renewable energy
- PowerStream (electricity distribution company), MDEI (Markham District Energy Inc.) and other energy producers and distributors, to provide leadership and use Markham as a demonstration site for new technologies

System Thinking

Priorities	Connections
Social Equity:	Energy must be managed to equitably supply every resident.
Identity and Culture:	The perception of unlimited, cheap energy has created a culture structured around the consumption of fossil fuels.
Individual Health:	Emissions and particulates from the use of fossil fuels affects human health, increasing hospital visits and taxpayer-funded health costs.
Shelter:	Retrofits to existing buildings offer the single largest energy efficiency and conservation opportunity.
Food Security:	Growing food, processing, transportation, retailing and meal preparation require energy.
Access and Mobility:	Transportation, particularly the use of private vehicles and a reliance on fossil fuels, produces a large percentage of GHG emissions.
Education and Skills:	Energy pressures and climate change impacts create the opportunity for skills development needed to implement innovative and technical resilience strategies.
Economic Vibrancy:	Local and renewable energy production contributes to economic stability with sustainable jobs and investment.
Materials Management:	Energy is required to manage materials, whether raw resource extraction, recycling and manufacture or disposal.
Water Efficiency:	Increasing water and energy efficiency will have great effect as each resource is used in processes to produce the other.
Ecosystem Integrity:	The construction and operation of traditional energy generating systems often disrupt local ecosystems through normal operation or disaster.
Energy and Climate:	N/A



Implementation

Implementation of the Greenprint will be considered in three time horizons: the short term, medium term and long term. In the short term, a focus on education, engagement and awareness is emphasized. The medium-term focus is on implementing projects. The long-term focus sees Markham approaching the sustainability vision identified within the Greenprint. The following paragraphs describe these time frames in greater detail from the perspective of what it will be like to experience each stage.

Foundation for Success: Short-Term Focus (2010–2015)

This is a period of developing strong support within the community and with all levels of government for positive, sustainable change. Engagement, education and the creation of deep awareness are key strategies for building support for bold, innovative initiatives and occasionally some difficult choices. Within the Civic Centre, staff members are busy bringing all plans, bylaws, operations and programs into alignment with the community's Sustainability Priorities and recommendations. This is a multi-year undertaking that is strategic and coordinated. Key staff members, some of them new, are empowered to lead cross-departmental initiatives and budgets are allocated to ensure success.

During this period, progress is made by large jumps instead of small increments. New neighbourhoods, such as Markham Centre, Langstaff, and others create opportunities for accelerating social innovation and sustainable technologies. New housing models, adaptable and smart infrastructure systems, and different approaches for creating "community" are explored. In all of this, the Sustainability Office is busy encouraging staff and community champions, establishing partnerships, launching pilot

projects, all while active learning and adaptive management are taking place. The Sustainability Office is also busy monitoring and reporting on progress with the community and Council and offering support with research on best practices.

Traction and Innovation: Medium-Term Focus (2015–2025)

This is a period where many projects are actively underway or are completed. Community members not only see what is meant by "sustainability," but they experience all the direct and indirect benefits. Communities like Markham Centre, Langstaff and others bring life to the term "complete neighbourhood." This creates a growing desire for Markham's existing neighbourhoods to regenerate, to modify their structure and built environment to allow for more sustainable lifestyles to take root.

Markham is a community that is confident in the choices it made. This same confidence allows for innovation to be accelerated. Within Markham, efforts and initiatives aimed at deeply integrating sustainable priorities into all governmental operations have been successful. The Sustainability Office is dismantled and a culture of deep sustainability has emerged with staff, with elected officials and with community members. Community sustainability performance is accelerating rapidly and Markham has emerged as a global leader in community sustainability.

Adaptive and Resilient: Long-Term Focus (2025+)

The community's sustained focus and hard work means that Markham is finally approaching its desired level of sustainability performance. Markham is carbon neutral, achieving high levels of social equity and its community members are healthy and prosperous. Markham's diversity is reflected in all levels of government and decisions are inclusive and meet the needs of all residents. Community members have unprecedented housing and mobility choice with access to world-class natural areas and active recreation. Jobs are plentiful and businesses are benefiting from access to a creative and diverse workforce. Global fossil fuel reserves are severely

depleted and old-timers reflect on what the local climate "used to be like when I was young," yet the community is resilient and adaptable to these and other global and local changes. Markham is operating as a healthy system and is now home to 500,000 people. The Markham community is a motivating force that is actively using its leadership ability to collaborate, create partnerships and try out new ideas. People from around the world visit Markham to experience "how it can be done" and leave inspired, ready to implement change.

It is possible that Markham's journey towards sustainability could unfold quite differently than the story outlined above. Regardless of how it unfolds, one thing is certain: without ambition and a vision for what Markham aims to become and a plan for how it intends to do so, achieving a sustainable future will never occur.

Governance Framework

As Council and staff work to develop, adopt and implement the Greenprint Sustainability Plan, it is imperative that the community is engaged and lends its full support to the implementation process. Without this championing of the plan, the Greenprint will remain an operational exercise for Markham rather than a community-wide experience. To ensure successful implementation of sustainability actions in the community, a meaningful Greenprint governance structure is needed. This structure must continue to improve and enhance governance of the plan over time as the community navigates its path to sustainability.

A governance structure that includes clear roles and responsibilities over the duration of the plan will provide a framework from which to engage community members and move the plan forward. Markham General Committee will coordinate the implementation of the Greenprint but collaboration and partnerships must be built to make the journey towards community sustainability fully evident in the community.

As implementation proceeds, Council committees and broader stakeholder working groups will be established to help ensure the community is able

to provide input over time. The committees and working groups will demonstrate a clear commitment to act co-operatively toward achieving the Greenprint vision and priorities and will be guided by principles of collaboration, open communication, integrity, innovation, inclusive engagement, responsibility, transparency and integration. Providing opportunities for community members to give their input into decisions will demonstrate an inclusive approach to community development. Community members' satisfaction with these input opportunities will be monitored; the calibre of a community engagement process affects the quality and sense of ownership over decisions that are made.

Committee and working group participation that is strong and enduring is essential to ensure that Markham and community:

- Have an in-depth understanding of community issues
- Identify the most valuable actions to pursue as a community within our given resources and capacities
- Have the ability to effectively implement the chosen actions to achieve results
- By working together, influence is optimized, better use is made of limited resources, trust is built among organizations and credibility grows within the community.

The role of the Greenprint within municipal decision making is that of an overarching, guiding document. It is a reference for Council committees as they make decisions about Markham's form and function. The Greenprint can inform Council as the latter reviews, coordinates, and approves the direction for the municipality. The Greenprint can be used to determine if decisions before Council are aligned with the greater sustainability vision for the municipality and it can also help Council determine if decisions can yield multiple benefits to multiple priorities. This will support the approval of key projects. The Greenprint will help to align all projects—whether staff-supported or community-based—with the sustainability vision, allowing project sponsors to yield multiple values from their investment. The plan also emphasizes a collaborative approach where decisions are vetted by

stakeholders and residents before being presented to Council. This open, inclusive process supports community capacity building and success.

Successfully implementing the Greenprint will require Markham's municipal government to be proactive. Integrating the Sustainability Priorities and actions will need to become part of everyday municipal process, and a culture of leadership must be created and supported. Progress must be monitored, measured, and reported.

With the knowledge that Markham's journey towards sustainability will be one of learning, change and innovation, the following strategic recommendations for implementing the Greenprint will guide efforts and initiatives.

Key Strategies for Successful Plan Implementation

Integrating Sustainability Priorities and Action with Regular Town Business

Departmental Sustainability Strategies

The Sustainability Office will work with each Town department to develop strategies for priority integration, and plans that identify and develop implementation actions to achieve sustainability goals.

Coordinated Project Management of Cross-Departmental Initiatives

Many initiatives will occur across departments. These are ideally suited for management by the Sustainability Office and strategically identified staff teams.

Champion Development

Community champions of sustainable change will be supported by Markham to take a leadership role in their jobs and in community initiatives.

In order to facilitate these actions the Sustainability Office will:

- Revise the Council report system to include a sustainability lens and Sustainability Office sign-off until a culture of sustainability is embedded in the organization
- Develop a sustainability checklist for Council to use to consider decisions

Creating a Culture of Innovation and Leadership

The Role of Pilot Projects

It is very important to learn by doing. Pilot projects will be encouraged as a standard practice to promote policy and operational change. Town staff and community members will work together to co-develop and monitor pilot projects. Successful pilot projects will be implemented as standard practice.

Corporate Leadership

Markham as a corporation will continue its leadership role in demonstrating successful sustainability initiatives. Markham will more proactively share lessons learned and work with community partners and business to navigate internal management and operational changes that lead to greater sustainability performance.

Partnerships and Leveraging

In acknowledgment that there are often jurisdictional and resourcing constraints, partnerships will be more aggressively pursued with all sectors to promote greater involvement and the maximum leveraging of resources. Markham will also play the role of partnership broker to ensure all available resources are working towards common sustainability objectives.

In order to facilitate these actions the Sustainability Office will:

- Create a reward and recognition initiative that celebrates the successes of Greenprint implementation and encourages collaboration, partnerships, and innovation
- Build capacity within individual commissions to achieve sustainability
- Provide strong leadership within and beyond local government

Monitoring, Measurement, and Reporting on Progress

Monitoring and Measurement

Markham commits to monitoring sustainability performance, using sustainability indicators and status updates on the implementation of sustainability strategies.

Goal Implementation Monitoring

Markham will develop implementation metrics that allow for reporting on the status of each goal or priority area. These metrics will be monitored and reported regularly.

In order to facilitate these actions the Sustainability Office will:

- Measure and report on indicators every two to five years
- Develop simple tools that will enable regular reporting on priority areas for all projects and initiatives; these tools will facilitate a common understanding of how the initiative is allowing Markham to achieve its desired sustainability performance

Sharing Responsibility and Activating the Community

Shared Governance

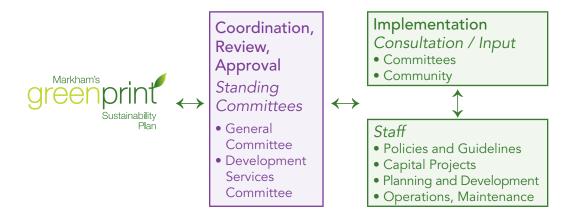
Fundamentally, Markham's sustainability journey will be one of learning, change and innovation. Acknowledging that change must be managed and that community support is critical to success, Markham intends to develop committees and stakeholder working groups that will play an early and ongoing role in ensuring that the community's sustainability vision is implemented. Markham will develop terms of reference for Task Forces and will require that they be representative of the community's diversity.

Community Engagement

Markham intends to take a co-creative and educational approach to ensure community support and ownership of the Greenprint for the necessary change to take place. Accordingly, Markham will develop a community engagement strategy that will ensure consistency in engagement approaches as well as meaningful community participation in all initiatives.

In order to facilitate these actions the Sustainability Office will:

- Work with other partners, such as Transition Town York Region, to establish an initial series of working groups
- Facilitate partnerships among governments, non-governmental organizations, institutions, and the business community to align common goals and objectives and to avoid duplication of services



Financial Framework

Although many decisions about services are made annually, it is important for Markham to ensure there is adequate funding available over the long term. Because the Greenprint is a 50- to 100-year vision, it will be crucial to plan for its implementation. In order to do this, a coordinated effort with staff, residents, businesses and other partners is needed to determine Markham's long-term priorities.

The services provided by Markham (planning, parks and infrastructure, waste management, water distribution, etc.) are funded in several ways: tax dollars, development charges, assessment growth, investments, rate fees, and through partnerships with other levels of government including York Region, the Province of Ontario, and the Government of Canada. In addition, Markham has reserve funds to ensure that future projects can be funded.

Gas Tax Funding

The federal Gas Tax Fund currently provides every municipality in Canada with funding to support community sustainability. One of the criteria to ensure a municipality continues to receive Gas Tax funding is to develop a community sustainability plan. The Greenprint provides this, ensuring Markham is eligible for Gas Tax funding for the long term. The funding can be used to establish a capacity-building fund to help implement the Greenprint and inspire collaboration, partnerships and innovation.

Government Partners

Gas Tax funding will also provide important leverage to work with other levels of government to move the sustainability agenda forward in Markham. Markham was successful in receiving grant funding from the Federation of Canadian Municipalities' Green Municipal Fund for the creation of the Greenprint. These types of funding mechanisms will also play an important role in the implementation of the plan. It is difficult to predict what funding will

be available for community sustainability in 50 to 100 years; however, with the ongoing commitment of Council and the community, innovative and creative ideas will continue to ensure the Greenprint is successfully implemented.

Private Partners

Private partners have the potential to provide knowledge, skills, labour and finances that may not be available through Town staff and resources. Partners range from philanthropic individuals to organizations and businesses, each potentially providing services traditionally performed by Markham. The delivery of services can be contracted to private sector companies or Markham can set up the policy framework that allows private partners to finance, design, construct or operate projects. Private partners are delivering a public good while sharing the risk of project delivery with Markham. The financial circumstances of the municipality make private partnerships attractive for certain capital-intensive projects and costly operations.

Cost Sharing

Some of the creative ways to ensure the long-term success of the Greenprint could include creating a revolving fund and working with others to share services in order to be more effective and reduce redundancy. An example of this may be to start a car-share program with businesses in the municipality to reduce the dependency of staff on a municipal fleet or on private vehicles. Currently, Markham practices co-operative buying with York Region and has leveraged purchasing opportunities through the provincial government. These good practices can reduce costs for each organization and for their employees.

The same approach may be used with partnerships outside the municipality, where non-governmental organizations benefit from Markham's resources and services and vice versa. Other organizations (particularly smaller ones) may have services that are not as efficient or cost effective as they could be (e.g. marketing, research, payroll, computer maintenance). By coordinating with organizations that have core competencies in these areas, everyone could benefit from improved use of resources.

Report Card on Spending

In order to measure success and ensure the Greenprint implementation is coordinated and integrated, a report card on spending and outcomes would be beneficial on a five-year basis. This time frame will allow substantial implementation to occur per report period, but will allow for opportunities to change course and remain flexible if new funding or partnership opportunities present themselves.

Initial Recommendations for the Municipality:

- Establish a revolving fund to be used to implement the Greenprint
- Develop a collaborative and integrated approach for pursuing grants from different levels of government and nongovernmental, business and philanthropic organizations
- Leverage new financial tools and opportunities resulting from renewable energy production, energy and water conservation and carbon pricing
- Build collaborations and partnerships to create efficiencies around purchasing, financing and borrowing
- Partner with service delivery agencies to reduce duplication of services

Implementation Matrix

The initial recommendations of the Greenprint have been organized into a matrix. Each initial recommendation includes proposed timing, which will be finalized during the first phase of implementation. The initial recommendations are also summarized in Chapter 4: Sustainability Priorities under the "Taking Action" section for each of the twelve priorities. The matrix is shown on the following pages.

Individual Health

	RECOMMENDATIONS	PROI	PROPOSED TIMING	
	Objective: Promote & support physical and mental health of Markham citizens	2011-15	2015-25	2025+
1	Maintain access to all public facilities and programs for Markham citizens regardless of means or ability	X		
2	Adopt the World Health Organization's Age-Friendly Cities initiative	Х	Х	
3	Continue to build or complete accessible sidewalks, pathways, trails and bicycle networks that connect to all destinations	Х	Х	
4	Maintain sidewalks, pathways, trails and bicycle routes year round	Х	X	X
5	Identify locations for, and work toward, establishing water stations, washrooms, storage and locking for bicycles along sidewalks, pathways, trails, bicycle routes, transit stops, and in the public realm	X	Х	
6	Continue to design, retrofit, and build context appropriate streets focused on the needs and comfort of pedestrians, cyclists, and persons with disabilities	Х	Χ	
7	Develop strategies for building parks, playgrounds, connected pathways and bicycle routes ready for the first phase in new communities	Х	Х	
8	Develop and implement policies to ban smoking all at Markham municipal sites, such as parks and areas outside of municipal buildings (parking lots, etc.)	Х		
9	Continue to promote and enhance policies to restrict sales and marketing of high-calorie, low-nutrition foods and drinks from Markham public facilities	Х		
10	Build upon and enhance partnerships with school boards to continue using school facilities as community resources	Х		
11	Develop and deliver healthy eating and lifestyle curriculum and provide programs for those with mental health issues with Markham libraries, Community Centres and school boards	Х		

12	Create opportunities for growing food and establishing healing gardens in parks and appropriate municipal facilities	Х		
13	Develop a plan where community facilities act as heating or cooling centres during times of need	Х	Х	
14	Encourage school boards to design and promote safe routes to schools and walking school bus programs	Х		
15	Provide public with information about outreach programs for isolated residents	X		
16	Establish intergenerational programs that build bridges between and within various communities	X	Х	
17	Partner with community groups to support and monitor seniors living alone	Х		
18	Build on programs and partnerships to support those with mental health issues and increase community awareness of mental health	Х		

Social Equity

	RECOMMENDATIONS	PROPOSED TIMING		
	Objective: Reduce the impact of household poverty	2011-15	2015-25	2025+
19	Continue to work with the Region and Provincial/Federal governments to facilitate an affordable housing strategy		Х	
20	Continue to promote and enhance active transportation or access to public transit in all municipal facilities, parks and infrastructure	Х		
21	Support programs that allow seniors to continue living with family and within the family home for as long as possible	X	Χ	
22	Continue to support a range of accessible and affordable creative arts, cultural and heritage opportunities to residents and visitors	Х		
23	Reinforce Markham's commitment to creating compact and complete communities through the Official Plan and guidelines. Development should include work, live, play opportunities for all neighbourhoods	X	Х	

24	Coordinate social planning within Markham. Integrate social services not currently being delivered by the municipality with the Region and other service providers to deliver services within neighbourhoods	X		
25	Help create 10,000 new jobs, at all levels, in partnership with other organizations through local economic development activities specifically aimed at reducing poverty		Х	
26	Build on work with partners to create employment opportunities for unemployed, underemployed and low-income individuals who reside in Markham, including youth and the diverse populations	X	X	
27	Build on financing and other supports to establish new jobs and businesses in partnership with others		Х	
28	Establish places within schools, libraries and community centres where goods and services can be exchanged, reclaimed or recycled	Х		
29	Partner with others to support affordable and accessible child care throughout the community	Х	Х	
30	Promote and build on neighbourhood organizations responsible for fostering interaction, neighbourhood pride, empowering local decision-making, food growing, and local program and services delivery	X	X	

Social Equity

	RECOMMENDATIONS	PROPOSED TIMING		
	Objective: Greater resident involvement in community stewardship	2011-15	2015-25	2025+
31	Continue to recruit and support individuals that represent the Town's demographic diversity for Town committees	Χ		
32	Continue to nurture and create opportunities for volunteerism throughout the community	Χ		
33	Continue to develop a community engagement policy and use innovative methods that encourages the participation of all demographic groups	Х		

34	Work with partners to welcome, support and build programs and social networks for residents, including seniors, women, and minorities	X	
35	Work with partners to develop and deliver classes about how municipal government functions and how to get involved in making decisions	X	

Social Equity

	RECOMMENDATIONS	PROF	PROPOSED TIMING		
	Objective: Promote greater youth involvement in decision making and participation	2011-15	2015-25	2025+	
36	Continue and build on social media tools to communicate with youth	Х			
37	Build on the role of Mayor's Youth Task Force and develop opportunities for greater youth involvement and volunteerism in the political process, such as a shadow youth council or the provincial page program, where members of council and staff serve as mentors to engage youth in the political process	X			
38	Continue and build on opportunities to seek youth input in planning decisions and other decisions that shape the community	Х			
39	Continue to provide space and programs that cater to the needs of youth at community centres and the Civic Centre	X			
40	Examine the feasibility of supporting the campaigns of youth who want to serve in elected government but lack financial resources or networks		Χ		
41	Continue to engage at-risk youth with targeted services and opportunities, including volunteer opportunities and connecting youth with employers	Х			
42	Create mentorship opportunities for youth in Markham, including peer-to-peer and adult-to-youth	Х			
43	Encourage youth to celebrate the community and their neighbourhoods through the establishment of youth-driven committees, programs and initiatives	Х			

Education & Skills

	RECOMMENDATIONS	PROF	POSED TIM	1ING
	Objective: Facilitate life-long Learning & Skills Development	2011-15	2015-25	2025+
44	Build on partnerships with other organizations to attract, provide and promote accessible lifelong learning opportunities, including additional post-secondary opportunities		X	
45	Continue to integrate Seneca College Campus into Markham community by offering real world experience and partnerships	Х		
46	Support and promote community interactive learning opportunities through speaker series, conferences, post-secondary courses and community forums, both online and at local facilities	Χ		
47	Support access to language skills development to ensure barrier-free access to education, training and skills development	Х	Х	
48	Work with partners, including the Markham Library and the school boards, to develop and deliver a sustainability curriculum for residents and businesses, including re-skilling programs, learning about home and business energy, water efficiency, food growing, community event planning, and home businesses	X	X	

Identity & Culture

	RECOMMENDATIONS	PROPOSED TIMING		
	Objective: Promote and celebrate all that makes Markham great	2011-15	2015-25	2025+
49	Continue to promote and support a sustainable tourism strategy for Markham in partnership with York Region and others	X	Х	
50	Continue to implement Markham's Integrated Leisure Master Plan	X	Х	
51	Continue to build on and promote urban design and place making guidelines that reflects the community's heritage, natural setting and cultural diversity for all new Markham development	Х	Х	
52	Continue to build on and support a Public Art Policy that encourages public art in commercial and large residential projects including funding for public art in all Town new construction and retrofit projects	X		

53	Continue to build on and support festivals, community events and engagement exercises that aim to foster cross-cultural understanding and experiences	X		
54	Double the 2010 floor area of Markham cultural venues by 2030			Х
55	Continue to promote and capitalize on Markham's history, natural heritage and diversity for marketing and branding	X		
56	Continue to support a range of affordable, accessible, and meaningful creative arts and other cultural opportunities, that contribute to the local economy, to residents and visitor experience	X	Х	
57	Build on diverse programs and events that celebrate and explore those aspects of Markham that all cultures share (e.g. growing culturally diverse foods, food celebration, stories of settlement, music, etc.)	×		
58	Continue to encourage new residents to retain traditional arts and culture practices in community facilities	Х		

Food Security

	RECOMMENDATIONS	PROF	PROPOSED TIMING		
	Objective: Support education and engagement in the local food system	2011-15	2015-25	2025+	
59	Create an advisory group of representatives from many sectors of the food system to identify opportunities in Markham, educate the community, including youth, about healthy eating, food growing and waste reduction	X			
60	Continue to educate the community to avoid food waste and divert food from the waste stream, including promoting home and small-scale composting and/or large scale biofuel digestion	X	X		
61	Support training and education around soil health, food preparation, cooking, nutrition, ethical and environmental choices, food access, and growing at existing facilities or create new facilities (community kitchens, community food centres)	X			
62	Support training, jobs, mentorship and land-access opportunities for residents, including youth and immigrants who want to farm or work in the food industry		Х		

63	Assist gardeners and support farmers' markets and others in	X	
	sharing knowledge and resources through events, workshops		
	and resources		

Food Security

	RECOMMENDATIONS	PROPOSED TIMING		
	Objective: Significantly increase community food-producing opportunities	2011-15	2015-25	2025+
64	Establish requirements for community garden plots or other food growing opportunities for higher-density developments that meet the needs of residents	X		
65	Continue to promote and build on healthy eating and living opportunities by promoting local food, home-based food growing, farmers' markets, developing demonstration gardens and implementing food-growing educational programs at town facilities	X		
66	Set soil standards in new communities so that yards and boulevards are "garden-ready" and provide assistance to existing neighbourhoods to amend soil	Х		
67	Review all Town by-laws and policies to ensure the support of food production within the urban boundary	X		
68	Plan and implement community-based orchards as part of enhancements to the urban canopy		Х	
69	Continue and build on community gardens and other food- growing opportunities on town-owned land, private land and vacant land wherever possible	Х		
70	Foster a forum for residents to share available land and gardening knowledge	Х		

Food Security

RECOMMENDATIONS	PROPOSED TIMING		
Objective: Significantly increase the viability of local commercial food growing and processing	2011-15	2015-25	2025+

_				
71	Develop a Local Food Strategy and work with York Region and other partners to incorporate and implement it as part of the planning, design and development framework	X	Х	
72	Create an Energy Descent Food strategy, which speaks to the end of cheap food, to respond to peak oil effects upon the food system		Х	
73	Implement the recommendations from the adopted Agricultural Assessment Study, including ongoing consultation, advocating long-term leases, financial incentives, land-use policy, farm-friendly infrastructure, and innovative programs	×		
74	Promote existing and support further food events, including agri-tourism and farmers' markets, that focus on local, seasonal, and culturally diverse foods	X		
75	Continue to support and build on locally produced, seasonal, and sustainable foods at Town facilities and functions, and promote healthy vending in local schools and institutions	X		
76	Further incorporate the production and processing of local food into Markham's future economic plans		Х	
77	Establish small plot intensive (SPIN) farming and home-based food growing support networks that encourage residents to grow food or share their land for commercial food production		Х	
78	Encourage the availability of locally produced food grown using ecologically friendly methods at a price affordable to community members	X		
79	Consider the impact of climate change on agriculture in mitigation and adaptation studies and strategies	Х		
80	Work with other levels of government to promote and support on-farm food growing, processing and infrastructure	Х	Х	
81	Encourage local food processing to be highly water and energy efficient	Х		
82	Support roadside food sales at farms, farmers' markets, kiosks in high-traffic areas, local independent stores, and Community-Supported Agriculture (CSA) to increase opportunities for farmers to sell food locally	X		

83	Plan and promote the development of a food precinct as a	X	X	
	means for local food brokerage, vending, processing and			
	consumptions to create greater connections between local			
	farmers and their markets, including farmers' markets			

Energy & Climate

	RECOMMENDATIONS	PROF	PROPOSED TIMING		
	Objective: Net zero, Energy, Water, Waste and Emissions by 2050	2011-15	2015-25	2025+	
84	Create an Energy Descent Strategy to reduce greenhouse gas emissions from buildings, transportation, waste and agriculture	Х			
85	Reduce dependency on the potable water system by implementing dual and distributed water systems and cisterns to supply harvested rainwater and recycled waste water	Х			
86	Promote locally sourced durable building materials, including reclaimed and sustainably harvested materials and plentiful metals, that can be recycled	X			
87	Grow and install climate adaptive plant material	Х			
88	Prepare for new disease vectors and invasive species as Markham's climate warms	Х	Х		
89	Create, promote and maintain carbon sinks to capture greenhouse gas emissions by planting and protecting trees, increasing natural areas, open space and agriculture	X	X		
90	Align the Integrated Leisure Master Plan to respond to climate change threats	Х			
91	Build on community emergency management strategy to anticipate and respond to climate change-related events and natural disasters	X	Х		
92	Build on the Greenprint as the Climate Action Plan by developing an implementation plan for the Community (residents and businesses) and the Corporation of the Town of Markham focused on reducing Markham's green house gas emissions and preparing for climate change-related shocks and changes.	X	X	X	

93	Promote ongoing community outreach, education and understanding as well as climate change research and development in Markham	Х	Х	
94	Seek opportunities to reduce air, water and land pollution from transportation, buildings and industry	Х		
95	Identify energy and water conservation/generation and carbon reduction/sequestration opportunities based on geographic conditions	X		
96	Continue to treat storm and wastewater and control quantity and quality released to streams using best practices at sites, such as bioswales, green roofs and permeable surfaces	Х		
97	Support community opportunities for reducing, reusing and recycling materials	Х		

Materials Management

	RECOMMENDATIONS	PROPOSED TIMING		
	Objective: Achieve Zero Waste Material	2011-15	2015-25	2025+
98	Adapt procurement policy to include policies for closed-loop materials management	Х	Х	
99	Advocate with the Province of Ontario for extended producer responsibility regulations for waste materials	Х		
100	Ensure service agreements for municipal services include sustainability provisions such as requirements for energy efficiency, renewable energy generation, zero-waste management, reuse of recycled materials, and/or achieving social objectives such as local employment targets	X	X	
101	Ensure zero waste in Libraries, Parks, Community Centres, Fire and all other Markham facilities	Х		
102	Establish fees for collecting materials not readily recyclable at a rate commensurate with safe disposal cost	Х		
103	Develop alternative energy source, such as waste biofuels for Markham District Energy		Х	

104	Work with local businesses to adopt zero-waste strategies and encourage local business to accept waste materials generated by consumer goods purchased at the business	Х		
105	Leverage partnerships with other organizations to reduce supplier waste	Х	Х	
106	Create policies that achieve diversion opportunities for 'non-residential' waste such as commercial and small businesses, government operations and others	X	Х	
107	Consider alternative technologies for managing waste materials, such as "Pipe Technology" for large-scale new developments	Х		
108	Develop a culture of conservation and waste minimization—water, energy, materials, and other resources through education, social marketing, and access to real-time information	X		

Economic Vitality

	RECOMMENDATIONS	PROPOSED TIMING		
	Objective: Facilitate and Support Markham's existing businesses	2011-15	2015-25	2025+
109	Implement Markham 2020 Strategic Directions economic development plan	X		
110	Implement a buy local campaign for locally produced or packaged goods and services	Χ	Х	
111	Work with trade and commerce organizations to engage businesses to work together to identify local business growth	X		
112	Develop Eco-Business Districts that promote business networking and information sharing that aim to reduce reliance on fossil fuels, greenhouse gases, energy consumption (from buildings and transportation) from individual businesses or business parks		X	
113	Support and encourage businesses that emphasize employee work-life balance, healthy lifestyles, and active mobility	Х		

114	Continue to promote and build on economic development	X		l
	opportunities and business mentorship programs for			l
	Markham's youth, underemployed and new Canadians to			l
	provide workplace skills and experience in professional work			l
	environments			l
				L

Economic Vitality

	RECOMMENDATIONS	PROPOSED TIMING		
	Objective: Promote green business development and business greening strategies of existing and new employers	2011-15	2015-25	2025+
115	Adopt the United Nations definition of and specifically target "green jobs"	Х	Х	
116	Work with partners to create a demand for local employment in the green energy sector, eco-tourism and local food production and processing by developing purchase agreements - amend purchasing by-laws as necessary	X	X	
117	Promote viable local food businesses and services and support businesses that contribute to local food growing.	Х		
118	Target 25,000 green jobs as part of Markham's Vision 2020		Х	
119	Work with industry to develop a Markham-based centre of excellence serving the green, social and creative sectors	Х	Х	
120	Continue to create and build on "new economy" incubators and mentorship opportunities for new businesses	Х	Х	
121	Create demand for local employment in sectors that rely on local resources and that improve resilience, such as agri- tourism, canning, preserving, cooking or baking, home and clothing repair	X		
123	Continue to promote employment activities within areas that are served by higher-order transit	Х	Х	
124	Create the conditions that support market-viable businesses within walking distance of residential land uses through land use controls	Х	Х	
125	Support work-from-home businesses	X	Х	

Encourage re-skilling in order to ensure the ongoing evolution 126 Χ of a low carbon economy

Access & Mobility

	RECOMMENDATIONS	PROF	PROPOSED TIMING		
	Objective: Create a culture of walking, cycling, and transit usage	2011-15	2015-25	2025+	
127	Create the regulatory framework for focusing redevelopment and new development around pedestrian needs	Х	Х		
128	Increase funding and continue to build on partnerships with schools and employers to implement transportation demand management initiatives to reduce automobile trips	X	X		
129	Support the implementation of pricing policies, such as toll roads and congestion fees, that encourage transit use and active transportation	X	X		
130	Reinforce policies ensuring development is primarily focused on pedestrian and cycle circulation	Х			
131	Shift spending and planning priorities to promote greater walking, cycling and transit	Х	Х		
132	Continue to shift community planning and development to place a greater emphasis on optimizing land use and public-realm design to increase the viability of multi-modal transportation	Х	X		
133	Expand multi-modal network improvements by creating dedicated and integrated pedestrian and cycling routes that connect housing areas to employment areas, amenities and institutions	X	X	X	
134	Create transit opportunities for high demand destinations such as restaurants, entertainment precincts, tourist destinations and services	Х			
135	Connect cycling and bus networks and install bicycle lockers at bus stations and bicycle racks on buses	Х			
136	Continue and build on work with employers and others to spread out peak use of roads	Х	Х		

137	Integrate multi-modal transportation exchanges in neighbourhood centres, including bus stops, bicycle storage, share cars, and private vehicle and taxi parking	X	X	
138	Continue and build on promoting the use of car sharing, offsetting vehicle ownership	X		
139	Continue to build on opportunities to make walking, cycling and transit use safe, convenient and usable for all of Markham's residents	Х	Х	

Access & Mobility

	RECOMMENDATIONS	PROPOSED TIMING			
	Objective: Create roads for all users	2011-15	2015-25	2025+	
140	Increase transportation system capacity through policies focused on creating network efficiency, increasing modal split, incentives for private sector transit operators, and intelligent transportation technology	X	X		
141	Follow guidelines provided by the Ontario Road Ecology Group's "A Guide to Road Ecology in Ontario"	X			
142	Place the priority on the comfort of pedestrians, cyclists and transit users on streets, through the use of optimized traffic signalling and other measures	Х	Х		
143	Focus efforts on main streets in regeneration areas	X	Х		

Access & Mobility

	RECOMMENDATIONS	PROI	PROPOSED TIMING		
	Objective: Improve connections between communities with habitat and ecosystems	2011-15	2015-25	2025+	
144	Take a 'habitat enhancement' approach to park, right of way and road planning, maintenance and management to create connected wildlife corridors	Х	Х	Х	

145	Continue the Trees for Tomorrow tree-planting program and funding, with additional focus in areas susceptible to the effects of urban heat island	X		
146	Continue and build on eco-education resources for homeowners and businesses to raise awareness of landscape planting and management practices that promote habitat creation in front and backyards	X		
147	Continue to coordinate the use of public lands, hydro corridors and utility right-of-ways for planting and growing food in partnership while respecting their role in wildlife habitat	Х	Х	
148	Build on the urban forest by setting achievable targets for urban canopy coverage in order to provide wildlife habitat	Х	Х	

Shelter

	RECOMMENDATIONS	PROPOSED TIMING			
	Objective: Regenerate existing neighbourhoods through sensitive evolution	2011-15	2015-25	2025+	
149	Coordinate regeneration efforts focused on infrastructure modernization, public engagement, and socio-cultural aspects of neighbourhoods to respond to issues related to climate change and increasing energy costs		X	X	
150	Geographically define neighbourhoods within existing communities to inform regeneration	X	Χ		
151	Focus regeneration on pedestrian needs	X	X		
152	Create and redevelop neighbourhoods that include a maximum 15-minute walk to a "main street", recreation, viable local-serving retail, varied housing choices, including low-rise apartments, access to services/community facilities, and rapid or frequent transit	X	X		
153	Define planning units within larger, existing communities by identifying new neighbourhoods	Х	Х		

154	Continue to develop neighbourhood-appropriate urban design and architectural character guidelines that promote placemaking, and general Markham guidelines that promote built form focused on liveability and walkability to support community development and gathering	X		
155	Focus redevelopment on creating resiliency	X	Х	
156	Promote live-work development within neighbourhoods and along major roads	X	Х	
157	Leverage transit through active transportation infrastructure investments for areas within a 5 minute walk from existing or planned rapid transit stations, create compact, mixed-use/pedestrian-friendly neighbourhood centres	×	Х	
158	Promote sensitive redevelopment of existing housing to higher intensity-grade-related housing, semi-detached, town- or row-housing, and low-rise apartments where appropriate and market conditions dictate	X	X	
159	Focus on water, energy, and socio-cultural resiliency in neighbourhood regeneration through the use of smart systems, monitoring, and communication		Х	
160	Continue to develop high-quality public realm, including heritage preservation, as a means to identify the distinct neighbourhoods	Х	Х	
161	Strategically intensify underutilized areas such as brownfields, greyfields (auto-oriented retail places, strip malls, large-format retail sites) and undeveloped sites in and around existing neighbourhoods to serve as neighbourhood centres and to increase residential densities to support transit	X	X	
162	Ensure a co-creative and engagement communication model of neighbourhood planning, with public consultation, for regenerating neighbourhoods		Х	
163	Work with residents to create more complete neighbourhoods through identifying and creating new buildings, streetscapes, landscaping, and infrastructure measures that will increase vegetation and food-growing opportunities, reduce greenhouse gases, waste generation, and improved energy and water efficiency	X	X	

Shelter

	RECOMMENDATIONS	PROF	PROPOSED TIMING		
	Objective: Plan, design & construct high performance new neighbourhoods	2011-15	2015-25	2025+	
164	Continue to prioritize intense mixed-use development for new neighbourhoods	Х			
165	Ensure residential densities and other uses support pedestrian- oriented activities and are transit-supportive at all scales	Х			
166	Continue to pursue more mixed-use models of community planning and design that integrates business, industry and residential development in one neighbourhood at appropriate locations	X			
167	Integrate parks and open spaces, such as actively programmed parks and plazas that promote community gathering and physical activity for all users, with emphasis on families, youth and seniors	X			
168	Make full use of policy and regulatory tools and pursue partnerships and government funding to deliver housing tenure diversity, and non-market affordable and supportive housing options in large-scale redevelopment	×	X		
169	Plan new neighbourhoods using appropriate modeling and analytical tools, including asset mapping, that demonstrate optimized neighbourhood design that delivers minimum energy consumption and greenhouse gas generation and responds to socio-cultural needs	X	X		
170	Maintain the health and quality of soils throughout the development of new neighbourhoods and the regeneration of existing neighbourhoods	Х			
171	Work with natural topography and hydrology to preserve native vegetation, improve storm water management and maintain water quality	Х			

172	As a condition of approval, new neighbourhoods should	X	X	
	include a plan that identifies key elements of the public realm			
	and social assets (galleries, recreation centres, libraries, parks,			
	plazas, squares, etc., both public and private), and how they			
	will be made accessible to residents			

Shelter

	RECOMMENDATIONS	PROF	PROPOSED TIMING		
	Objective: Develop an Affordable Housing Strategy	2011-15	2015-25	2025+	
173	Adopt housing targets for new development according to the Markham Preferred Growth Alternative with 27% singles/ semis, 19% townhouse, and 54% apartments for new residential units to 2031. This target helps to accommodate households experiencing increased affordability challenges including singles, youth, seniors and new immigrants	X	X	X	
174	Adopt strategies to promote and retain rental accommodation in new and existing housing developments	Х	Х		
175	Work with builders and developers to construct a range of built forms including small lot singles, stacked townhouses, linked homes, apartment buildings and other innovative housing options	X	Х		
176	Work with York Region, developers, builders, and other community partners to increase the supply of subsidized and social housing; and alternative forms of affordable housing models such as rent-to-own, and home ownership cooperatives	X	X	X	
177	Develop affordable and flexible community based rental housing options as well as an income opportunity for home owners	Х			
178	Promote with local builders and developers the principles of flex housing/design features, and improved accessibility to accommodate evolving and different needs of residents	X	Х		
179	Continue to work with York Region and other partners to increase the supply of special needs housing for persons with mental illness, developmental disabilities, physical disabilities, and for frail elderly	Х	Х		

180	Continue to work with York Region to plan for a housing help centre and emergency shelter in Markham	Х	X	
181	Provide incentives such as cost offsets, density bonusing, fee waivers, fast-tracked approvals, alternative development standards to help meet affordable housing and special needs targets	Х	Х	
182	Investigate adding social/affordable housing as a charge under the Town's or Region's development charges by-laws in order to provide funds necessary to provide grants for affordable housing	X	X	
183	Partner with the Region and housing service providers to prepare an education and awareness program to highlight the economic and social advantages of affordable and special needs housing in Markham	X	X	
184	Work with Welcome Centres and other immigrant support service providers to provide housing and related information to new immigrants	Х		

Water Efficiency

	RECOMMENDATIONS	PROPOSED TIMING		
	Objective: Develop a water systems plan that integrates all water functions	2011-15	2015-25	2025+
185	Promote drinking Markham's high quality potable (drinking) water within the community	Χ		
186	Develop a networked district non-potable water system where waste water is efficiently and safely recycled, and harvested rainwater can be used for non-potable uses like irrigation, cleaning and toilet flushing	Х		
187	Continue to develop watershed-based management approaches and policies to guide and integrate overlapping land and resource development, infrastructure, forests, habitat, recreation, fisheries and aquifers	X		
188	Protect, restore, maintain and enhance natural hydrological systems and functions as much as possible	Х		

189	Work with partners such as the TRCA to continue to maintain flood control systems at a high level of emergency preparedness, where risks are managed proactively, effectively, and efficiently	×		
190	Optimize potable water supply source protection using a multi- barrier approach	Х	Х	
191	Continue to protect, enhance and maintain healthy streams, rivers, lakes and wetlands to support wildlife	X		
192	Continue to manage and rectify inflow and infiltration of rain and groundwater to the sanitary sewer system	X	X	
193	Consider the energy dependence of water infrastructure and impacts of climate change when making decisions	X	X	Х
194	Develop potable water, waste water and storm water rates that ensure long-term conservation and financial sustainability of integrated infrastructures and incent safe and efficient water recycling and reuse	×		
195	Educate residents, businesses and visitors about water as a vital resource	Х		

Ecosystem Integrity

	RECOMMENDATIONS	PROPOSED TIMING		
	Objective: Increase biodiversity	2011-15	2015-25	2025+
196	Implement public and private development landscaping standards that integrate plant species and planting strategies that contribute food, attract songbirds, insects and other urban animals, including vertical landscaping, green roofs and other innovative landscapes	X	X	
197	Adopt Fatal Light Awareness Program's Bird-Friendly Guidelines for all new and existing buildings, including an agreed-upon timeframe for existing buildings	X	X	
198	Revise standards and make use of green building rating programs (such as LEED) to advance native landscaping requirements and site-canopy coverage	X		

199	Establish an edible landscape strategy to integrate food producing plants into landscaping for public and private spaces that includes targets and timeframe	Х		
200	Continue to actively acquire lands that enhance, create or connect wildlife habitat within the urban and rural context	X	X	
201	Ensure minimal impact and displacement of wildlife when development and redevelopment occurs and provide wildlife rehabilitation services within the community	X		
202	Provide wildlife habitat through green roofs and green spaces in or on buildings	Х	Х	
203	Establish a dark sky policy	X		
204	Create a strategy using vacant land as flexible open space for recreation, gardening or wildlife habitat	X	Х	
205	Work with partners to communicate the benefits of wildlife in the community and improve education related to wildlife in the community			
206	Establish a strategy to increase biodiversity on agricultural lands while maintaining agricultural productivity	Х	Х	

Ecosystem Integrity

	RECOMMENDATIONS	PROPOSED TIMING			
	Objective: Thirty percent tree canopy and vegetation coverage Town-wide	2011-15	2015-25	2025+	
207	Continue to promote and maintain an urban-forest planting strategy and plan		Х	Х	
208	Continue to improve natural processes in urban areas by using native and resilient plant species	Х	Х		
209	Work with partners to establish a native tree-and-plant nursery to supply the Town and resident's needs		Х		

210	Develop guidelines with academic and industry experts for tree type and placement for homeowners and developers, maximizing biodiversity, energy efficiency and take into consideration issues such as climate change when making species selection	X	X	
211	Work with community partners to establish fruit and nut trees within street right-of-ways and on other public land as local food opportunities	Х		
212	Provide education and assistance programs for homeowners to care for and manage their trees, extending their lives as long as possible	Χ		
213	Ensure new native, trees are planted to replace aging trees in mature areas	Х		
214	Harvest end-of-life tree materials for recycling/reuse within Markham.	Х		

Ecosystem Integrity

	RECOMMENDATIONS	PROPOSED TIMING		
	Objective: To develop and support wildlife habitat	2011-15	2015-25	2025+
215	Implement an interconnected Natural Heritage Network, working towards connectivity between existing green spaces and ensure they are of sufficient quality and size to support wildlife	X	Х	X
216	Deliberately connect disconnected spaces to allow wildlife movement across the Town	Х	Х	
217	Protect and enhance existing wildlife habitat and provide green spaces that are biodiverse, climate-adaptable and flexible and for all creatures' enjoyment	X		
218	Define a physical urban/rural boundary that preserves green spaces and agriculture by utilizing strong land use and design tools	Х	Х	
219	Continue to work with local partners to develop a local wildlife refuge, shelter and rehabilitation centre	Х		
220	Continue to renaturalize streams and habitats that have been built over by restoring watersheds and subwatersheds of the Don and Rouge Rivers	X	X	Х

221	Work with local partners and the community to establish	X	X	
	wildlife stewardship and education programs			

	GENERAL RECOMMENDATIONS		
222	Measure and report indicators every two years to determine progress and adapt the Greenprint's implementation based on the results		
223	Continue to build and facilitate partnerships among governments, agencies, non-governmental organizations, institutions, and the business community to align common goals and objectives and to avoid duplication of services		
224	Continue to seek out funding opportunities for implementing the strategies and build funding partnerships between departments, other levels of government, businesses and the community		
225	Continue to build capacity and provide strong leadership within and beyond local government to achieve sustainability and to share learning and experiences		

	GOVERNANCE		
226	Develop a sustainability checklist for Council and staff to use to consider decisions		
227	Revise the Council report system to include a sustainability lens and evaluation tool with Sustainability Office sign off until sustainability is embedded in the organization		
228	Work with other partners to establish an initial series of working groups		
229	Establish a Capacity Building fund, funded by Gas Tax, to implement the Greenprint and inspire collaboration, partnerships and innovation		
230	Establish a reward and recognition initiative that celebrates the successes of Greenprint implementation and encourages collaboration, partnerships and innovation		

231	Incorporate systems thinking and Greenprint recommendations into corporate business plans		
232	Link Greenprint with staff performance reviews and provide ongoing training and support		
233	Adapt the Town's purchasing process by identifying social, cultural, environmental, and economic sustainability opportunities and impacts		
234	Continue to promote and develop new opportunities for volunteerism in the community		
235	Create and support a culture of sharing common resources both within the Town and with the community		

	FINANCIAL		
236	Establish a funding source to be used to implement the Greenprint, such as a revolving fund		
237	Ensure a collaborative and integrated approach for pursuing grants with different levels of government, non-governmental, business and philanthropic organizations		
238	Continue to build collaboration and partnerships to create efficiencies around purchasing, financing, and borrowing		
239	Leverage new financial tools and opportunities resulting from the renewable energy production, energy and water conservation, and carbon pricing to implement the Greenprint		
240	Ensure a sustainability lens is used as a decision making tool in the budget process		
241	Partner with service delivery agencies to reduce duplication of services		

Conclusion

The Greenprint is Markham's response to sustainability challenges and opportunities. Global forces of change and local contexts impact the community's standard of living and our quality of life. If we work together, we can take steps to create a future for Markham that is even better than it is today. Neighbourhoods can be more liveable, people can be healthier and there can be continued prosperity for all.

The Greenprint, Markham's Sustainability Plan is a living document that will influence decision making within the municipality for generations to come. It requires ongoing community involvement to ensure that the community's priorities continue to be the focus when projects are approved and budgets are set. Fiscal planning over the long term will be necessary to ensure that the Greenprint is fully implemented.

It is now time to act on the Greenprint's recommendations to help Markham move toward its vision of sustainability and resilience. Everyone has a part to play in making Markham's future a great one.

Glossary

Greenprint Glossary:

Accessibility – is the absence of barriers to residents of all abilities that allows them to participate equitably, including in customer service, information and communications, the built environment, employment, and transportation.

Active Transportation – is any form of human-powered transportation including walking, cycling, using a wheelchair, in-line skating or skateboarding.

Adaptation – long-standing coping strategies to specific hazards or climatic conditions. Adaptation involves reducing vulnerabilities and positioning to take advantage of potential opportunities resulting from climate change.

Affordable Housing – a common threshold for affordability of housing is defined as spending less than 30% of household income on housing costs. Spending a greater percentage of household income can make it difficult to pay for necessities such as food, clothing, education, and transportation.

Agri-Tourism – any agricultural-based operation or activity that brings visitors to farms that includes picking fruits and vegetables, riding horses, tasting honey or shopping in farm gift shops and farm stands.

Aquifer – underground water storage within rock or unconsolidated materials (gravel, sand or silt).

At-Risk Homelessness – a common threshold for being at risk of becoming homeless is when households spend more than 50% of household income on housing.

Biodiversity – the degree of variation of life within a given ecosystem. Biodiversity is a measure of the health of the ecosystem, with greater biodiversity implying greater health.

Biofuel – an alternative to fossil fuel. It can be in solid, liquid, or gas form and is used to produce heat, or to power machinery using burners, broilers, generators, internal combustion engines, turbines or fuel cells.

Biofuel Digestion - the process of creating fuel through the biological breakdown of organic matter, including biomass, manure, green waste, and plant material, in the absence of oxygen.

Bohemian Index – a comparison of the percentage of "bohemians" in a region to the national pattern. The index shows the concentration of writers, designers, musicians, actors and other arts-related personnel and is a comparative measure of an area's diversity and cultural amenities.

Brownfield - an abandoned or underused industrial or commercial real estate assets or land that is available for reuse and typically requires environmental remediation to remove contaminated materials or soil.

Capacity Building – an approach to building capacity so that people, partners, institutions and nongovernmental organizations can achieve their goals and measurable and sustained results.

Carbon and equivalent carbon – refers to greenhouse gas emissions, in particular carbon dioxide (CO2). The term also includes other identified greenhouse gases including: methane (CH4), nitrous oxide (N2O), hydrofluorocarbons (HFC), perfluorocarbons (PFC), and sulphur hexafluoride (SF6).

Carbon Dioxide (CO2) – is a trace gas in the atmosphere that is a prominent greenhouse gas and is essential for photosynthesis in plants. Human-made CO2, mainly from burning fossil fuels for heating, power generation and transportation, has contributed to the increasing concentrations of CO2 in the earth's atmosphere.

Carbon Neutral – refers to achieving net zero carbon emissions to the atmosphere. Carbon neutral is achieved by both reducing and offsetting carbon emissions. The Greenprint emphasizes reducing carbon emissions as the primary method of becoming a carbon neutral community through increasing energy efficiency and renewable energy production. Remaining emissions can be offset through carbon sequestering, such as tree planting.

Child Poverty – a measure by the Children's Aid Society of Toronto to assess low income trends among children (age 0 to 17 years) and their families. Three datasets from Statistics Canada data are used: after-tax Low Income Measure, after-tax Low Income Cut-Off, and the before-tax Low Income Cut-Off.

Chronic Disease – a category of disease that is long-lasting and recurrent. Chronic diseases include: high blood pressure, arthritis, respiratory diseases like emphysema and asthma, high cholesterol, osteoporosis, diabetes, and cancer. The other main category of disease is acute diseases, which are rapid onset and short lived.

Climate Action Plan – the Greenprint has been designed to serve as a Climate Action Plan, outlining actions to continue and initiate for both the Corporation of the Town of Markham and the wider Markham community. It meets the criteria of Partners for Climate Protection (PCP) program's Milestone 3.

Climate Change – a long-term change in the statistical distribution of weather patterns over a period of time. In the Greenprint, this refers specifically to a change in climate which is directly or indirectly attributed to human activity that alters the composition of the global atmosphere and which is in addition to the natural climate variability observed over comparable time periods.

Closed-Loop – a method of materials management where no waste is generated. A closed-loop system can be achieved through reuse, recycling, and composting in addition to changes in manufacturing and consumption (where products are designed to be more efficient, durable, and easily

recycled and customers find alternatives to purchasing new products for individual use such as tool-libraries and car sharing).

CMA (Census Metropolitan Area) – is an area consisting of one or more adjacent municipalities situated around a major urban core. To form a census metropolitan area, the urban core must have a population of at least 100,000.

Community – refers to the group of interacting people that live, work and play in Markham, including but not limited to residents, businesses, non-government organizations, faith and ethnic groups and all levels of government services.

Community Food Centre – a model for addressing multiple food issues including meeting the needs of low-income residents, supporting local agriculture and combating diet-related illness through building community around the idea of healthy, good food for all. Programming at community food centres may include a food bank, drop-ins, community cooking, urban agriculture, pre- and post-natal nutrition, after school programs, sustainable food systems education, bake ovens and farmers' markets.

Community Garden – a single piece of land gardened collectively by a group of people. It is managed and maintained with the active participation of the gardeners themselves rather than by a professional staff and food production is encouraged. A community garden may be divided into individual plots or tended in a communal fashion, depending on the size or garden and members involved.

Community Kitchen – a public space where people can get together regularly to cook. Community kitchens offer the opportunity to share skills, socialize and reduce costs by purchasing collectively.

Community Supported Agriculture (CSA) – also known as Community Shared Agriculture is a model of agriculture and food distribution where growers and consumers share the risks and benefits of food production. A CSA usually involves customers purchasing a share at the beginning of

the growing season with a system of weekly deliveries or pick-ups of fresh produce over the course of the growing season.

Compact and Complete Community – a method of neighbourhood planning that focuses on having residents live, work and play in one area by increasing density and providing shops, schools, health services, entertainment, leisure and cultural services and employment within walking or transit distance.

Core Need Housing – housing that is in need of major repair, does not have enough bedrooms for the size and makeup of the household, or costs 30% or more of the household's total income. Core need households are also unable to rent an alternative housing unit that meets these standards without paying 30% or more of their income.

Committees and Boards – established by Council to be responsible for and make recommendations to Council regarding certain public services. Most committees include volunteer members of the public as well as members of Council.

Culture – includes the artistic, musical, literary, culinary, political and social elements that are representative of a community.

Cyclist – a person that uses a bicycle for transportation, recreation or sport. Cycling is an extremely efficient mode of transportation and provides numerous benefits compared to cars, including exercise, lower cost, reduced impact on environment (no greenhouse gases to operate, no air or noise pollution), reduced traffic congestion, easy parking, greater manoeuvrability and access to both roads and paths.

Dark Sky – a reduction of human-produced light pollution that creates multiple benefits including energy conservation, less ecosystem disruption, and increased visibility of the night sky (cultural value).

Disease Vectors – any agent (person, animal, or microorganism) that carries and transmits an infectious disease. Well known examples of diseases that require vectors are West Nile virus, Lyme disease, and Malaria.

Diversity – the inclusion and integration of member who have identifiable differences in their backgrounds or lifestyles that appreciates differences while promoting a common goal to live and work harmoniously.

Don River – is a major river in the Greater Toronto Area that has headwaters and tributaries in Markham.

Draft for Consultation – a draft of the Greenprint, Markham's Sustainability Plan that was made publicly available for comment between June and November 2010.

Eco Business District – an area of coordinated eco-business activity, where businesses focus on improving their environmental and social sustainability while making a profit. In these areas, businesses participate in collaborative approaches to improving their triple bottom line by utilizing both virtual and physical networks.

Economic Development – the actions taken within the community to create local economic opportunities and improve quality of life. It can include developing entirely new businesses or industries, adding value to existing sectors, strengthening capacity and improving local infrastructure to help the community achieve its full economic potential.

Economy - consists of labour, capital, land resources, and the economic agents (buyers and sellers) that participate in the production, exchange, distribution and consumption of goods and services of that area. A local economy supports job creation through the retention and growth of existing businesses and through the attraction of new businesses and investment.

Ecosystem – a biological system consisting of living organisms and the non-living components that interact with them such as air, soil, water and sunlight. Through biodiversity and the benefits it provides, ecosystems are the fundamental units for supporting life on the earth.

Ecosystem Services – the foundation for the natural processes of climate, water and air quality regulation, for the provision of food and resources, for cycling nutrients and providing raw resources and for our enjoyment of the natural world.

Eco-Tourism – any ecologically-based operation or activity that brings visitors to the parks, trails, conservation areas, watersheds, or other natural areas of Markham.

Edible Landscapes – the use of plants that produce food in places more commonly used for ornamental plants. Many food producing plants still provide ornamental qualities and can create both beautiful outdoor spaces while at the same time producing healthy, local food.

Effective Impervious Area (EIA) – the developed surfaces that prevent water from filtering through the ground naturally to recharge the hydrological system, including street surfaces, paved driveways, sidewalks, rooftops, and parking lots.

Emergency Shelters – places for people to live temporarily when they are unable to live in their previous residence for reasons such as natural or human-made disasters, domestic violence or sexual abuse, or homelessness.

Energy Descent – the reduction of oil use after the peak of oil availability and is a concept promoted by the Transition Towns movement. An Energy Descent Action Plan (EDAP) is a local plan for planning and preparing for energy descent. It goes well beyond issues of energy supply, to look at across-the-board creative adaptations in the realms of health, education, economy and much more.

Environment – the Greenprint references both the natural and built environments. The natural environment is all living and non-living things that occur naturally in Markham, such as native plants and watersheds. The built environment refers to all the human constructed or human influences things in Markham, such as exotic plants and potable water systems.

Equity – when residents have equal opportunities and rights regardless of age, gender, sexual orientation, religion, ethnicity, income level, health and physical or mental ability.

Extended Producer Responsibility - a strategy designed to promote the integration of environmental costs associated with goods throughout their life cycles into the market price of the products by holding producers liable for the costs of managing their products at end of life.

Fatal Light Awareness Program (FLAP) – a non-profit conservation organization dedicated to the protection of wild birds in built environments, in particular during migration.

Financial Framework – the approaches and methods in the Greenprint to fund implementation of the plan and promote sustainability in Markham.

Flexible Housing - a practical approach to designing and building housing that allows residents to convert space to meet their changing needs and brings together the principles of adaptability, accessibility, affordability and healthy housing.

Food Bank – a non-profit, charitable organization that distributes mostly donated food to members of the community. Food banks in Canada originated with the economic recession of the 1980s and have since become permanent institutions.

Food Security – the ability of community members to access food that is safe, culturally appropriate, affordable and healthy.

Food System – includes production, processing, transportation, distribution, retail, consumption, celebration and nutrient recovery.

Fossil Fuel – hydrocarbons formed from the remains of deal animals and plants exposed to heat and pressure over hundreds of millions of years and includes natural gas, coal and refined crude oil (gasoline and diesel).

Gas Tax – a Federal Government fund that supports municipal infrastructure projects that promote cleaner water, cleaner air, or reduced greenhouse gas emissions. Predictable, long-term and entitlement-based, funding is helping Ontario municipalities plan for sustainability.

Governance - the systems and processes of management that direct an organization's behaviour and conduct. Governance covers accountability, auditing, transparency (openness), reporting and disclosure, responsibilities and representation of various stakeholders (including shareholders, board of directors, advisory boards, employees, etc.) as well as charters, by-laws, and policies documenting the rights and responsibilities of all parties. Governance often includes strategy, risk management, and compensation, benefits, and evaluation

Green Energy Act – the Government of Ontario's legislation that aims to spark growth in clean and renewable sources of energy such as wind, solar, hydro, biomass, and biogas in addition to saving and manage household energy through conservation measures and creating new jobs in the green energy sector.

Green Jobs (United Nations) – jobs that help to protect and restore ecosystems and biodiversity, reduce energy consumption, decarbonize the economy, and minimize or altogether avoid the generation of all forms of waste and pollution.

Greenbelt – legislation by the Province of Ontario to protect 1.8 million acres of working countryside in the Greater Golden Horseshoe and extending to the trip of the Bruce Peninsula.

Greenhouse Gas (GHG) – a gas in the earth's atmosphere that absorbs and emits thermal infrared radiation. In the Greenprint, the term refers specifically to the gases produced by human activity and are therefore contributing to human-made climate change, including CO2, CH4, HFCs, N2O, PFCs, and SF6.

Greenprint – the name for Markham's Sustainability Plan introduced by Mayor Frank Scarpitti in his 2006 inaugural address.

Greyfield – describes economically obsolescent, outdated, failing or underused real estate assets or land that typically does not require remediation.

Gross Domestic Product (GDP) – refers to the market value of all final goods and services produced within a country in a given period, It is a traditional indicator of a country's standard of living.

Habitat – the natural environment in which plants and animal live or the physical environment that surround (influences and is utilized by) a species population.

Health – the general condition of a person in mind, body and spirit, usually meaning to be free from illness, injury or pain.

Heat Island Effect – the phenomenon when an urban area is significantly warmer than the surrounding rural area. The main causes are the modification of the land surface by urban development which uses materials which effectively retain heat and waste heat generated by energy usage.

Heritage Preservation – an endeavor that seeks to preserve, conserve and protect buildings, objects, landscapes or other artifacts of historic significance.

Higher-Order Transit – bus or light/heavy rail that operates in its own right-of-way or in a priority situation, and therefore moves more efficiently than the regular flow of traffic and can carry large numbers of people quickly and comfortably.

Housing Tenure – refers to the financial arrangements under which someone has the right to live in a home or apartment and includes ownership, rental, special needs, rental (geared-to-icome) and emergency shelter housing.

Housing Type – refers to the variety of configurations for housing, including single-detached, semi-detached, townhouses and apartments.

Hydrological System – includes groundwater, streams, rivers, lakes, ponds and wetlands that are moving by the physical processes of evaporation, condensation, precipitation, infiltration, runoff and subsurface flow.

Identity – includes the physical features of the community, from natural and built heritage (old buildings, main streets, landscapes) to the designs of new public realm developments (parks, streets, bridges, public buildings). Identity also includes less tangible aspects of a community like reputation (accomplishments, track record) and sense of community (connections, neighbourliness, sense of belonging).

Implementation – refers to the carrying out of the Greenprint and includes plans, policies, projects, initiatives, and financial tools by both the municipal government and community that align with the Greenprint's priorities and recommendations.

Indicator – something that helps you understand where you are, which way you are going and how far you are from where you want to be. The Greenprint includes indicators for each of the 12 priorities that measure progress toward building a sustainable community.

Infrastructure – the basic physical and organizational structures needed to facilitate the functioning of a community. Examples include roads, water supply, sewers, electrical grids, and telecommunications.

Integrate – refers to the coordination of all aspects of community planning offered by the Greenprint. An example is a decision or action that contributes to multiple sustainability priorities and does not negatively impact any of the 12 sustainability priorities.

LEED – stands for Leadership in Energy & Environmental Design. It is an internationally recognized green building certification system, providing third-party verification that a building or community was designed and built using strategies intended to improve performance in metrics such as energy savings, water efficiency, CO2 emissions reduction, improved indoor environmental quality, and stewardship of resources and sensitivity to their impacts.

Live-Work Development – a method of community planning that offers both residential and employment opportunities in the same neighbourhood.

Local Food Strategy – a plan that will align with the Greenprint's Food Security priority and provide detailed direction on how Markham can improve all areas of the food system, including production, processing, distribution, consumption and food waste.

Low Carbon Economy – an economy that has a minimal output of greenhouse gas emissions. It is a proposed method to help avoid catastrophic climate change and is a step towards the more advanced zero-carbon society and renewable-energy economy.

Low Income Cut-Off (LICO) – a calculation by Statistics Canada that is intended to convey the income level at which a family may be in straitened circumstances because it has to spend a greater portion of its income on the basics (food, clothing and shelter) than does the average family of similar size. The LICOs vary by family size and by size of community.

Main Street – refers to the primary retail street in a neighbourhood that is the focal point for shops, retailers, services, entertainment and businesses.

Materials Management - refers to the conservation and efficient use of all materials used in the community—from the construction of new neighbourhoods to meeting our day-to-day needs.

Mitigation – a method of planning for climate change that focuses on reducing greenhouse gas emission that contribute to climate change.

Mobility - refers to the modes of transportation available, including walking (and wheelchairs, strollers and other mobility devices), cycling, transit (including buses, rail, and light rail), private vehicles and trucks for transporting commercial goods and services

Mode of Travel – a term that refers to the method to move from one destination to another and includes private vehicle, rail, public transit, and active transportation (walking, cycling, or rollerblading).

Mosaic Index - measures the number of foreign-born citizens in a community, is recognized as an indicator of openness and diversity.

Multiculturalism – the appreciation, acceptance or promotion of multiple cultures in the community, usually at the organizational level (such as schools, businesses, or government).

Multi-Modal – describes a journey that uses more than one method of reaching a destination, such as cycling to and from bus stops or walking to an arranged carpool.

Native Plants and Trees – describes plants and trees that have developed, occur naturally or existed for many years in an area. In North American it often refers to plants that were present before European colonization.

Natural Heritage – the legacy of natural objects and intangible attributes encompassing the countryside and natural environment, including flora and fauna, scientifically known as biodiversity, and geology and landforms (geodiversity).

Naturalness – a measure of the extent and quality of the vegetated landscape. All vegetated areas (forests, woodlots, meadows, wetlands, lakes, ponds, rivers, agricultural areas, playing fields, parks and developed urban areas) can be identified and monitored over time to ensure there is minimal loss of vegetation.

Neighbourhood – a geographic subunit of the Markham community that meets a full range of ordinary human needs. In its ideal form, the neighbourhood is a compact walkable urban pattern with a balanced range of living, working, shopping, recreational, and educational programs.

Non-Potable Water - is water that is not of drinking water quality, but which may still be used for many other purposes, depending on its quality.

Oak Ridges Moraine – a landform unique to southern Ontario. Permeable sands and gravels, deposited in random patterns by glacial melt-waters between two lobes of ice, now collect precipitation which slowly recharges the deep aquifers below the ground and is the headwaters for 64 rivers or streams.

Obesity – a medical condition in which excess body fat has accumulated to the extent that it may have an adverse effect on health, leading to reduced life expectancy and/or increased health problems

Objective – describes the overarching actions that will be taken as part of Greenprint implementation. Each of the sustainability priorities has one or more objectives, and each objective has a number of initial recommendations that describe more specific actions.

Official Plan - describes council's policies on how land in the community should be used. It deals mainly with issues such as where new housing, industry, offices and shops will be located, what services like roads, watermains, sewers, parks and schools will be needed, when, and in what order, parts of your community will grow and community improvement initiatives.

Open Spaces – areas of land without human-built structures and can include areas of protected or conserved land, greenways and corridors, and public space such as piazzas, plazas, parks and courtyards.

Peak Oil – is the point in time when the maximum rate of global petroleum extraction is reached, after which the rate of production enters terminal decline. Currently most modern transport, agricultural, and industrial

systems depend on the relative low cost and high availability of oil. The results of post-peak production decline and possible severe increases in the price are predicted to have negative implications for the global economy.

Pedestrian – to a person traveling on foot, whether walking or running, on any human powered vehicle that is not a bicycle and operating self-propelled wheelchairs by reason of physical disability.

Petroleum-Based Fuels – are refined from crude oil, a naturally occurring, flammable liquid, and include gasoline, diesel fuel, kerosene, and jet fuel.

Pillars of Sustainability - the Greenprint is founded on the three pillars of sustainability; environmental health, economic vitality and social and cultural well-being, which are integrated across all 12 sustainability priorities.

Pipe Technology – an example of alternative technologies for managing material wastes which collects waste from bins by way of an automated underground system. In Markham, the water supplied to households, commerce and industry is all of drinking water standard, even though only a very small proportion is actually consumed or used in food preparation.

Priorities – twelve areas identified through the Greenprint consultation that are important to maintain and improve upon for the long-term well-being of the Markham community.

Public Realm – any publicly owned streets, pathways, right of ways, parks, publicly accessible open spaces and any public and civic building and facilities.

Recommendation – provides greater detail and direction for implementation on how to achieve the Greenprint's objectives.

Regeneration – refers to the redevelopment of areas in decline based on renovation and investment by local governments and businesses to bring economic, social and environmental benefits.

Renewable Energy - the use of energy from a source that does not result in the depletion of the earth's resources whether this is from a central or local source.

Resilience – the capacity of the community to adapt, withstand, rebound, and transform (if necessary) in response to, or in anticipation of, disruptive events of all types and magnitudes.

Re-skilling – training to provide basic, new or improved skills, in particular that promotes greater self-, neighbourhood and community sufficiency.

Retail Food Environment Index – a ratio describing the relative abundance of different types of retail food outlets in a given area. The RFEI is constructed by dividing the total number of fast-food restaurants and convenience stores by the total number of supermarkets and produce vendors (produce stores and farmers markets) in the area. The result is the ratio of retail food outlets that offer little in the way of fruits and vegetables and other healthy foods to those in which fruits and vegetables are readily available.

Retrofit - the addition of new technology or features to older systems, such as the improving of existing buildings with energy efficiency equipment.

Revolving Fund - fund or account whose income remains available to finance continuing operations without any fiscal year limitation.

Rouge Park – a park established in 1995 that consists of 50 square kilometres of parkland in Markham and neighbouring municipalities of Toronto, Pickering and Stouffville. The park promotes ecological preservation and restoration in addition to near-urban agriculture.

Rouge River - a major river in the Greater Toronto Area that has headwaters and tributaries in east Markham. Also the watershed of the Rouge Park.

Shelter – refers to the housing options available to residents. An appropriate and adequate range of housing choices including diversity of housing type, tenure and affordability level, help to create more complete neighbourhoods that meet the needs of all residents regardless of age, income level, ability, culture and family composition

Small Plot Intensive (SPIN) farming – is a non-technical, easy-to-learn and inexpensive-to-implement vegetable farming system that makes it possible to earn significant income from land bases under an acre in size.

Smart Buildings - buildings featuring extensive use of sensors, microprocessor controls, and automated systems that are able to detect, diagnose, and control the response to varying environmental conditions or operational requirements.

Social – refers to the interaction of people with others and to their collective co-existence. It includes attitudes, orientations, or behaviours which take the interests, intentions, or needs of other people into account and can refer to the redistributive policies of the government which aim to apply resources in the public interest.

Social Media – media for social interaction, using highly accessible communication techniques. Social media tools such as Facebook, Twitter and blogs use web-based and mobile technologies to turn communication into interactive dialogue.

Social Planning – a process that helps communities identify strengths and weaknesses and determine ways to improve the quality of life in the community.

Special Needs Housing – a unit that is occupied by or is made available for occupancy by a household having one or more individuals who require accessibility modifications or provincially-funded support services in order to live independently in the community.

Sustainability – is the capacity to endure. It is the potential for long-term maintenance and improvement of well being, which has balanced environmental, economic, and social dimensions.

Sustainability Plan – a municipal government document co-created with the community with a shared long-term vision of the future that outlines out and integrates actions that improve the economic, social, cultural and environmental well-being of the community.

Systems Thinking – the process of understanding how things influence one another within a whole. In nature, systems thinking examples include ecosystems in which various elements such as air, water, movement, plants, and animals work together to survive or perish. In organizations, systems consist of people, structures, and processes that work together to make an organization achieve its goals.

Talent Index – measures the percentage of the population with a University certificate, diploma or degree (or higher).

Transit – also known as public transportation is a shared passenger transportation service which is available for use by the general public. Public transport modes include buses, light rail, and subways.

Transportation Demand Management – the application of strategies and policies to reduce travel congestion (specifically that of single-occupancy private vehicles), or to redistribute this congestion in space or in time.

Trees for Tomorrow – an ongoing Markham tree planting program that started with a commitment to plant 75,000 trees by the end of 2010 that was exceeded with 125,000 trees planted by May 30, 2010.

United Nation's Human Development Index – a composite statistic used to rank countries by measure of life expectancy, literacy, education and standards of living for countries worldwide. It is used to distinguish whether the country is a developed, a developing or an under-developed country, and also to measure the impact of economic policies on quality of life.

United Nations Intergovernmental Panel on Climate Change – a scientific intergovernmental body tasked with reviewing and assessing the most recent scientific, technical and socio-economic information produced worldwide relevant to the understanding of climate change. It provides the world with a clear scientific view on the current state of climate change and its potential environmental and socio-economic consequences, notably the risk of climate change caused by human activity.

Urban Agriculture – the practice of cultivating, processing and distributing food in, or around a village, town or city. It is integrated into the urban economic and ecological system such as the use of urban residents as labourers, use of typical urban resources (like organic waste as compost and urban wastewater for irrigation), direct links with urban consumers, direct impacts on urban ecology, being part of the urban food system, competing for land with other urban functions, being influenced by urban policies and plans, etc.

Urban Canopy – trees within the developed areas of the community. Trees and similar vegetation are known to bring multiple benefits to urban areas including reduced heat island effect, improved air quality, support for urban wildlife, and enhanced public realm.

Vision – the over aching statement that guides the Greenprint and is supported by the 12 sustainability priorities.

Water Infrastructure – the human made systems that deliver drinking water, convey sewage, drain surface water, control flooding and irrigate. It can include pipes, storage reservoirs, pumps, filtration and treatment equipment, storm water ponds, and ditches.

Watershed – an area of land where surface water from rain and melting snow or ice converges to a single point, usually the exit of a basin, where the waters join another waterbody, such as a river or lake. The watershed includes both the streams and rivers that convey the water as well as the land surfaces from which water drains into those channels.

Welcome Centres – provide immigrant services as a one-stop service under one roof. The centers are designed to guide and support immigrants through the maze of information and resources in York Region.

Wildlife Corridors – an area of habitat connecting wildlife populations separated by human activities (such as roads or development). This allows an exchange of individuals between populations, which may help prevent the negative effects of inbreeding and reduced genetic diversity (via genetic drift) that often occur within isolated populations.

Wildlife Rehabilitation – the process of removing from the wild and caring for injured, orphaned, or sick wild animals. The goal of wildlife rehabilitation is to provide the food, housing and medical care of these animals, returning them to the wild after treatment.

World Café – a public engagement method which makes use of an informal cafe setting for participants to explore an issue by discussing in small table groups.

World Health Organization Age Friendly Cities – the Age-friendly Environments Programme is an international effort by WHO to address the environmental and social factors that contribute to active and healthy ageing in societies. An Age-friendly City is an inclusive and accessible urban environment that promotes active ageing.

Zero Waste – a philosophy that encourages the redesign of resource life cycles so that all products are reused and waste is eliminated.

Appendix A: Greenprint Process and Community Engagement

Community engagement was essential throughout the development of the Greenprint and included the following major events and activities:

- Social Sustainability Workshop, June 2008
- Youth Engagement, October December 2008
- World Café, February 2009
- Sustainability Fair, October 2009
- Stakeholder Workshop, December 2009
- Stakeholder Workshops, April 2010
- Greenprint Draft for Consultation Launch, June 2010
- Sustain-a-licious, November 2010
- Community Outreach for Draft for Consultation, June 2010 April 2011
- Staff Engagement, June 2010 April 2011

These events were complemented by online engagement, through Markham's Sustainability Blog (http://markhamsustainability.wordpress.com), Facebook (www.facebook.com/markhamgreenprint), and Twitter (http://twitter.com/SOmarkham).

Documentation of the events and feedback received during the process of developing the Greenprint, Markham's Sustainability Plan is available for download at www.markham.ca/sustainability.

Appendix B: Vulnerability Ratings

- HIGH = Not addressed in current plans, standards or services and known to be a risk area.
- MEDIUM = Not addressed in current plans, standards or services but not known to be a risk area.
- LOW = Addressed in current plans, standards or services and risk is monitored.
- MINIMAL = Addressed in current plans, standards or services and risk is very low to non-existent.

Anticipated Climate Change Impacts for Markham

	DESCRIPTION OF ANTICIPATED CLIMATE CHANGE IMPACT (based on long-established trends)	VULNERABILITY				
ECOSYSTEMS						
Forests	Remaining remnants of Carolinian forests containing rare and endangered species, such as the tulip tree, black gum, sycamore, Kentucky coffee tree and papaw, are already threatened by urbanization. Temperature stress and new species will threaten existing natural patches.	HIGH				
WATER RESOURCES MANAGEMENT						
Runoff	Anticipated issues include: decreased annual runoff, but increased winter runoff; earlier and lower spring freshet (the flow resulting from melting snow and ice); lower summer and fall low flows; longer duration low flow periods; and, increased frequency of high flows due to extreme precipitation events	LOW				
Groundwater	Decreased groundwater recharge, with shallow aquifers being especially sensitive.	LOW				
Soil Moisture	Soil moisture may increase by as much as 80 percent during winter in the basin, but decrease by as much as 30 percent in the summer and fall.	LOW				
TRANSPORTATION						
Road Damage	Temperature-related damage to paved roads, snow and ice control, and road damage related to heavy rainfalls and other extreme weather events. Climate variability is expected to exacerbate rutting, thermal cracking and frost heaving of paved surfaces. Freeze-thaw cycles will accelerate road deterioration, particularly in wet areas with a fine-grained sediment subgrade.					

	DESCRIPTION OF ANTICIPATED CLIMATE CHANGE IMPACT (based on long-established trends)	VULNERABILITY				
HUMAN HEALTH						
Heat Stress	Rising temperature coupled with the heat-island effects of cities (temperature +3°C warmer than in rural areas) could lead to an increase in 'hot days' (temperatures of 30°C or above); doubling by 2050, and tripling by 2080. In the absence of adaptation measures, this could lead to a proportionate increase in heat-related deaths. Cold-related deaths could decrease by about 45% by 2050, and by 60 to 70% by 2080.	MEDIUM				
Air Pollution & Related Diseases	Higher temperatures associated with climate change will increase the potential for photochemical oxidant (smog) formation, and also increase ambient air concentrations of pollen.	MEDIUM				
Extreme Weather	Deaths or injuries could result from extreme weather and hazards such as floods, tornadoes and ice storms. Indirect impacts such as injuries from traffic accidents caused by weather and illness associated with the spread of toxic moulds and compromised indoor air quality that may follow flooding of residential and institutional buildings are also anticipated.	HIGH				
Vector-Borne Disease	Favourable conditions for the establishment and re- emergence of vector-borne diseases are anticipated such as the northward expansion of the range for Lyme disease by up to 1,000 km. While malaria is not currently a health concern, future climate will be capable of supporting the mosquito vector species.	HIGH				
Ultraviolet Radiation	Warming will lead to an increase in outdoor activities, bringing an associated risk of greater exposure to ultraviolet (UV) radiation. Related health impacts would include temporary skin damage (sunburn), eye damage (e.g. cataracts) and increased rates of skin cancer.	MEDIUM				

FLOODING (AN	DESC CLII (based TICIPATED CHANGE	VULNERABILITY		
Storm/Sanitary Sewer Type	Combined Systems	Partially Separated Systems	Fully Separated Systems	
Increased Rain Intensity, Similar Event Type And Similar Volume	Increased risk of basement flooding. Lower level of service.	Minor impact on peak flows and available capacity.	Minimal impact on peak flows and available capacity	LOW
Increased Rainfall Event Frequency And Annual Volume, Minimal Increase In Peak Intensities Or Frequency Of Large Volume Events	Increased risk of basement flooding. Lower level of service. Potential increase in combined sewer overflow (CSO) volume but reduced frequency.	Increased risk of surcharge and basement flooding. Lower level of service.	Potential impact on available capacity for growth. Increased risk of sewer surcharge and risk of flooding.	MEDIUM
Increased Frequency Of Large Volume High-Intensity Events, Similar Volume	Minimal impact on system capacity. Increase in CSO volume and frequency.	Potential increase in risk of system flooding. Potential impact on wastewater treatment costs as a result of volume and degraded quality.	Potential impact on wastewater treatment as a result of volume and degraded quality.	HIGH

